



Report of the findings of the Point Prevalence Survey of Antimicrobial Use in HSE Older Persons Residential Care Facilities

October-December 2020.

Date of Report: 7th April 2021

Author: Bernie Love, Chief Antimicrobial Pharmacist, QPS, HSE Community Healthcare. Queries to bernie.love@hse.ie

Table of Contents

			Page
1.0	Exec	cutive summary	3
2.0	Key	recommendations	7
3.0	Intro	oduction	8
4.0	Obje	ectives	9
5.0	Met	hodology	9
6.0	Find	ings	11
	6.1	Overview of facility and resident demographics	11
	6.2	Quantity of antimicrobial use	12
	6.3	Quality of antimicrobial use	13
	6.4	Types of antimicrobial use	14
	6.5	Focus on antimicrobial prophylaxis	16
	6.6	Systems & structures in place to support antimicrobial stewardship	17
7.0	Disc	ussion	19
8.0	Cond	clusion and next steps	30
9.0	Refe	rences	33
10.0	List	of abbreviations	34
11.0	App	endices	
	1.	Examples of non-adherence to community antimicrobial prescribing guidelines and commentary	35
	2.	List of infection types where absence of community antimicrobial prescribing guidelines were identified	36
	3.	Red/Green 'preferred' antibiotic list for community settings	37

Index of Tables and Figures

Index of	tables	Page
Table 1	Facility & Demographic data	11
Table 2	Quantity of antimicrobial use	12
Table 3	Quality indicators of antimicrobial use	13
Table 4	Categorisation of red/green usage, route and indication	14
Table 5	Top 10 antimicrobial agents used per active infection type	15
Table 6	Focus on prophylactic antimicrobial use	16
Table 7	Systems & Structures in place to support antimicrobial stewardship	17

Index of f	figures	Page
Figure 1	Proportion of therapeutic vs prophylactic antimicrobial use in each CHO on day of survey	12
Figure 2	Prevalence of antimicrobial use in each CHO over a 30-day period	12
Figure 3	Adherence of antimicrobial use (Choice, Dosing & Duration) versus Antimicrobial Prescribing Guidelines	13
Figure 4	Percentage of red/green agent usage for therapeutic courses	14
Figure 5	Percentage of red/green agent usage for prophylactic courses	14
Figure 6	Most common indications for antimicrobial use	14
Figure 7	Specific types of antimicrobials in use over a 30-day review	15
Figure 8	Top 10 antimicrobials used for treatment of infection over a 30-day review	15
Figure 9	Top 10 antimicrobials used for prophylactic antimicrobial therapy	16

Acknowledgements:

I would like to sincerely acknowledge the commitment of all healthcare staff who facilitated and supported this survey, including:

- CHO-based antimicrobial pharmacists as data collectors and their managers
- Nursing Staff in HSE Older Persons Residential Care Facilities who assisted with and facilitated data collection
- HSE Older Persons Residential Care Facilities Directors of Nursing and Management staff
- Dr Karen Burns, Consultant Microbiologist HPSC and previous HALT Study coordinator.
- Aileen O'Brien, Head of Infection Prevention & Control, Quality & Patient Safety, Community Healthcare.
- Dr JP Nolan, Head of Quality & Patient Safety, Community Healthcare.

Members of the AMRIC (Antimicrobial Resistance and Infection Prevention and Control) clinical programme:

- Professor Martin Cormican, AMRIC National Clinical Lead & Consultant Microbiologist
- Dr Nuala O'Connor, ICGP Lead for AMRIC & previous member of HALT 2016 Steering Group
- Dr Eimear Brannigan, Consultant in Infectious Diseases, AMRIC
- Marie Philbin, Chief Antimicrobial Pharmacist, AMRIC

1.0 EXECUTIVE SUMMARY

During October to December 2020, a Point Prevalence Survey of Antimicrobial Use was conducted in 86 HSE Older Persons Residential Care Facilities in five of nine Community Healthcare Organisations (CHOs). A total of 3082 residents were included. This sample size represented approximately 70% of all HSE Older Persons Residential Care Facilities (RCFs) in Ireland. The survey was conducted in CHOs with newly appointed senior antimicrobial pharmacists. Appointment of CHO-based antimicrobial pharmacists to support a national community antimicrobial stewardship programme in Ireland was a new service development for the HSE in 2020, with support from the Department of Health. Senior antimicrobial pharmacists (AMPs) were in position in five CHOs in 2020 with positions in the remaining four CHOs due to be filled in 2021. The study will be extended to the remaining four CHO's in 2021.

Eighty percent of the facilities surveyed had previously participated in a European-wide point prevalence survey, of 'Healthcare-Associated Infection and Antimicrobial Use in Long-Term Care Facilities' (known as the HALT study) in 2016.¹ In the HALT study, residents in Irish residential care settings were found to be twice as likely to be on antimicrobial therapy as the European average (9.8% vs 4.9%).¹,² For newly appointed CHO-based AMPs, re-assessment of prevalence and quality of antimicrobial use in long-term care facilities including supporting systems and structures was considered a priority to identify any changes in practice from 2016, inform targets for improvement and provide a baseline from which to measure improvement. This report includes broad comparisons to findings of the HALT Study 2016. Limitations to making comparison to HALT 2016 findings include differences in the quantity and types of facilities surveyed, seasonal variation and that this survey was conducted during the COVID-19 pandemic which may have influenced findings.

Data collection was conducted in person by an AMP with the survey focussed solely on antimicrobial use. However, in addition to certain data fields collected in HALT 2016, this PPS included additional information regarding antimicrobial use including a 30-day review of antimicrobials to give a richer dataset, assessment of adherence of active antimicrobial prescriptions to national community antimicrobial prescribing guidelines (www.antibioticprescribing.ie), duration of antimicrobial therapy and quality indicators of antimicrobial use (such as documentation of allergy, indication and stop date).

Summary of findings:

Quantity of antimicrobial use:

- Prevalence of total antimicrobial use was higher than the previously measured Irish or European average with 13% of residents on antimicrobials on the day of survey (Irish prevalence was 9.8% and European average prevalence was 4.9% for long term care facilities (LTCFs) in 2016).^{1,2}
- Prevalence of antimicrobial use for prophylaxis of infection was also higher than the
 previously measured European average, accounting for 48% of total antimicrobial use,
 with 6.7% of all residents being on prophylactic therapy. (European average prevalence
 29% of total antimicrobial use, with approximately 1.5% of residents on prophylaxis).²

Quality of antimicrobial prescribing:

- Documentation of allergy status was 98%, penicillin allergy was documented for 10.3% of residents. Anecdotally, the nature of allergy was not well defined for penicillin allergy.
- Adherence with choice of antimicrobial agent as per national community antimicrobial prescribing guidelines was 72% and adherence of dosing regimen as per guidelines was 70%.
- Duration of antimicrobial therapy was specified in 45% of antimicrobial prescriptions (n=194). Therapeutic prescriptions had a documented stop/review date in 79% of cases. Prophylactic prescriptions only had a documented stop/review date in 6% of cases, which was less than ideal.
- Adherence with duration of antimicrobial therapy as per national community antimicrobial prescribing guidelines was only 36% however this was significantly impacted by antimicrobial prescriptions without a specified duration.
- Indication for antimicrobial prescription was documented in 56% of cases.
- Some of the main themes identified for non-adherence with guidelines regarding choice
 of antimicrobial agent(s) included use of nitrofurantoin in renal impairment (where use
 was contraindicated), use of broad spectrum agents in the absence of clear rationale
 and the identification of antimicrobial resistance to the prescribed antimicrobial in
 recent microbiology culture and susceptibility results. (Examples of non-adherence
 provided in Appendix 1)
- Adherence to guidelines was considered non-assessable for 20% of prescriptions due to absence of guidelines or insufficient clinical information. A list of infections where absence of community antimicrobial prescribing guidelines was identified was collated and this information has been submitted to the www.antibioticprescribing.ie website working group for review. (Appendix 2)
- A number of complex cases in relation to prolonged suppressive antimicrobial therapy were identified, often associated with an underlying infected bone, joint or prosthesis, where surgical intervention was not an option to address the source of infection.
- Approximately 50% of assessable residents had normal renal function, and approximately 50% had some degree of renal impairment which reflects one of several challenges for antimicrobial stewardship, and prescribing in general, in this vulnerable population (in addition to polypharmacy, dysphagia and presence of antimicrobial resistance). Renal function is an important aspect to consider when prescribing antimicrobials to minimise antimicrobial-related harm.

Types of antimicrobials in use:

• There was high usage of 'green' (preferred) antimicrobials in comparison to 'red' (reserved) antimicrobials; a simple categorisation used in community settings to differentiate agents which are less associated with adverse effects and development of antimicrobial resistance versus those which are more associated with adverse effects and development of antimicrobial resistance.³ (Appendix 3)

- Although remaining the most common agent used for treatment of infection, the use of co-amoxiclav (a 'red' antimicrobial) had reduced from 38% of therapeutic prescriptions as seen in HALT 2016¹ to 17% of therapeutic prescriptions in this PPS.
- The use of clarithromycin (a 'red' antimicrobial) had reduced, dropping out of the top five agents used for treatment of infection in HALT 2016¹, to position eight, with use of nitrofurantoin, a 'green' agent now taking its place in the top five agents used.

Focus on prophylaxis:

- The most common indication for prophylactic antimicrobial therapy was urinary tract infection (UTI) prophylaxis, which accounted for the majority of all prophylactic prescriptions (86%), and 5.7% of all residents. This was a high prevalence in this cohort of residents, with HALT 2016 reporting a prevalence of 3.4% prophylactic prescriptions for UTI across all facility types surveyed.¹
- Co-amoxiclav was amongst the top five agents used for prophylaxis in this PPS, a new finding compared to previous studies. This is a concern due to its broad spectrum of activity and propensity for adverse effects such as development of *Clostridioides difficile* infection, *Candida spp*. infections and development of antimicrobial resistance.
- For the first time in residential care facility settings, duration of prophylaxis was assessed and this study found that 65% of prophylactic prescriptions had been prescribed for a duration in excess of six months, and 57% of prophylactic prescriptions had been prescribed for a duration in excess of twelve months which is longer than recommended.^{9,10} It is recommended that a trial of urinary tract prophylaxis should not exceed six months, and azithromycin prophylaxis for Chronic Obstructive Pulmonary Disease should not exceed one year.

Systems and Structures to support Antimicrobial Stewardship:

- Influenza vaccination was offered seasonally in 100% of facilities to all long-term care residents which is a very positive finding, and uptake amongst residents was in excess of 95%.
- Record keeping in relation to pneumococcal vaccination uptake had scope for improvement with only 42% of facilities tracking records of pneumococcal vaccination status in their residents (recommended in people over 65 years of age).¹²
- There was a reduced incidence of facilities using dipstick urinalysis routinely to support diagnosis of urinary tract infection (UTI) when compared to HALT 2016 (reduced from 69% to 37%) which is positive. However, the routine use of dipstick urinalysis to support diagnosis of UTI in asymptomatic residents remains high as this practice is not recommended. The remaining facilities used dipstick urinalysis to support UTI diagnosis when accompanied by signs and symptoms of infection.
- A significant number of facilities were recording antimicrobial use locally (71%) to monitor antimicrobial consumption which is positive, however methods and details recorded were variable and no analysis or feedback to prescribers was identified.
- Approximately one third of facilities surveyed did not have onsite electronic access to laboratory results for biochemistry (e.g. infection markers, renal assessment) and microbiology (e.g. culture and susceptibility data). This impacts timeliness of decision-

making and access to the appropriate information to guide those clinical decisions e.g. markers of infection, presence of resistant organisms and selection of appropriate antimicrobial(s). It also negatively impacted assessment of antimicrobial therapy by AMPs.

- Awareness of the national community antimicrobial prescribing guidelines amongst medical staff who prescribe antimicrobials was not assessed as part of this PPS.
 Awareness was low amongst nursing staff (9%)
- Access to AMS education was reported as being limited (4%), similar to finding from HALT 2016.
- Across all CHO regions, there was no access amongst facilities surveyed to local antimicrobial resistance trends for the population served.

The results of the survey show that improvements are necessary to ensure that antimicrobial use in HSE Older Persons facilities is optimised. This in turn, will reduce the harm associated with antimicrobial use, improve the safety of residents in terms of minimising adverse effects, *Clostridioides difficile* infection and development of antimicrobial resistance.

The key recommendations from this survey are detailed overleaf, and a quality improvement plan is being developed. The results for every facility surveyed in the PPS will be provided to each individual facility, with direct engagement from the AMP to provide feedback, support and education and to facilitate quality improvement where necessary. Each CHO will receive a CHO-level report of findings for facilities within their organisation.

2.0 KEY RECOMMENDATIONS

KEY RECOMMENDATIONS

- The extent and duration of antimicrobial prescriptions for prophylaxis of urinary tract infection should be addressed. Every resident on urinary prophylaxis in excess of six months should be reviewed with a view to deprescribing.
- The practice of routine use of dipstick urinalysis for asymptomatic residents (every resident on admission and/or every few months) to support diagnosis of a urinary tract infection should cease.
- Pneumococcal vaccination status should be determined, and appropriately
 documented, for any new or existing residents in HSE Older Persons facilities, with
 vaccination provided as necessary for residents aged greater than 65 years in line with
 National Immunisation Guidelines.
- Electronic access to relevant laboratory results should be available in all HSE Older Persons facilities, to support timely and well-informed decision-making and optimal use of antimicrobials.
- All clinical staff involved in prescribing, dispensing and administering antimicrobials in
 HSE Older Persons facilities should be aware of and refer to
 <u>www.antibioticprescribing.ie</u> which contains the national antimicrobial prescribing
 guidelines for community. New guidelines/content should be developed as
 appropriate at national level where absence of guidelines has been identified.

3.0 INTRODUCTION

A Point Prevalence Survey (PPS) of Antimicrobial Use was conducted in HSE Older Persons Residential Care Facilities (RCFs) in the period October to December 2020 in five of nine Community Healthcare Organisations (CHOs) in Ireland. In 2020, the Department of Health provided significant funding to support the implementation of Ireland's National Action Plan on Antimicrobial Resistance (iNAP) 2017-2020, which enabled the recruitment of an antimicrobial pharmacist (AMP) in each of the nine CHOs in Ireland. Senior antimicrobial pharmacists (AMPs) were in position in five CHOs in 2020 with positions in the remaining four CHOs due to be filled in 2021. This survey was conducted in those CHOs with newly appointed senior antimicrobial pharmacists. The study will be extended to the remaining four CHOs in 2021.

This report outlines the findings of the PPS conducted in 86 (100%) HSE Older Persons RCFs in the five Community Healthcare Organisations namely CHO 1, Midwest Community Healthcare (CHO 3), Cork Kerry Community Healthcare (CHO 4), South East Community Healthcare (CHO 5) and Midlands Louth Meath Community Healthcare Organisation (CHO 8). This sample size represented approximately 70% of all HSE Older Persons Residential Care Facilities (RCFs) in Ireland.

In a European-wide Point Prevalence Survey of Healthcare-Associated Infection and Antimicrobial Use in Long-Term Care Facilities (HALT) 2016, residents in Irish RCFs were found to be twice as likely to be on antimicrobial therapy as the European average (9.8% vs 4.9%).^{1,2} For CHO-based AMPs, re-assessment of prevalence and quality of antimicrobial use in long-term care facilities including supporting systems and structures was considered a priority to identify any changes in practice from 2016 and inform targets for improvement. This report includes broad comparisons to findings of the HALT Study 2016. Limitations to making comparison to HALT 2016 findings include differences in the quantity and types of facilities surveyed, seasonal variation (summer versus winter) and that this survey was conducted during the COVID-19 pandemic which may have influenced findings. In 2016, 224 Irish long term care facilities took part in the HALT study, a combination of HSE (n=136, 61%), private (n=54, 24%) and voluntary (n=34, 15%), and included a variety of settings, with the majority from older persons facilities but also included intellectual disability (n=31), mental health (n=23) and palliative care (n=7) facilities. This PPS was conducted in HSE facilities for Older Persons only, 80 of the 99 facilities assessed had participated in the HALT study 2016.¹

In contrast to previous HALT studies, where data collection was conducted by local data collectors within a facility, in this instance, data collection was conducted in person by the AMP. Data on healthcare-associated infection was not gathered and the survey focussed solely on antimicrobial use. However, in addition to antimicrobial data fields collected by HALT, this PPS collected and assessed additional information including adherence of antimicrobial prescribing to antimicrobial prescribing guidelines, rate of antimicrobial use over 30 days and duration of antimicrobial therapies. It is worth noting that non-adherence should not necessarily be interpreted as poor practice, but simply that it deviates from the specified guidelines. It is recognised that clinical judgement applies to the use of all antimicrobial agents. Adherence was assessed to provide intelligence and examine where

supports may be required or guidelines may need to be enhanced or developed. To provide an example; for treatment of an uncomplicated urinary tract infection (UTI), cefalexin is an option recommended in the national guidelines at a dose of 500mg twice daily, however, in the PPS, 13 instances were identified where a dose of 500mg three times daily was prescribed. Whilst this dose is safe and effective, it was classified as non-adherent regarding dosing regimen when assessed against guidelines as it represents an opportunity for reducing antimicrobial exposure when a twice daily dose is considered adequate.

4.0 PPS OBJECTIVES

- i. To assess the quantity of antimicrobial use in HSE RCFs for Older Persons
- ii. To assess the quality and type of antimicrobial use against relevant antimicrobial guidelines (www.antibioticprescribing.ie or local guideline)
- iii. To examine systems and structures in place to support antimicrobial stewardship in HSE Residential Care Facilities (RCFs) for Older Persons
- iv. To provide CHO-based Antimicrobial Pharmacists (AMPs), Health Service Executive (HSE), Department of Health, the managers, doctors, nurses and pharmacists caring for residents in all of the participating facilities with information for action to influence positive antimicrobial stewardship practice
- v. To provide a benchmark of antimicrobial use in HSE RCFs for Older Persons against which future antimicrobial stewardship initiatives can be measured

5.0 METHODOLOGY

The Point Prevalence Survey of Antimicrobial Use was conducted across all HSE residential care facilities for older persons in five of nine CHO's (n=86). Due to differing prescribers and arrangements within single facilities (e.g. rehabilitation service, off-site unit), a number of facilities requested separate examination and results for different services in their facility, similar to the HALT 2016, and this was facilitated (Total facilities/services n=99).

The survey was conducted by CHO-based AMPs, facilitated by Residential Care Facility Managers and Staff and was led and co-ordinated by the Chief Antimicrobial Pharmacist in Quality & Patient Safety, HSE Community Healthcare. The National Antimicrobial Resistance and Infection Control (AMRIC) team were consulted on design, findings and recommendations.

Data collection forms, survey protocol and data entry tools were designed with reference to the previous HALT study in 2016. All HSE RCFs for Older Persons were identified within the participating CHOs and the Director of Nursing (DON) in each facility was contacted by the AMP in advance of the survey to arrange a suitable day and time for data collection. The survey was conducted between October and December 2020. Generally, smaller sites were surveyed on one day; some larger sites took more than one day. Appropriate infection prevention and control precautions were taken to mitigate the risk of contracting and transmitting COVID-19.

Report of the Findings of the Point Prevalence Survey of Antimicrobial Use in HSE Older Persons Residential Care Facilities

On the day of the PPS, all eligible residents (i.e. those present at 8AM who normally resided in the facility) were surveyed for demographic details, antimicrobials currently prescribed and antimicrobials prescribed over the previous 30 days. As per HALT study methodology, antivirals and topical antimicrobial agents were excluded.¹

On the day of the site visit, where possible, available nursing staff were also provided with education by the AMP regarding access to national community antimicrobial prescribing guidelines. Feedback was also provided by the AMP on any issues with antimicrobial use that were identified during the PPS.

Data were collected on paper forms and subsequently entered electronically to Microsoft Excel for analysis, with use of a HSE shared drive to facilitate national collation and analysis. All data were checked for errors, omissions and inconsistent answers before analysis.

The output of this PPS includes this National report in addition to local PPS reports, and CHO-level reports provided by AMP's to each of the participating facilities and CHO managers (total individual reports 99, CHO reports 5).

6.0 FINDINGS

Findings of the Point Prevalence Survey are presented in this section in a series of tables and figures. Study findings are explained in more detail in the discussion section that follows.

6.1 OVERVIEW OF FACILITY AND DEMOGRAPHIC DATA:

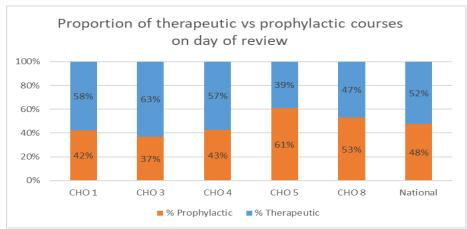
Table 1: Facility & Demographic data

Тар	le 1: Facility & D						
		CHO 1	СНО 3	CHO 4	CHO 5	CHO 8	Overall
			Facilit	y Demograph	ics		
facil	nber of lities/services reyed	22	13	28	21	15	99
Bed	capacity	812	474	1195	751	642	3874
% b	ed occupancy	74%	80%	81%	78%	85%	80%
resid	nber of dents reyed	602	378	965	589	548	3082
	Long term	79% (n=476)	85% (n=322)	89% (n=858)	80% (n=471)	99% (n=540)	86% (n=2667)
Type of beds surveyed	Rehab	6% (n=35)	13% (n=49)	4% (n=42)	10% (n=57)	0% (n=0)	6% (n=183)
ls sur	Palliative	1% (n=8)	1% (n=3)	0% (n=1)	1% (n=8)	1% (n=2)	1% (n=22)
of bec	Short-stay	8% (n=48)	1% (n=3)	5% (n=52)	6% (n=38)	1% (n=5)	5% (n=146)
Туре	Respite	1% (n=6)	1% (n=2)	1% (n=12)	3% (n=15)	0% (n=1)	1% (n=36)
	Other	6% (n=34)	0	0	0	0	1% (n=34)
			Reside	nt Demograpi	hics		
% M	lale	45%	38%	40%	44%	40%	41%
	<65	6%	3%	7%	5%	6%	6%
yrs	65-75	13%	13%	14%	17%	16%	15%
Age (yrs)	75-85	37%	37%	36%	42%	36%	37%
ď	>85	44%	46%	44%	36%	42%	42%
			Pres	ence of device	es		
Resi	dents with	9%	10%	7%	8%	7%	8%
Urin	ary Catheter	(n=54)	(n=37)	(n=69)	(n=47)	(n=41)	(n=248)
	ne (n) CVC/PICC)	2	1	2	0	0	5 <i>(0.2%)</i>

6.2 QUANTITY OF ANTIMICROBIAL (AM) USE:

Table 2: Quantity of antimicrobial use

Table 2. Quantity of antiffictional use										
	CHO 1	CHO 3	CHO 4	CHO 5	CHO 8	Overall				
	Prevalence of antimicrobial (AM) use on day of survey									
Prevalence of Residents on active AM	14% (n=87)	14% (n=52)	12% (n=112)	15% (n=90)	11% (n=61)	13% (n=402)				
% residents on therapeutic AM	7.5%	8.5%	6.3%	5.4%	4.7%	6.4%				
% residents on prophylactic AM	7.0%	5.3%	5.3%	9.8%	6.4%	6.7%				
Number of active AM prescriptions	99	54	119	95	66	433				



There were 433
active AM
prescriptions on day
of survey. 52% were
for treatment (6.4%
of all residents), 48%
were for prophylaxis
(6.7% of all
residents).

Figure 1: Proportion of therapeutic vs prophylactic antimicrobial use in each CHO on day of survey

	Prevalence of antimicrobial use over 30 days									
% Residents on AM therapy in the last 30 days	30% (n=183)	29% (n=111)	27% (n=262)	33% (n=192)	26% (n=145)	29% (n=893)				
Number of AM agents prescribed over 30 days	250	141	334	247	209	1181				
Rate of AM days per 1000 resident days	140	117	113	172	122	131				

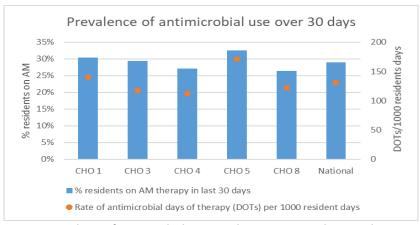


Figure 2: Prevalence of antimicrobial use in each CHO over a 30-day period

6.3 QUALITY OF ANTIMICROBIAL USE:

A series of indicators were assessed for antimicrobial prescriptions on the day of survey based on good practice for antimicrobial stewardship and medication safety.

Table 3: Quality indicators of antimicrobial use

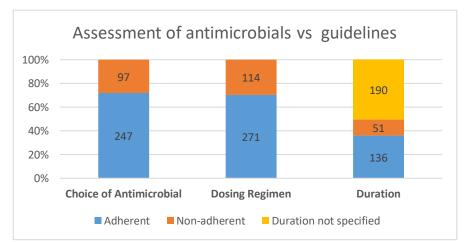
Table 5. Quality indicators of untillicrostal asc									
	CHO 1	CHO 3	CHO 4	CHO 5	CHO 8	Overall			
Allergy status documented ^{\$}	97% (n=582)	97% (n=367)	99% (n=954)	97% (n=573)	97% (n=532)	98% (n=3008)			
Documentation of indication	64%	65%	50%	55%	52%	56%			
Documentation of stop/review date	46%	44%	48%	42%	41%	45%			

Urine specime	Urine specimens sent to laboratory prior to antimicrobial prescribing for therapeutic UTI									
Specimen sent 42% 69% 60% 73% 62% 59%										
	(n=10)	(n=11)	(n=18)	(n=8)	(n=8)	(n=55)				
Unknown if	17%	25%	20%	00/	15%	17%				
specimen sent	(n=4)	(n=4)	(n=6)	0%	(n=2)	(n=16)				

Assessment of Renal Function of residents on Antimicrobials (within 6 months)									
CrCl >50ml/min	23%	38%	36%	44%	30%	34%			
CrCl 30-50ml/min	22%	33%	16%	40%	23%	26%			
CrCl 10-30ml/min	3%	12%	7%	10%	8%	8%			
CrCl <10ml/min	1%	2%	1%	0%	2%	1%			
Unknown	51%	15%	40%	6%	38%	31%			

Assessment as per prescribing guidelines (<u>www.antibioticprescribing.ie</u> or local) (non-assessable if insufficient information available or guideline not available)									
Adherence with	Adherence with 76% 69% 82% 60% 67% 72%								
choice of agent	(n=62)	(n=29)	(n=75)	(n=45)	(n=36)	(n=247)			
Adherence with	69%	78%	71%	60%	81%	70%			
dosing regimen^	(n=66)	(n=36)	(n=76)	(n=50)	(n=43)	(n=271)			
Adherence with	37%	24%	42%	34%	38%	36%			
duration	(n=33)	(n=11)	(n=42)	(n=30)	(n=20)	(n=136)			

[^] In absence of laboratory results and/or documented recent (within 6 months) measure of renal function, renal function was assumed to be normal and dosing regimen assessed accordingly.



Examples of non-adherence and commentary are detailed in Appendix 1

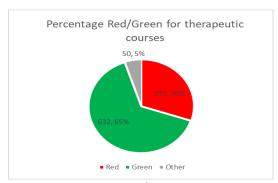
Absence of community guidelines or insufficient information resulted in 20% (n=86) prescriptions being non-assessable for adherence. See Appendix 2

Figure 3: Adherence of antimicrobial use (Choice, Dosing & Duration) versus Antimicrobial Prescribing Guidelines

6.4 TYPES OF ANTIMICROBIAL USE

Table 4: Categorisation of red/green usage, route and indication

	CHO 1	CHO 3	CHO 4	CHO 5	CHO 8	Overall			
Category of antimicrobials prescribed over 30 days									
	A "green/red" antibiotic list of is a simple tool which has been developed to assist community prescribers in choosing an antibiotic which is preferred (Green; has fewer side effects and less likely to lead to resistant infections vs Red; more								
associated with adver	•					neu, more			
% Red Agents	24%	43%	23%	23%	28%	27% (Range 0-100%)			
% Green Agents	68%	52%	71%	73%	70%	68% (Range 0-100%)			
% Other*	8%	5%	6%	4%	1%	5%			



Percentage Red/Green for prophylactic courses

9738

175,85%

Red Green Other

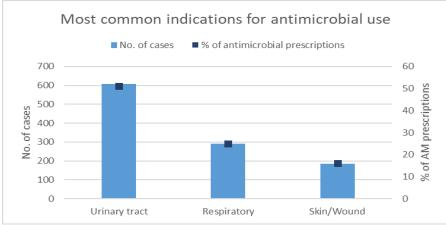
Figure 4: Percentage of red/green agent usage for therapeutic courses

Figure 5: Percentage of red/green agent usage for prophylactic courses

*Antibiotics encountered not covered by the red/green classification were classified as 'Other': co-trimoxazole (x10), metronidazole (x11), piperacillin/tazobactam (x5), gentamicin (x3), methanamine (x3) vancomycin (x2) and meropenem (x1). Fluconazole & Tuberculosis therapy were also categorised as 'Other'

	Route of Antimicrobial Therapy over 30 days										
Oral		95%	94%	97%	100%	99%	97%				
Orai		(n=238)	(n=133)	(n=323)	(n=247)	(n=207)	(n=1148)				
Parent	oral	5%	6%	3%	0%	1%	3%				
Parent	.ei ai	(n=12)	(n=8)	(n=10)	(n=0)	(n=2)	(n=32)				
	IV (n)	6	2	8	0	1	17				
	IM (n)	6	6	2	0	1	15				
	Neb (n)	0	0	1	0	0	1				

Indication for Antimicrobial Therapy over 30 days



Infection of the urinary tract (51%), respiratory tract (25%) or skin/wound (16%) accounted for the majority (92%) of antimicrobial prescriptions.

Figure 6: Most common indications for antimicrobial use

TYPES OF ANTIMICROBIALS cont'd

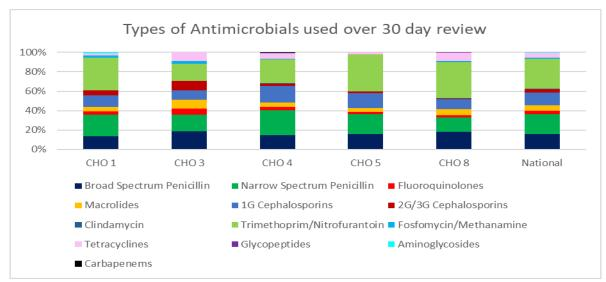
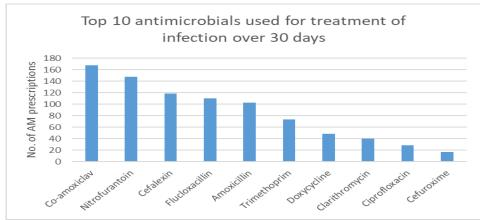


Figure 7: Specific types of antimicrobials in use over a 30-day review

Top 10 Antimicrobial Agents used for Treatment of infections



Median
course
duration was
7 days across
all CHOs and
was the most
common
course length
for UTI, RTI &
Skin/Wound

Figure 8: Top 10 antimicrobials used for treatment of infection over a 30-day review

Top ten antimicrobial agents used per active infection type over 30 days

Table 5: Top ten antimicrobial agents used per active infection type

rable of top terraliting obtain age	ints used per active infection type	
Urinary tract infection (n=431)*	Respiratory tract infection (n=278)	Skin/Wound Infection (n=180)
1. Nitrofurantoin (n=148)	1. Co-amoxiclav (n=92)	1. Flucloxacillin (n=103)
2. Cefalexin (n=107)	2. Amoxicillin (n=70)	2. Co-amoxiclav (n=17)
3. Trimethoprim (n=73)	3. Clarithromycin (n=31)	3. Doxycycline (n=17)
4. Co-amoxiclav (n=41)	4. Doxycycline (n=29)	4. Phenoxymethylpenicillin (n=11)
5. Ciprofloxacin (n=20)	5. Cefalexin (n=8)	5. Clarithromycin (n=5)
6. Amoxicillin (n=18)	6. Cefuroxime (n=7)	6. Amoxicillin (n=4)
7. Fosfomycin (n=9)	7. Levofloxacin (n=7)	7. Metronidazole (n=3)
8. Cefuroxime (n=4)	8. Ceftriaxone (n=6)	8. Clindamycin (n=3)
9. Co-trimoxazole (n=4)	9. Lymecycline (n=6)	9. Fluconazole (n=3)
10. Ceftriaxone (n=2) /	10. Azithromycin (n=5)	10. Ciprofloxacin (n=2)/
Piperacillin-tazobactam (n=2)		Co-trimoxazole (n=2)

^{*}As a representative sample, 22% (n=21) of 94 active prescriptions for treatment of Urinary Tract Infections were urinary catheter-associated infections.

6.5 FOCUS ON PROPHYLAXIS

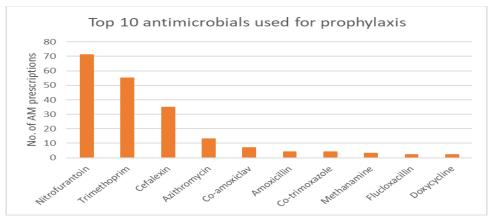


Figure 9: Top 10 antimicrobials used for prophylactic antimicrobial therapy

Table 6: Focus on prophylactic antimicrobial use

	CHO 1	CHO 3	CHO 4	CHO 5	CHO 8	Overall
				n of all prophyl		
Urinary tract	90%	75%	80%	90%	89%	86%
-	(n=38)	(n=15)	(n=41)	(n=52)	(n=31)	(n=177)
% all residents on urinary prophylaxis	6.3%	4.0%	4.2%	8.8%	5.7%	5.7%
Respiratory Tract	2%	10%	12%	7%	3%	7%
Respiratory fract	(n=1)	(n=2)	(n=6)	(n=4)	(n=1)	(n=14)
Skin/Wound	2%	5%	6%	2%	3%	3%
Skilly Woulla	(n=1)	(n=1)	(n=3)	(n=1)	(n=1)	(n=14)
Other	5%	10%	2%	2%	6%	4%
Other	(n=2)	(n=2)	(n=1)	(n=1)	(n=2)	(n=8)
		Duratio	n of prophylaxi	S		
Less than 6 months	12%	5%	31%	29%	34%	25%
Less than 6 months	(n=5)	(n=1)	(n=16)	(n=17)	(n=12)	(n=51)
6-12 months	0	0 8% (n=4)	8%	16%	9%	8%
6-12 Months	U		(n=9)	(n=3)	(n=16)	
NA	74%	80%	51%	48%	46%	57%
More than 1 year	(n=31)	(n=16)	(n=26)	(n=28)	(n=16)	(n=117)
Unknown	14%	15%	10%	7%	11%	11%
Unknown	(n=6)	(n=3)	(n=5)	(n=4)	(n=4)	(n=22)
	Whe	re was prophyl	actic prescripti	on initiated?		
Residential facility	48%	55%	57%	47%	69%	54%
Residential facility	(n=20)	(n=11)	(n=29)	(n=27)	(n=24)	(n=111)
Hospital	12%	20%	0%	7%	9%	8%
позрікаі	(n=5)	(n=4)	U%	(n=4)	(n=3)	(n=16)
Other	24%	10%	18%	16%	0%	15%
Other	(n=10)	(n=2)	(n=9)	(n=9)	U%	(n=30)
Unknown	17%	15%	25%	31%	23%	24%
Unknown	(n=7)	(n=3)	(n=13)	(n=18)	(n=18)	(n=49)
	Residents	prescribed Ur	inary Tract Infe	ction prophyla:	cis	
% with urinary	21%	40%	14%	13%	19%	18%
catheter	(n=8)	(n=6)	(n=5*)	(n=7)	(n=6)	(n=32)
O/ BALL	34%	27%	17%	21%	32%	25%
% Male	(n=13)	(n=4)	(n=7)	(n=11)	(n=10)	(n=45)

 $^{{}^* \}textit{Data on presence of urinary catheter not available for five residents on urinary tract infection \textit{prophylaxis}}$

6.6 SYSTEMS & STRUCTURES IN PLACE TO SUPPORT ANTIMICROBIAL STEWARDSHIP

Table 7: Systems & Structures in place to support antimicrobial stewardship

CHO 1	CHO 3	CHO 4	CHO 5	CHO 8	Overall

GOVERNANCE

Is there a governance committee where antimicrobial stewardship (AMS) is discussed?								
	(AMS,	HCAI/AMR, IP	CC or Drugs &	Therapeutics)				
% facilities with committee where AMS discussed 27% 100% 7% 24% 100% 41%								
	Is there a nai	med person o	nsite with res	ponsibility for	AMS?			
% facilities with named person for AMS	named person for 23% 0% 4% 0% 20% 9%							

LABORATORY/DIAGNOSTICS

EADONATORY DIAGROSTICS								
Is there access electronically to lab reports on site?								
Electronic access to laboratory results on site	55%	92%	46%	90%	60%	66%		
ls dij	Is dipstick urinalysis performed for detection of UTIs triggering C&S?							
Routinely								

Is d	Is dipstick urinalysis performed for detection of UTIs triggering C&S?						
Routinely Every resident on admission and/or every resident periodically (e.g. three monthly)	59% (n=13)	0%	50% (n=14)	5% (n=1)	60% (n=9)	37% (n=37)	

ANTIMICROBIAL GUIDELINES

Wh	Which antimicrobial guidelines are accessed by nursing staff onsite?						
www.antibioticpresc ribing.ie	14%	0%	11%	5%	11%	9%	
Acute hospital guidelines	9%	31%	11%	24%	6%	15%	
Local guidelines	9%	69%	0%	0%	6%	12%	

EDUCATION ON ANTIMICROBIAL USE AND STEWARDSHIP (AMS)

Is there any training on antimicrobial use for staff?							
% facilities with access to education on AMS	14%	0%	4%	0%	0%	4%	

MEDICAL CARE

	Who provides medical care?								
Directly employed MO	68%	46%	93%	48%	73%	69%			
Personal GP/practice	18%	23%	0%	24%	27%	16%			
Both MOs and GPs	5%	0%	0%	29%	0%	7%			
Acute Consultant & Team	9%	31%	7%	0%	0%	8%			
	Nurse prescribers who can prescribe antimicrobials								
Facilities with nurse prescribers for AM	5%	8%	18%	43%	20%	19%			

SYSTEMS AND STRUCTURES TO SUPPORT ANTIMICROBIAL STEWARDSHIP cont'd

	CHO 1	СНО 3	CHO 4	CHO 5	CHO 8	Overall
		ANTIMIC	ROBIAL SUPP	LY		
	Wh	ere are antim	icrobials supp	lied from?		
Single Community Pharmacy	50%	38%	68%	43%	33%	49% (n=49)
Several Community Pharmacies	18%	0%	7%	0%	7%	7% (n=7)
Onsite pharmacy (from wholesale)	0%	62%	7%	0%	20%	13% (n=13)
Onsite pharmacy (from hospital)	0%	0%	7%	0%	0%	2% (n=2)
Hospital direct to unit/resident stock	32%	0%	11%	57%	40%	28% (n=28)
	Is there an e	emergency sto	ck of antimic	robials held o	nsite?	
Emergency stock of AM held onsite#	86%	69%	89%	95%	93%	88%
	Is there	a restricted a	ntimicrobial p	oolicy in place	?	
Restricted AM policy in place	5%	8%	7%	0%	0%	4%

ANTIMICROBIAL CONSUMPTION AND SURVEILLANCE

	AITIIVIIC					
	Collection	on of local ant	imicrobial cor	nsumption dat	ta	
% facilities who collect local AM consumption	86%	100%	57%	52%	73%	71%
F	eedback to pr	escribers on a	ntimicrobial o	onsumption i	n facility	
% facilities providing AM consumption feedback	9%	0%	0%	0%	0%	2%
	Local a	ntimicrobial r	esistance patt	erns available	9	
% facilities with AM resistance surveillance	0%	0%	0%	0%	0%	0%

VACCINATION

	Influenza vaccination						
% facilities who offer seasonal influenza vaccine to all LTC residents	100%	100%	100%	100%	100%	100%	
		Pneumoc	occal vaccinat	ion			
% facilities reporting record-keeping for pneumococcal vaccination for LTC	33%	22%	63%	0%	60%	42%	

7.0 DISCUSSION:

Facility and demographic data:

A PPS of antimicrobial use was conducted in 100% (n=99) of HSE Older Persons residential care facilities in CHOs 1,3,4,5 and 8 between October and December 2020, with data collected by CHO-based antimicrobial pharmacists. Eighty percent (n=80) of facilities had previously participated in the HALT 2016 study. Twenty percent (n=19) of facilities participated for the first time in an antimicrobial PPS, including CHO 5 with 9 of 21 (43%) facilities participating for the first time, and CHO 8 with 4 of 15 (27%) facilities participating for the first time.

With a bed occupancy rate of 80% (91% in HSE facilities HALT 2016)¹, a total of 3082 residents were eligible for inclusion and assessed on the day of survey. The majority of bed types were long-term care, accounting for 86% (n=2667) of residents surveyed. Rehabilitation beds accounted for 6% (n=183), with short-stay/transition beds accounting for 5% (n=146).

Female residents predominated (59%), similar to HALT 2016 with 41% of residents included being male (42% in HSE facilities in HALT 2016)¹. Ninety four percent of residents were over 65 years of age, with 42% of residents over 85 years of age (38% in HSE facilities in HALT 2016)¹.

It was identified that 8% (n=248) of residents had a urinary catheter in-situ (7% in HSE facilities in HALT 2016)¹, with 0.2% (n=5) of residents having an intravenous access device in-situ on the day of survey (0% in HSE facilities in HALT 2016)¹.

Quantity of antimicrobial use

Overall prevalence of residents on antimicrobials, on the day of survey was 13% (ranging from 11% in CHO 8 to 15% in CHO 5). This compares to a crude prevalence of 9.8% in Irish facilities in the HALT study 2016¹ (consistent with previous HALT studies also, 2010, 2011, 2013 at ~10%) and is therefore higher, however seasonal variation and the COVID pandemic may have influenced this prevalence. The European average prevalence for residents in long term care residential facilities (LTCFs) on antimicrobials in the 2016 HALT study was 4.9%,² therefore there is every indication that the rate of antimicrobial use in LTCFs in Ireland remains twice as high as the European average if not more. In a UK HALT-style PPS of LTCF conducted in November/ December 2017, the mean percentage of residents in LTCFs on antimicrobials on the day of survey was as follows: 6.3% England, 7.6% Northern Ireland, 8.6% Wales and 9.6% Scotland.⁴ The Australian Aged Care National Antimicrobial Prescribing Survey (2019: conducted July-August) reported a prevalence of 8.2% although that study also included use of topical agents which accounted for one third of antimicrobial use.⁵

This survey found, on a 30-day review of all residents, approximately one third (29%) of residents were identified as having had antimicrobial therapy within the previous month. The days of therapy (DOTs) per 1000 resident days was also calculated; a standardised measure of assessing prevalence of antimicrobial use which can be used as a benchmark. Comparator data internationally is not currently available for this figure, but data from this study provides a benchmark for HSE Older Persons facilities and provides useful information to community

AMPs, and is a measure to track future activities. This calculated measure was 131 DOTs per 1000 resident days overall, and ranged from 113 to 172 DOTs per 1000 resident days across CHOs.

A large proportion of antimicrobial use was for prophylaxis of infection (48%) versus treatment of infection (52%); similar to previous Irish studies. In HALT 2016, 59% of antimicrobials were prescribed for treatment, 41% for prophylaxis in Irish LTCFs, with the European prevalence reporting treatment responsible for 69.5% and prophylaxis for 29.4%.^{1,2} Overall 6.7% of all residents were on prophylactic antimicrobials (ranging from 5.3% in CHO 3 and 4, to 9.8% in CHO 5). Prevalence of prophylactic therapy in HALT 2016 was 4.1% so a marked increase in prophylactic prescribing has been observed.¹ 6.4% of residents were on treatment courses (ranging from 5.4% in CHO 5 to 8.5% in CHO 3) in this study compared to 6.1% in HALT 2016¹ therefore the figure is slightly increased.

Quality of antimicrobial use

A series of quality indicators were assessed for antimicrobial prescriptions on the day of survey based on good practice for antimicrobial stewardship and medication safety.

Documentation of allergy status:

Documentation of allergy status (on the medication chart) for all residents assessed was good, with completion in 98% of residents, similar in each CHO. Overall incidence of penicillin allergy was 10.3%. Although not measured, anecdotally, nature of allergy was not well documented which would influence whether or not a resident with a penicillin allergy would be tolerant of an agent with cross-reactivity such as a cephalosporin. Documentation of allergy status is recommended for all prescriptions.

Documentation of Indication:

Indication for the antimicrobial was documented in the medical notes and/or medication chart for 56% of antimicrobial prescriptions (71% for therapeutic prescriptions, 40% for prophylactic prescriptions). The reason for prescribing an antimicrobial should be clearly documented in all cases, and shared with relevant people involved in the person's care to allow better management during follow-up care and/or transfer of care to another healthcare or community setting. Similar to the acute setting, there is potential to standardise medication charts in residential settings to incorporate indication as a field on antimicrobial prescriptions. This information would then be easily accessible to all staff involved in prescribing, dispensing and administering antimicrobial agents.

Microbiological specimens for urinary tract infection:

As per national guidelines for diagnosis and management of urinary tract infections in long term care residents over 65 years, sending a urine specimen to a laboratory for culture and susceptibility is recommended for symptomatic urinary tract infection. Urinary tract infections are the most prevalent type of infection in residential care facilities and antimicrobial resistance is frequently encountered. Urine culture and susceptibility results should be used to guide initial treatment or direct treatment options, should the resident fail

to respond to empiric choice. For treatment courses of antimicrobials for urinary tract infection (n=94) on the day of the survey, it was identified that a urine specimen had been sent to a laboratory for culture and susceptibility in 59% of cases. Due to limitations on electronic laboratory result access, in a proportion of cases, it was unknown whether urine specimens had been sent or not (17%, n=17).

Renal function:

Several commonly prescribed antimicrobials require dose adjustment in moderate to severe renal impairment to avoid over-exposure and increased risk of adverse effects. Furthermore, nitrofurantoin, a common antimicrobial used for treatment and prophylaxis of urinary tract infection is contraindicated for even short courses if creatinine clearance (CrCl) is less than 30 millilitres/minute (mL/min), and for longer courses (greater than seven days) if CrCl is less than 45 mL/min.⁹ The antibacterial efficacy of nitrofurantoin depends on the renal secretion into the urinary tract (site of action). In residents with renal impairment, renal secretion of nitrofurantoin is reduced. This may reduce the antibacterial efficacy, which may result in treatment failures and also increases the risk of adverse effects (with systemic accumulation). Renal impairment is common in the elderly population and therefore information about renal function was included in the data collected for residents on active antimicrobial therapy on the day of survey. This informed assessment of appropriateness of antimicrobial agent(s) and dosage regimens. It was found that approximately one third of all residents on active antimicrobial therapy had laboratory test results indicative of normal renal function (>50mL/min), one third had either mild, moderate or severe impairment (26%, 8% and 1% respectively), and for one third of residents, information about renal function was not available due to lack of access to electronic laboratory results and/or absence of recent renal function test results (within six months). The prevalence of renal impairment in this population highlights one of several challenges regarding prescribing in this vulnerable population, along with polypharmacy, drug interactions and dysphagia. Renal function is an important aspect to assess and consider when prescribing antimicrobials to minimise antimicrobial-related harm.

Adherence with guidelines:

Adherence with national community antimicrobial prescribing guidelines, www.antibioticprescribing.ie (or local guidelines where available), was assessed to identify opportunities to improve antimicrobial use, identify any gaps in guidelines and/or to identify where additional supports and education are required. As discussed in the introduction, non-adherence should not necessarily be interpreted as poor practice, but rather that it is in not in line with the stated guideline and may represent an opportunity to optimise antimicrobial use. It is recognised that clinical judgement applies to the use of all antimicrobial agents. This is the first time adherence with community antimicrobial prescribing guidelines has been assessed on this scale in the Irish residential care facility setting.

It was observed that for the 433 active antimicrobial prescriptions on the day of survey, adherence to guidelines of 20% (n=86) of these could not be assessed by the AMP due to

insufficient clinical information or absence of guidelines. A list of infections where absence of community guidelines was identified are detailed in Appendix 2. It is worth noting that some complex cases were identified where there were prolonged antimicrobial courses for suppression of infection, often in association with a bone or joint infection unsuitable for surgical intervention to address the source of infection. These were classified as 'non-assessable'. Prolonged suppressive antimicrobial therapy may not always be the best course of action for these cases however regular review (every six months) with multidisciplinary input, including an infection specialist, from acute and community settings is recommended to ensure optimal management.

The choice of antimicrobial agent was identified as adherent with guidelines (first-line agent, alternative option or directed appropriately as per relevant culture result) in 72% of assessable prescriptions. The dosing regimen was considered adherent in 70% of assessable prescriptions. Examples of non-adherence are further detailed with commentary in Appendix 1, but the main themes of non-adherence in terms of choice of agent, which represent opportunities for improvement, were as follows:

- Nitrofurantoin for prophylaxis or treatment of urinary tract infection where its use is contraindicated due to presence and extent of renal impairment: CrCl <45mL/min for prophylaxis (n=21), CrCl <30mL/min for treatment (n=2).
- Use of broad spectrum agents (such as fluoroquinolone, 2nd or 3rd generation cephalosporin, co-amoxiclav or co-trimoxazole) first line in preference to narrower spectrum options in guidelines for treatment and prophylaxis of infection (in absence of clear rationale such as allergy, culture to direct, or failure of first-line agents) (n=32)
- Use of antimicrobial agent for treatment or prophylaxis of urinary tract infection where resistance to the same agent has been identified in recent cultures (within 12 weeks) (n=12)

Duration of therapy was considered adherent in only 36% of instances. This was significantly impacted by antimicrobial prescriptions which did not have a duration specified. All antimicrobial prescriptions should have a review date or stop date documented at time of initiation. This survey found that only 45% of total antimicrobial prescriptions had a documented stop/review date on the medication chart or medical notes (79% for therapeutic prescriptions, 6% for prophylactic prescriptions). The most commonly encountered course length for treatment of infection was seven days, across all common indications, and this was the median course length in every CHO. Of note, the recommended duration of treatment courses for respiratory tract infection (now five days) and uncomplicated urinary tract infection in females (now three days) changed in the national community antimicrobial prescribing guidelines in November 2020 (mid-PPS) upon review and update. For the purposes of consistency of data capture and analysis, either duration (pre- and post- update) was assessed as adherent with guidelines.

Types of antimicrobial use

Red/Green antibiotic use:

A "green/red" list of antibiotics (see Appendix 3) is a simple tool which has been developed by the National AMRIC Team and the HSE Medicines Management Programme to assist community prescribers in choosing an antibiotic, when indicated, which is preferred over one which should be reserved.³ Green agents are either associated with fewer adverse effects or are less likely to lead to widespread development of resistance due to their narrow spectrum of activity. Red agents are either more associated with adverse effects or widespread development of resistance due to their broad spectrum of activity. Antimicrobial agents used over a 30-day period in facilities were assessed for their red/green classification. It was not expected, nor would it be appropriate, to find 100% green agents as there are infection types or clinical scenarios where a red agent would be the recommended treatment option. In 2019, the average red/green breakdown nationally in primary care for people on the General Medical Services (GMS) Scheme was 56% green and 44% red with variation around the country. In comparison, this survey found a higher prevalence of green agents used in HSE Older Persons facilities which is a positive finding. For treatment of infection, 65% of agents used were green, with 30% of agents used being red. For prophylactic antimicrobials, 85% of agents used were green, 11% of agents were red. There was variation noted from one CHO to the next; for treatment of infection, proportion of red agents varied from 25% to 48% in CHOs; for prophylaxis of infection, proportion of red agents varied from 5% to 15%. There were only a small proportion of antimicrobial agents encountered which were not covered by the red/green classification, namely metronidazole, co-trimoxazole, and a small number of parenteral agents including piperacillin-tazobactam and meropenem.

Route of antimicrobial therapy:

The predominant route of antimicrobial therapy was oral across all CHOs, with parenteral use accounting for only 3% of antimicrobial prescriptions over a 30-day period. Of total parenteral use (n=32), 53% was intravenous and 47% of use was intramuscular. A total of 16 facilities (16%) had use of parenteral agents over 30 days (range 0% in CHO 5, to 38% in CHO 3). Where parenteral use is utilised in residential care settings, it is recommended that this practice has supporting structures in place in terms of ensuring safe parenteral administration, safe injection practice and care of devices, parenteral-to-oral switch criteria and therapeutic drug monitoring (as applicable to aminoglycoside and glycopeptide administration). The availability of these supporting structures was not assessed as part of this survey. To minimise discomfort caused to residents by the use of the intramuscular route, it should only be used when other administration routes are not feasible. Its use should be reviewed daily with a view to changing to an alternative route. Anecdotally, use of liquid formulations instead of tablets were utilised where suitable and available for residents who experienced dysphagia.

Indication for antimicrobial use:

The most common infection types for which antimicrobials were prescribed included urinary tract (51%), respiratory tract (25%) and skin and wound (16%). This is a similar finding to HALT 2016, where infections of these types predominated and this was similar across Europe. 1,2

Specific types of antimicrobials in use:

Overall, the breakdown of specific antimicrobial types was for the most part similar across the five CHOs with some variation which was to be expected. The most common prescriptions encountered over the 30-day period were narrow spectrum penicillins or first generation cephalosporins accounting for 34% of prescriptions, followed by trimethoprim or nitrofurantoin, accounting for 31% of antimicrobial prescriptions. Broad spectrum penicillins accounted for 16% of prescriptions and use of tetracyclines and macrolides each accounted for 5% of prescriptions. Use of fluoroquinolones was responsible for 3% of prescriptions, and use of broader cephalosporins (second or third generation) was responsible for 2% of prescriptions encountered. Clindamycin (n=4), meropenem (n=1), gentamicin (n=3) and vancomycin (n=2) collectively accounted for 1% of prescriptions.

The data above provides useful baseline information for AMPs to target and measure effect of future AMS activities. Although the data includes a high number of prophylactic prescriptions in addition to treatment prescriptions, it is encouraging to see relatively low usage of agents that are associated with a high risk of *Clostridioides difficile* infection (fluoroquinolones, clindamycin and broader cephalosporins). There were a small number of prescriptions for vancomycin and gentamicin identified. Whilst these antimicrobials are useful due to their narrow spectrum, both of these agents require regular blood tests for therapeutic drug monitoring (due to their narrow therapeutic index) and dose adjustment where indicated, to ensure their safe use and minimise associated nephrotoxicity and ototoxicity.

For treatment of infection, the top five antimicrobial agents, in order of frequency, were coamoxiclav, nitrofurantoin, cefalexin, flucloxacillin and amoxicillin. In HALT 2016, a similar trend was identified with co-amoxiclav the most frequently prescribed agent for treatment of infection, followed by flucloxacillin, amoxicillin, clarithromycin and trimethoprim.¹

In HALT 2016, co-amoxiclav (a 'red' agent) accounted for 38% of all therapeutic prescriptions, whereas in this survey, this reduced to 17% of therapeutic prescriptions which is a positive finding.¹ Given clarithromycin is a 'red' agent due to adverse effects and significant drug interactions (particularly in the context of polypharmacy often encountered in elderly residents), it is a positive finding that this has dropped out of the top five agents to eighth position. It remains the third most popular agent used for treatment of respiratory tract infections, with doxycycline the fourth. Doxycycline, as a green agent, would be a preferred option where possible and although unlicensed, a dispersible tablet is available and reimbursable for people with dysphagia.

Focus on prophylaxis

The use of antimicrobials to prevent infection (prophylaxis) is not uncommon in long term care facilities across Europe.² However, it is acknowledged that the evidence for this practice is limited.

For prophylaxis of infection in this survey, which was a significant proportion of antimicrobial prescriptions (48%), the top five agents used were nitrofurantoin, trimethoprim, cefalexin, azithromycin and co-amoxiclav. In HALT 2016, a similar pattern was identified, with doxycycline in the top five instead of co-amoxiclav. The appearance of co-amoxiclav in the top five agents used for prophylaxis is a concern due to its broad spectrum of activity, its safety in terms of development of *Clostridioides difficile* infection and *Candida spp*. infections, and the implications on development of antimicrobial resistance in a wide range of pathogens.

The most common reason for prophylaxis was for urinary tract infection (86% of all prophylactic prescriptions). Although the most common reason for prophylaxis in HALT 2016 was also urinary tract infection (68% of all prophylactic prescriptions¹), the prevalence of this was found to be significantly increased in this survey. In HALT 2016, 3.4% of all residents were prescribed urinary tract infection prophylaxis whereas this survey found that 5.7% of all residents were on urinary prophylaxis which is a concerning trend.¹ It was noted that approximately half of all prophylactic prescriptions had been initiated within the facility (54%), with the remaining proportion initiated external to the facility (8% in the acute setting).

Antimicrobial prophylaxis for urinary tract infections (UTIs) may be considered in people for whom the number of UTIs are of such frequency or severity that they chronically impinge on function and well-being, but the decision to prescribe should not be taken lightly and non-antimicrobial measures, and other potential causes of symptoms should be fully investigated. Recurrent UTI in adults is defined as two or more symptomatic UTIs in the previous six months or three or more symptomatic UTIs in the previous twelve months. Urinary growth of bacteria in an asymptomatic individual (asymptomatic bacteriuria) is common, particularly in older people. Recurrent growth of bacteria in urine in an asymptomatic resident is not classified as a recurrent UTI and does not warrant treatment or prophylaxis.

Upon initiation of any antimicrobial prophylaxis, the resident must be fully informed of potential risks associated with antimicrobial exposure, including increased susceptibility to *Clostridioides difficile* infection, *Candida spp.* infections and other adverse effects (dependent on the antimicrobial selected). The increased likelihood of infection with antimicrobial resistant organisms which may have limited treatment options is also important and should be fully discussed, and that the agent used for prophylaxis may be lost as a future potential therapeutic agent. It is recommended that a trial of urinary tract prophylaxis should not exceed six months, and azithromycin prophylaxis for Chronic Obstructive Pulmonary Disease should not exceed one year.^{9,10}

This survey examined the duration of all prophylactic prescriptions, which was not examined in HALT 2016, and it found that 57% of prophylactic prescriptions had been prescribed and administered for over one year (n=117), which was the point at which further review to determine date of initiation was considered irrelevant. Despite this, anecdotal reports of prophylaxis for a duration of three years, four years and seven years were reported. Of particular concern was that in 37 instances (18%), the antimicrobial agent prescribed in excess of one year duration was nitrofurantoin. Chronic pulmonary reactions and chronic active hepatitis, occasionally leading to hepatic necrosis, can occur in people treated with nitrofurantoin. These adverse effects are generally associated with long-term therapy (usually after six months), and are more common in the elderly, and in those with renal impairment. Any urinary prophylactic prescription in excess of six months should be reviewed with a view to stopping. Further advice on deprescribing UTI prophylaxis is available online at: https://www.hse.ie/eng/services/list/2/gp/antibiotic-prescribing/conditions-and-treatments/urinary/deprescribing-uti-prophylaxis/

Antimicrobial prophylaxis is generally not recommended and rarely required for the prevention of symptomatic UTI in people who are catheterised. It is therefore of concern that 18% (n=32) of residents prescribed UTI prophylaxis were catheterised (similar to 17% in HALT 2016). These were classified as 'non-assessable' due to insufficient clinical information, however it is likely that a proportion of them would be non-adherent.

Due to a longer urethra in males compared to females, urinary tract infections are relatively uncommon in men, however incidence can increase in older people. The reason for this is generally associated with incomplete bladder emptying (such as prostatic enlargement), abnormalities of the urinary tract (including surgery) and/or immunocompromise. Men with recurrent UTI should be referred to an urologist for further investigation as it is likely to be secondary to associated conditions. Of note, this survey found that 25% (n=45) of residents on urinary prophylaxis were male, 22 of these were catheterised, 28 of the 45 had been initiated within the facility.

Systems and Structures to support antimicrobial stewardship

Governance:

Overall, 41% of facilities surveyed reported having a governance committee within their CHO where Antimicrobial Stewardship was discussed. Types of committees included an overarching IPC/AMS committee, an Infection Prevention & Control Committee (IPCC), or a Drugs and Therapeutics Committee (DTC). An IPC/AMS committee, as recommended by the National AMRIC Team (with Terms of Reference) was in development in the vast majority of participating CHOs. Availability of appropriate expertise to discuss, advise and support AMS has been required for establishment of these committees but is now available from the CHO AMP. Nine percent of facilities reported having a named person responsible for AMS in the facility.

Access to laboratory:

Electronic access to laboratory reports onsite (for biochemistry or microbiology results for example) was found to be 66%, with a range from 46% in CHO 4 to 92% in CHO 3. In the absence of electronic laboratory report access, facilities relied on paper reports being mailed from laboratories and filed appropriately in medical notes. This can lead to delays in treatment decisions and hence increase the risk of inappropriate antimicrobial prescribing e.g. need/choice of agent based on culture and susceptibility findings. It also impacted assessment of antimicrobial use by the AMP due to insufficient information being available in all cases.

Practices around dipstick urinalysis prior to initiating antimicrobial therapy for UTIs:

Information was sought regarding the frequency with which dipstick urinalysis was used to support UTI diagnosis. Thirty seven percent of facilities surveyed reported routine use of dipstick urinalysis to support diagnosis of UTI or to out rule UTI. Routine use was defined as dipstick urinalysis performed on every resident either on admission or at regular intervals (e.g. 2-3months) regardless of symptoms. The remaining facilities (63%) reported use of dipstick urinalysis 'sometimes' which was defined as dipstick urinalysis performed on residents with signs or symptoms of UTI (HALT 2016 reported this as 39%)¹.

Although it is a positive finding that the use of routine dipstick urinalysis on asymptomatic residents had reduced from HALT 2013 (98%)¹¹, 2016 (61%)¹ and now in this PPS (37%), the routine use of dipstick urinalysis results to guide initiation of antimicrobial therapy in asymptomatic residents is unacceptably high as this practice is not recommended.⁹ Urinary growth of bacteria in an asymptomatic individual (asymptomatic bacteriuria) is common, particularly in older people. Since growth of bacteria is likely on culture, dipstick urinalysis results will most likely be positive. In the absence of specific symptoms of a UTI, this does not indicate a urinary tract infection but rather colonisation. Residents do not require treatment unless signs and symptoms of a urinary tract infection are present. Dipstick urinalysis results are unreliable in the older population (>65yrs) to support diagnosis of UTI, do not add anything to the clinical picture and are of limited use.

Access to guidelines:

Although the national community antimicrobial prescribing guidelines (www.antibioticprescribing.ie) have been available for a number of years and are recommended for use in RCFs, knowledge and awareness of the guidelines amongst nursing staff surveyed across all facilities was low with only 9% of facilities reporting the national guidelines as the guidelines in use within the facility. 15% reported use of acute hospital guidelines, and 9% reported some local guidance. Where local guidance was reported, this was quite often the HPSC Diagnosis and Management of UTI guideline- anecdotally this was pre-printed in a number of medication charts accessed but this guidance has been updated and replaced by guidelines on www.antibioticprescribing.ie and therefore pre-printed documentation needs review. The remaining proportion of facilities (67%) reported no access to antimicrobial prescribing guidelines. Given the encouraging rate of adherence with prescribing guidelines, this is not expected to be the case amongst medical prescribers although this was not specifically assessed. However, all staff who prescribe (including nurse prescribers), dispense and administer antimicrobials in residential care settings should also be aware and cognisant of guideline advice to ensure best use of antimicrobials.

Education on Antimicrobial Stewardship:

In the vast majority of facilities (96%), nursing staff reported no access to education on use of antimicrobials and antimicrobial stewardship, replicating the findings of HALT 2016.¹ As part of this PPS, the newly-appointed antimicrobial pharmacists provided informal education to available staff members during PPS facility visits, raising awareness of the guidelines and some key messaging relating to use of antimicrobials and will continue to provide this support to all staff. AMPs will also provide AMS education and support to the IPC Link Practitioner Programme which was launched in March 2020. Staff onsite were very willing to participate in impromptu and informal AMS education sessions. In addition to face-to-face sessions and direct engagement by AMPs, a suite of IPC and AMS eLearning modules are now available on HSELanD (since December 2020). This includes a module on 'Antimicrobial Stewardship in Practice' and it is recommended and available for any healthcare staff involved in prescribing, dispensing or administering antimicrobials. All staff should be encouraged to complete this module, and uptake amongst staff should be assessed.

Access to medical care:

Medical care for the HSE Older Persons residential care facilities was, for the most part, provided by directly employed medical officers (69%), with 16% of facilities having medical care provided by the residents personal General Practitioner (GP) or GP practice. 7% of facilities used a combination of medical officers and GPs, and in 8% of facilities, medical care was being provided by the acute setting (Consultant and team). This represents a change from that found in HALT 2016, where GP-led care accounted for 33% of medical care in HSE facilities, and 28% used a combination of GP and medical officer. In addition, 19% of facilities reported having nurse prescribers who could prescribe antimicrobials.

Antimicrobial supply:

An examination of where antimicrobials were supplied from was undertaken and it was identified that 49% of facilities utilise a single community pharmacy, with 7% using the residents own pharmacy. The remaining 44% had either onsite pharmacies within the facility (15%) or were being supplied directly from acute hospital pharmacies (28%). This is relevant nationally in the context of antimicrobial consumption monitoring. The current consumption data for community incorporates wholesale supply to community pharmacies. The current consumption data for acute hospitals incorporates dispensed antimicrobials to acute beds only (excludes non-acute). Antimicrobial consumption in 44% of HSE Older Persons residential care settings (in the 5 CHO areas assessed) is therefore currently not captured or monitored nationally which highlights a gap.

The majority of facilities (88%) reported keeping an emergency stock of antimicrobials onsite for access out-of-hours. For the vast majority, there was no restriction policy in place (96%)

for agents which could or could not be stocked/ prescribed and available out-of-hours. Although uncommonly encountered, stock held which was flagged as a concern included moxifloxacin, cefixime and erythromycin. 'Augmentin Duo® Liquid' was commonly stocked but unfortunately this formulation is designed to provide amoxicillin 800mg/clavulanic acid 114mg (914mg) twice daily rather than the more commonly recommended regimen of 500/125mg (625mg) three times daily. Use of the Augmentin Duo® liquid to obtain a 500/125mg dosing regimen is not possible and would lead to suboptimal dosing which was encountered on active prescriptions. Facilities are advised to stock Augmentin Paediatric® suspension, where necessary, as a preferred alternative where 20mls of paediatric suspension equate 500/125mg exactly.

Antimicrobial consumption and surveillance:

A significant number of facilities (71%) kept some form of local antimicrobial consumption tracking record (e.g. lists of what residents were on antimicrobial therapy). Methods for this, for the most part, varied from facility to facility with lack of consistency in what details were recorded. One good example was provided from CHO 3 where all facilities within the CHO completed a Microsoft Excel database tracking how many residents were on antimicrobial therapy in a given month, with specific antimicrobial agent, dosing regimen and indication recorded. This was submitted locally to the Infection Prevention & Control Team (IPCT). For the vast majority of facilities in all CHOs (98%), locally kept records were not examined further to reveal trends or patterns in antimicrobial consumption, were not communicated to prescribers or governance committees and their correlation to antimicrobial resistance trends could not be determined as 100% of facilities surveyed did not have access to antimicrobial resistance summaries for their setting.

Vaccination:

Seasonal influenza vaccination should be offered to all residents and staff of Irish LTCF, throughout the season, with up-to-date records maintained of resident and staff immunisation status. This survey assessed whether long-term care residents were being offered and availing of the seasonal influenza vaccine and found that 100% of long-term care residents in HSE Older Person residential care facilities were being offered the vaccine with uptake in excess of 95%. Uptake by staff was not assessed on this occasion.

In addition to annual seasonal influenza vaccination, all residents over 65 years of age should be offered pneumococcal vaccine if not previously vaccinated over the age of 65 years. ¹² Upto-date and accessible vaccination records should be maintained for every resident. This survey assessed whether record-keeping was in place for pneumococcal vaccination status of long-term care residents and found that only 42% of facilities had this information regarding their residents which leaves significant room for improvement.

8.0 CONCLUSION:

This survey found a high prevalence of antimicrobial use in HSE Older Persons facilities, in comparison to previous national and international studies with 13% of residents on antimicrobials on the day of survey (European average prevalence for LTCFs in 2016 was 4.9%²) although seasonal variation, and the COVID-19 pandemic may have had an influence on findings.

The main reason for all antimicrobials were for treatment or prophylaxis of three main indications, infections of the urinary tract, respiratory tract or skin/wound infections. This replicated findings from previous studies, and European patterns.²

Approximately half of antimicrobial use was for prophylaxis of infection, with 6.7% of all residents being on prophylactic therapy. Although not significantly different from that identified in HALT 2016, this is a much higher prevalence than the European average (approx. 1.5%).^{1,2}

The main indication for prophylactic antimicrobial therapy was for urinary tract infection prophylaxis (86% all prophylactic prescriptions), and accounted for 5.7% of all residents. This is a very high prevalence in this cohort of residents, with HALT 2016 reporting a prevalence of 3.4% across all facility types surveyed.¹

Regarding the quality and types of antimicrobial use, a number of positive findings were identified and a number of findings were identified for improvement as follows:

- Documentation of allergy status was excellent (98%)
- There was high usage of 'green' (preferred) antimicrobials in comparison to 'red' (reserved) antimicrobials.
- The use of co-amoxiclav (a 'red' antimicrobial) reduced from 38% of therapeutic prescriptions in HALT 2016 to 17% of therapeutic prescriptions.
- The use of clarithromycin (a 'red' antimicrobial) was reduced, dropping out of the top 5 agents used for treatment of infection in HALT 2016, to position 8, with use of nitrofurantoin, a 'green' agent now taking its place in the top 5.
- Relatively high adherence, albeit with scope for further improvement, for choice of antimicrobial agent (72%) versus national community antimicrobial prescribing guidelines and dosing regimen (70%).
- Quality indicators requiring more significant improvement include documentation of indication (56%), documentation of a stop date or review date for every antimicrobial prescription (45%) and duration of antimicrobial therapy which was adherent to guidelines in only 36% of prescriptions.
- Co-amoxiclav was found amongst the top 5 agents used for prophylaxis, which was new. This is a concern due to its broad spectrum of activity and propensity for adverse effects such as development of *Clostridioides difficile* infection, candida infections and development of resistance.
- For the first time, duration of prophylaxis was assessed and this study found that duration was not specified for a significant number of assessable prescriptions (50%).

In addition, 65% of prophylactic prescriptions had been prescribed in excess of 6mths, with 57% in excess of 1 year duration which is longer than recommended.

- Some of the main themes identified for non-adherence of choice of therapy included use of nitrofurantoin in renal impairment (where use was contraindicated), use of broader spectrum agents than necessary in absence of clear rationale and presence of resistance identified in recent cultures to the prescribed antimicrobial.
- Where assessable, approximately 50% of residents had normal renal function, and approximately 50% had some degree of renal impairment. Due to lack of access to electronic laboratory data onsite in one third of facilities (for biochemistry and microbiology), a number of assumptions were made which are limitations of this study. Assessment of renal function, to ensure optimal dosing and safety of antimicrobials, was not possible in a third of residents and was assumed to be normal.
- Culture and sensitivity data could not be confirmed on laboratory systems for 41% of
 residents on active antimicrobial therapy, and unless available within medical records
 to direct otherwise, assessment of choice of agent was measured against empiric
 antimicrobial guideline choices. Absence of onsite electronic access to laboratory
 data compromises timeliness of decisions and appropriate information to guide those
 decisions, and this should be addressed.

Systems and structures to support antimicrobial stewardship in HSE Older Persons are in development and progressing within CHOs e.g. governance which is aided by the presence of the AMP to provide expertise for AMS, and establishment of multidisciplinary IPC/AMS teams following significant investment by the Department of Health. As with the quality of antimicrobial use, a number of positive findings were determined and some with room for improvement.

- Influenza vaccination was offered seasonally in 100% of facilities to all long-term care residents which is excellent, and uptake amongst residents was very high, in excess of 95%.
- Pneumococcal vaccination has scope for improvement, with only 42% of facilities tracking records of pneumococcal vaccination status in their residents.
- An increasing number of facilities are tracking antimicrobial use locally within the facility (71%) in an attempt to monitor antimicrobial consumption, however methods and details recorded were variable and no analysis or feedback to prescribers was identified, nor correlation or availability of resistance data summaries.
- There was reduced incidence of facilities using urinary dipsticks routinely to support diagnosis of a UTI when compared to previous HALT studies. However, the routine use of urinary dipsticks to support diagnosis of UTIs in asymptomatic residents remains unacceptably high as this practice is not recommended and leads to overuse and unnecessary use of antimicrobials. Any use of urinary dipsticks (routine or otherwise) are unreliable in the older population (>65yrs) and are of limited use.
- Access to AMS education was limited amongst nursing staff and awareness of the national community antimicrobial prescribing guidelines was low amongst nursing staff but can be improved and addressed by the CHO-AMPs in the future. Education is

also now supported by a HSELanD module called 'Antimicrobial Stewardship in Practice' since December 2020.

Next Steps:

The results for every facility surveyed will be provided to each individual facility, with direct engagement from the AMP to provide feedback, support and education where necessary. Each CHO will also receive a CHO-level report of findings for facilities within their organisation. The results of the survey show that some improvements are necessary to make sure that antimicrobial use in HSE Older Persons facilities is optimised. This in turn, will reduce the harm associated with antimicrobial use, improve the safety of residents in terms of adverse effects, *Clostridioides difficile* infection and minimise development of antimicrobial resistant pathogens. The key recommendations have been determined (section 2.0) and a quality improvement plan is under development.

9.0 REFERENCES:

- Health Protection Surveillance Centre, Point Prevalence Survey of Healthcare-Associated Infections & Antimicrobial Use In Long-Term Care Facilities: May 2016 – Ireland National Report: March 2017. Available online at: https://www.hpsc.ie/a-z/microbiologyantimicrobialresistance/infectioncontrolandhai/surveillance/hcaiinlongtermcarefacilities/haltreports/2016report/File,16218,en.pdf
- Ricchizzi E et al. Antimicrobial use in European long-term care facilities: results from the third point prevalence survey of healthcare-associated infections and antimicrobial use, 2016 to 2017. Surveillance and outbreak report. Eurosurveillance, Volume 23, Issue 46, 15/Nov/2018. Available online at: https://www.eurosurveillance.org/content/10.2807/1560-7917.ES.2018.23.46.1800394
- 3. Preferred antibiotic use in the Community Green Red table. Antibiotic Campaigns, National Community Antimicrobial Prescribing Guidelines. Available online at:

 https://www.hse.ie/eng/services/list/2/gp/antibiotic-prescribing/antibicrobial-stewardship-audit-tools/antibiotic-campaigns.html
- 4. Thornley T, Ashiru-Oredope D, Beech E, et al. Antimicrobial use in UK long-term care facilities: results of a point prevalence survey. *J Antimicrob Chemother*. 2019;74(7):2083-2090. doi:10.1093/jac/dkz135
- Australian Commission on Safety & Quality in Healthcare. 2019 Aged Care National
 Antimicrobial Prescribing Survey Report (AC NAPS). Available online at:
 https://www.safetyandquality.gov.au/publications-and-resources/resource-library/2019-aged-care-national-antimicrobial-prescribing-survey-report-ac-naps
- British Society for Antimicrobial Chemotherapy. (Editor-in-Chief, Nathwani D) Antimicrobial Stewardship: From Principles to Practice. 2018. Available online at: http://www.bsac.org.uk/antimicrobialstewardshipebook/BSAC-AntimicrobialStewardship-FromPrinciplestoPractice-eBook.pdf
- 7. HIQA. Medicines Management Guidance. 2015. Available online at: https://www.hiqa.ie/reports-and-publications/guides/medicines-management-guidance
- 8. HIQA. National Standards for infection prevention and control (IPC) in community services. 2018. Available online at: https://www.hiqa.ie/reports-and-publications/standard/national-standards-infection-prevention-and-control-community
- 9. HSE National Community Antimicrobial Prescribing Guidelines. Accessed October-December 2020. Available online at: www.antibioticprescribing.ie
- 10. Smith D, Du Rand I, Addy CL, et al. British Thoracic Society guideline for the use of long-term macrolides in adults with respiratory disease. *Thorax* 2020; **75**:370-404.
- 11. Health Protection Surveillance Centre. Point Prevalence Survey of Healthcare Associated Infections & Antimicrobial Use in Long-term Care Facilities: May 2013. Republic Of Ireland National Report: March 2014. Available online at: https://www.hpsc.ie/a-z/microbiologyantimicrobialresistance/infectioncontrolandhai/surveillance/hcaiinlongtermcarefacilities/haltreports/2013report/national2013haltreport/File,14540,en.pdf
- 12. National Immunisation Advisory Committee. Immunisation Guidelines. Chapter 16:
 Pneumococcal Infection Jul 2018. Available online at:
 https://www.hse.ie/eng/health/immunisation/hcpinfo/guidelines/immunisationguidelines.h
 tml

10.0 LIST OF ABBREVIATIONS (IN ALPHABETICAL ORDER)

400	Adam Dan Bandan		
ADR	Adverse Drug Reaction		
AM	Antimicrobial		
AMRIC	Antimicrobial Resistance and Infection Control		
AMS	Antimicrobial Stewardship		
AMP	Antimicrobial Pharmacist		
СНО	Community Health Organisation		
COPD	Chronic Obstructive Pulmonary Disease		
CrCl	Creatinine Clearance		
C&S	Culture & Sensitivity		
DON	Director Of Nursing		
DTC	Drugs & Therapeutics Committee		
GP	General Practitioner		
HALT	Healthcare-associated infection and Antimicrobial use in Long-Term care facilities		
HSE	Health Service Executive		
iNAP	Irelands National Action Plan on Antimicrobial Resistance		
IM	Intramuscular		
IPC	Infection Prevention & Control		
IPCC	Infection Prevention and Control Committee		
IPCT	Infection Prevention and Control Team		
IV	Intravenous		
LTC	Long-Term Care		
LTCF	Long-term care facility		
МО	Medical Officer		
PPS	Point Prevalence Survey		
RCF	Residential care facility		
RTI	Respiratory Tract Infection		
UTI	Urinary Tract Infection		
1G	1st generation		
2G	2nd generation		
3G	3rd generation		

11.0 APPENDICES

Appendix 1: Examples of non-adherence and commentary

Case report of non-adherence	Commentary	
Following 3 sequential antimicrobial courses for treatment of UTI, an MSU was sent to check for clearance of bacteria despite resident being asymptomatic of UTI with resolution of symptoms. The MSU grew <i>Pseudomonas aeruginosa</i> , and a course of ciprofloxacin was prescribed to eradicate the <i>pseudomonas</i> .	Antimicrobial not indicated for treatment of asymptomatic UTI, culture for clearance not necessary. Growth represents colonisation in absence of symptoms of a UTI. Unnecessary exposure to fluoroquinolone, which is associated with <i>C.diff</i> infection and serious adverse effects. All males with recurrent UTI should be	
Male resident commenced on trimethoprim 100mg nocte for urinary tract infection prophylaxis on 21/07/20. MSU from six weeks previous (09/06/20) had grown E.coli resistant to trimethoprim. Resident had a subsequent UTI on 13/11/20 which was treated with nitrofurantoin and then resident was recommenced on trimethoprim.	investigated by urology. Resistance to the antimicrobial agent in recent MSU (within 12 weeks) means trimethoprim is not a suitable choice for treatment or prophylaxis. If a breakthrough infection occurs on urinary tract infection prophylaxis, the prophylactic agent should be reviewed with a view to stopping (antibiotic without benefit)	
Nitrofurantoin 100mg nocte prescribed for UTI prophylaxis for 8months. Resident has severe renal impairment, CrCl <10mL/min.	Prolonged courses of nitrofurantoin are contra- indicated when CrCl <45mL/min. Any trial of UTI prophylaxis should be reviewed with a view to stopping at 3-6months.	
Resident on cephalexin 250mg nocte for over 1 year for UTI prophylaxis, and was also on trimethoprim for treatment of UTI on day of survey.	If breakthrough infection occurs on urinary tract infection prophylaxis, the prophylactic agent should be reviewed with a view to stopping (antibiotic without benefit) and all UTI prophylaxis should be reviewed at 3-6mths.	
Resident on 'antibiotic cycling', trimethoprim and amoxicillin alternative months for UTI prophylaxis for over 1 year.	Antibiotic cycling is not recommended as it results in potential loss of 2 future therapeutic options. Resistance to amoxicillin amongst urinary pathogens is high and therefore amoxicillin not usually advised empirically to treatment or prophylaxis of UTI without proven sensitivity. All UTI prophylaxis should be reviewed at 3-6mths with a view to stopping.	
Resident on combination of flucloxacillin QDS and phenoxymethylpenicillin TDS for treatment of cellulitis.	Flucloxacillin single agent recommended for cellulitis empirically. No requirement for addition of phenoxymethylpenicillin, which is recommended at a dosing interval of 6hrs (and to be taken on an empty stomach) as it is a time dependent antibiotic.	
Macrobid® (Nitrofurantoin prolonged release) prescribed but Macrodantin® (Nitrofurantoin immediate release) being administered.	Immediate release nitrofurantoin has activity for only 6 hours, and requires QDS dosing. Risk of treatment failure with twice daily administration. Prolonged release formulation has activity for 12 hours.	

Report of the Findings of the Point Prevalence Survey of Antimicrobial Use in HSE Older Persons Residential Care Facilities

Appendix 2: A list of infections encountered where absence of community antimicrobial prescribing guidelines were identified (as hosted on www.antibioticprescribing.ie)

The following list has been submitted to the www.antibioticprescribing.ie editorial group and website working group for their review and consideration. It is acknowledged that the infections listed below may not be appropriate or necessary for community antimicrobial prescribing guidelines, as their management may always be guided from the acute setting.

List of infections for consideration:

Urinary tract:

<u>Catheter-associated UTI:</u> Current guidelines state prophylaxis 'generally not appropriate' for catheterised patients. Consider providing enhanced detail in guideline. 18% (n=32) of residents on UTI prophylaxis had catheter in situ.

<u>Catheter change:</u> Current guidelines state "Antibiotic prophylaxis is not appropriate for urinary catheter changes unless there is a definite history of UTIs due to catheter change". Consider enhanced detail regarding choice (led by culture) and particularly duration of antibiotic prophylaxis where it is appropriate. Short treatment courses encountered when catheter change is being carried out – e.g. co-amoxiclay 625mg TDS 4/7, gentamicin 80mg IM BD

Recurrent UTIs: Consider dosing regimen recommended for cephalexin as an option for UTI prophylaxis. 125mg once daily currently recommended which is considered adequate however this is only available as a liquid preparation. Lowest strength capsule available is 250mg, which was identified as prescribed dose in 29 residents.

<u>Nitrofurantoin:</u> Consider enhancing detail regarding prolonged release vs immediate release preparations.

Respiratory tract:

<u>Pneumonia/LRTI</u>: Consider guideline development specifically for pneumonia in residential settings, with provision of guidance around hospital-acquired pneumonia, and healthcare-associated pneumonia (criteria for use for co-amoxiclav, and potential use of IM agents (Ceftriaxone IM and Cefuroxime IM encountered for same.)

Aspiration pneumonia: No current guideline

TB: No current guideline

Azithromycin for COPD prophylaxis: No current guideline

Skin/Wound:

Cellulitis: Consider addition of appropriate option for cellulitis for patient colonised with MRSA

Diabetic Foot infections: No current guideline

<u>Prolonged suppressive therapy for underlying bone/joint/prosthetic joint infection:</u> 3 cases identified on prolonged treatment courses for underlying infections. Doxycycline (for 4years) post THR with discharging sinus, Doxycycline (for >1yr) for infected toe, Flucloxacillin QDS for >1yr for recurrent hip infection post THR.

Other:

Splenectomy prophylaxis: no current guideline

<u>Parenteral-Oral Switch:</u> Consider guidance on criteria for parenteral-oral switch for residential settings where parenteral use is being utilised

Appendix 3: Red/Green preferred antibiotics in community settings

In many cases the Preferred Antibiotic is No Antibiotic

Preferred Antibiotics in Community

Respiratory Infections (upper and lower)	Urinary Tract Infections	Soft tissue infections - cellulitis, acne
Penicillin V (phenoxymethylpenicillin)	Nitrofurantoin*	Flucloxacillin
Amoxicillin	Cefalexin	Cefalexin
Doxycycline*	Trimethoprim*	Doxycycline*
	Fosfomycin*	Lymocyclino*

Antibiotics to be avoided first line in community

Co-amoxiclav Unless as first line for: animal or human bite; facial cellulitis; post partum endometritis; caesarean wound infections; perineal wound infection

Risks: C.diff Quinolones

Risks: C.diff Drug Intx, Tendon/Nerve, AA+D, QT, Seizure

- . Levofloxacin* unless consultant advice or known resistance to preferred AB in COPD acute exacerbation
- . Ciprofloxacin* only in proven resistant UTI or acute prostatitis/epididymo-orchitis . Ofloxacin* - only on consultant advice or if treating genital infxn
- Moxifloxacin* AVOID risk of severe liver toxicity

Other cephalosporins Risks: C.diff Macrolides Cefaclor

Risks: C.diff, Drug Intx, QT

 Cefixime Cefuroxime Unless TRUE PENICILLIN ALLERGY or specific indication e.g. mycoplasma, helicobacter eradication

Clarithromycin*

Azithromycin* – only on advice of consultant or if treating STI

Risks: C.diff

• Erythromycin* – best avoided as other macrolides better tolerated

Antibiotics marked * may be safely used in patients with true penicillin allergy (immediate hypersensitivity).

See www.antibioticprescribing.ie for details

Version 4. October 2020



Clindamycin*





