## **COVID-19 Daily Operations Update Acute Hospitals**

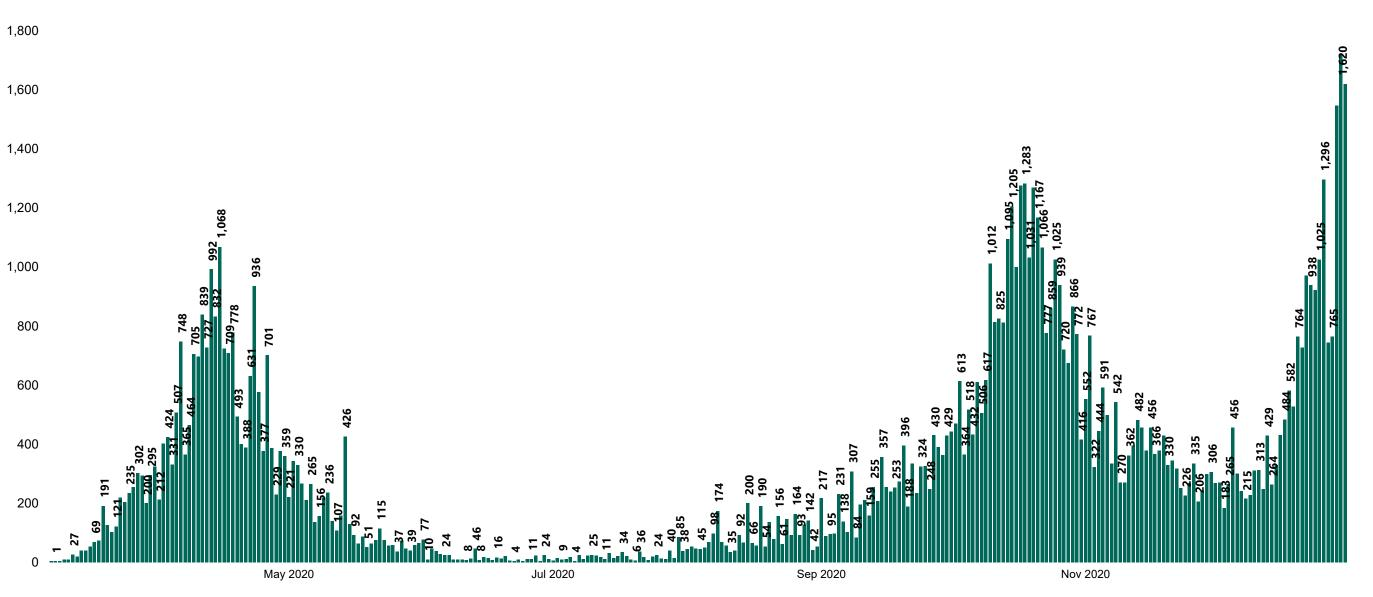
## Performance Management and Improvement Unit

2000hrs Thursday 31st December 2020



### New Confirmed COVID-19 Cases in the Republic of Ireland as at 31/12/2020


New COVID-19 Cases in the Republic of Ireland as of 31/12/2020



### Percentage Increase compared to the Previous Day as at 31/12/2020

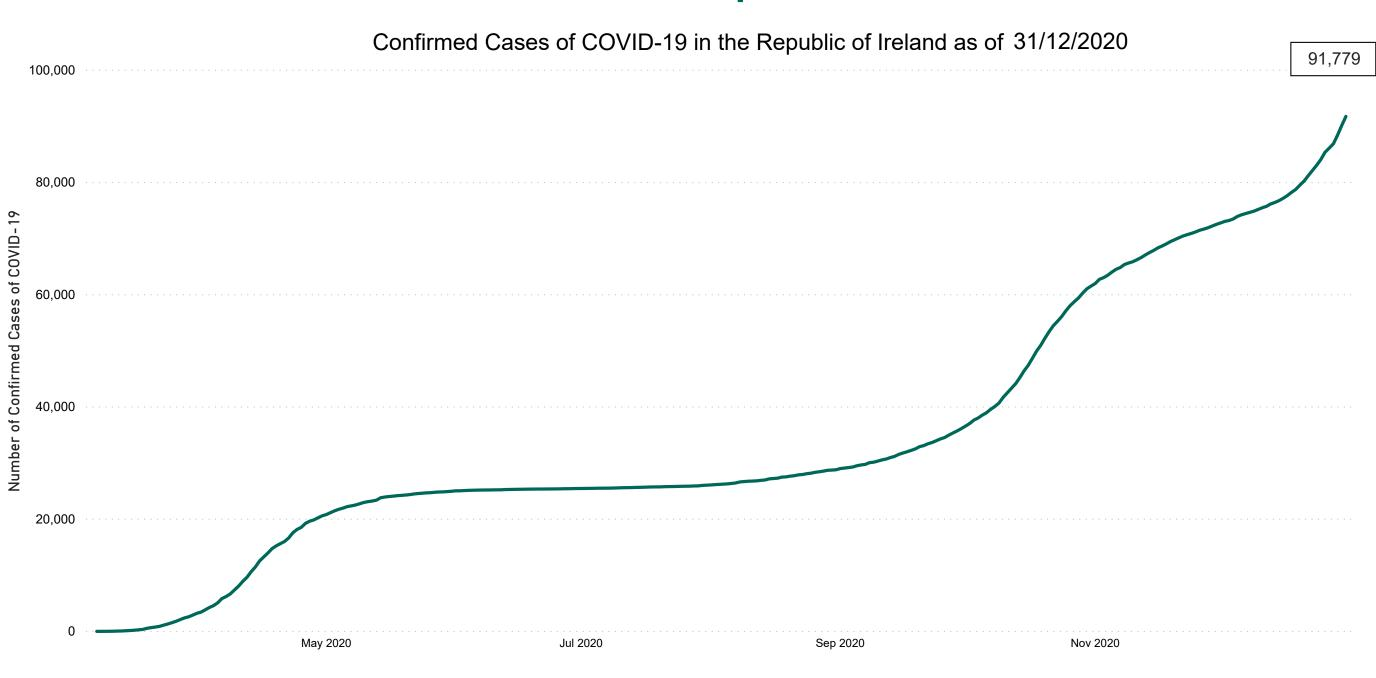
% Increase in total confirmed cases compared to the previous day since 06 March
\* Baseline is 13 cases at 05-March-2020





May 2020 Sep 2020 Nov 2020

### Confirmed Cases of COVID-19 in the Republic of Ireland as at 31/12/2020



## Geographical Spread of COVID-19 Confirmed Cases and Suspected Cases across Acute Hospital Sites as at 31/12/2020 20:00



#### **Total Confirmed COVID-19 Cases**

| 8am | 2pm | 8pm |
|-----|-----|-----|
| 491 | 490 | 476 |

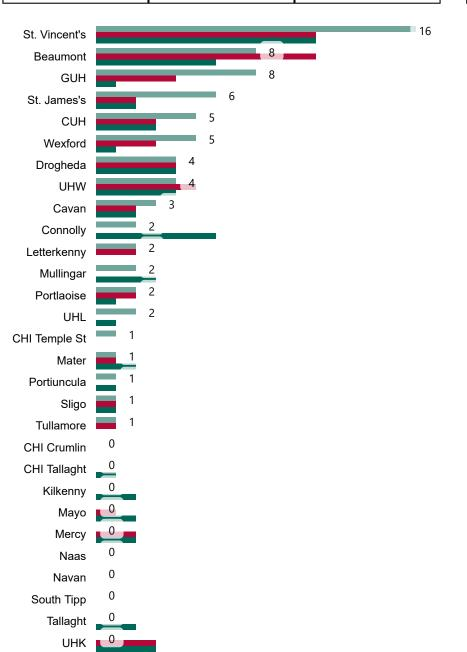
#### 68 Beaumont Letterkenny St. Vincent's Tallaght Drogheda Mayo Mater 27 UHL 25 GUH CUH St. James's UHW 18 Connolly 16 Kilkenny 16 Wexford Cavan Naas Portlaoise UHK Navan Mercy Sligo Mullingar South Tipp CHI Crumlin CHI Temple St Portiuncula

Tullamore 1

CHI Tallaght 0

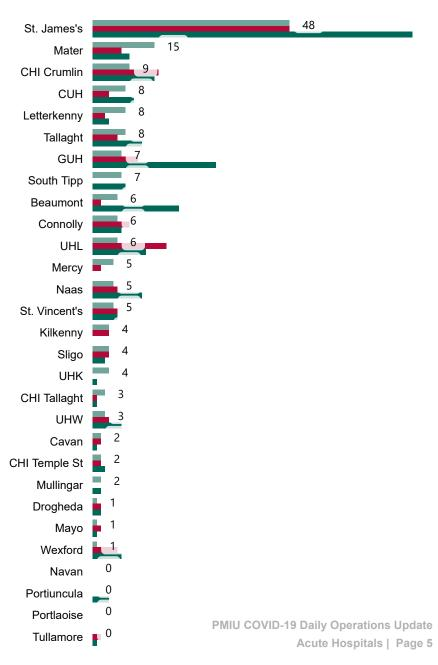
#### Total Confirmed COVID-19 Cases (Past 24 Hours)

| 8am | 2pm       | 8pm |
|-----|-----------|-----|
| 61  | <b>58</b> | 74  |



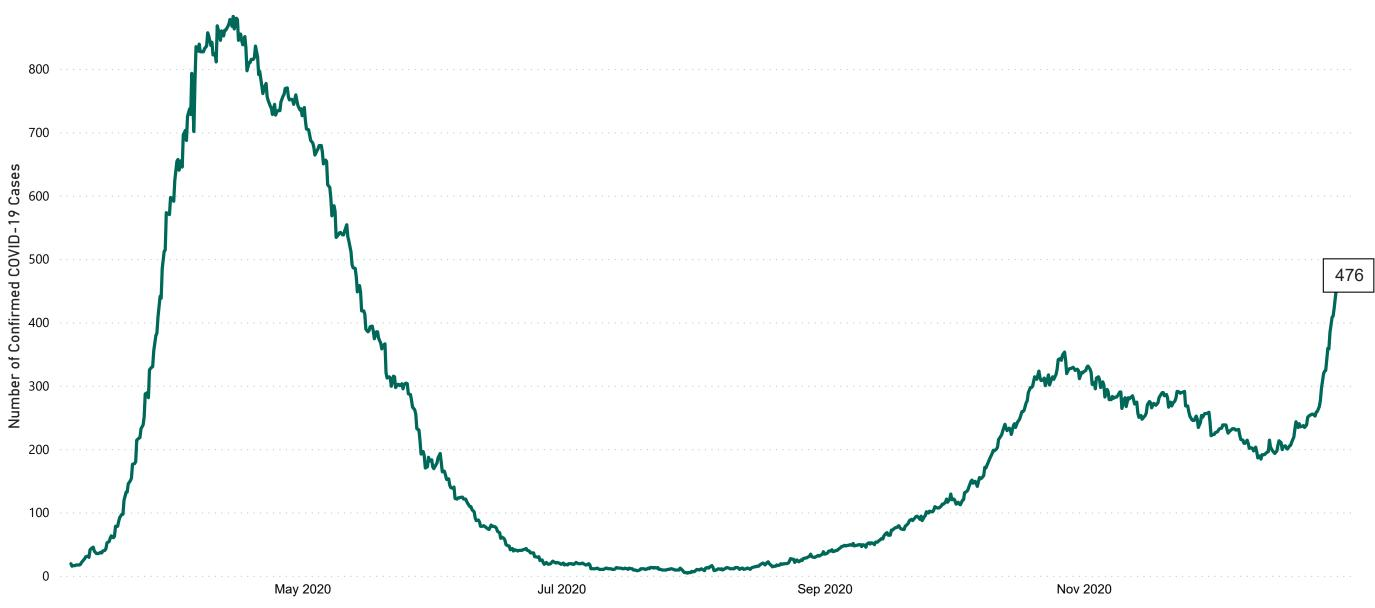
#### Current Number of COVID-19 Suspected Cases

| 8am        | 2pm | 8pm |
|------------|-----|-----|
| <b>258</b> | 167 | 170 |



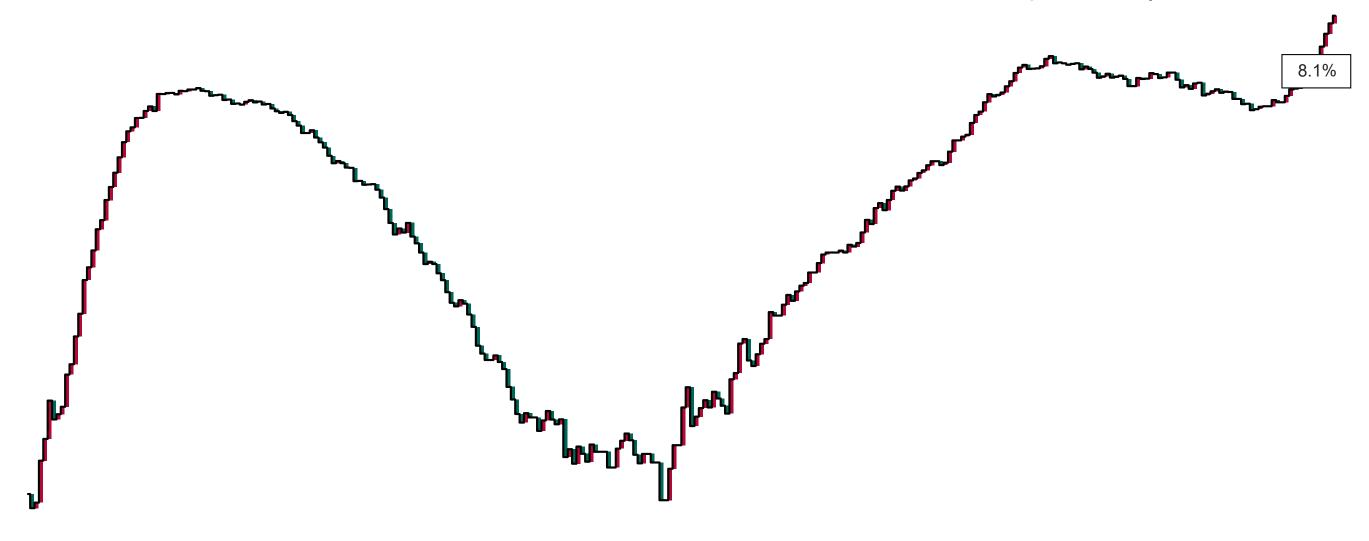
# Number of Confirmed COVID-19 Cases Admitted across 29 acute sites (including CHI)

Number of Confirmed COVID-19 Cases Admitted on Site at 0800hrs, 1400hrs and 2000hrs



# Percentage Variance at <u>8am</u> of Confirmed COVID-19 cases Admitted Across 29 sites compared to the previous day

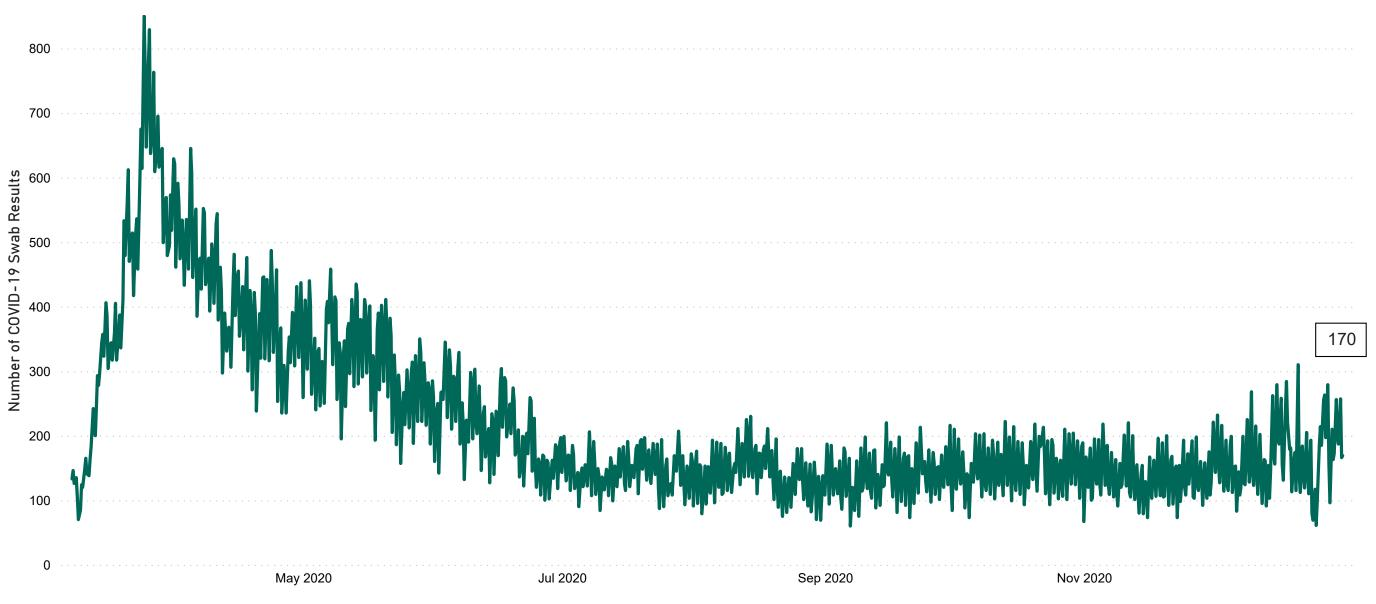
% Variance at 8am of confirmed COVID-19 cases admitted across 29 sites to the previous day



May 2020 Sep 2020 Nov 2020

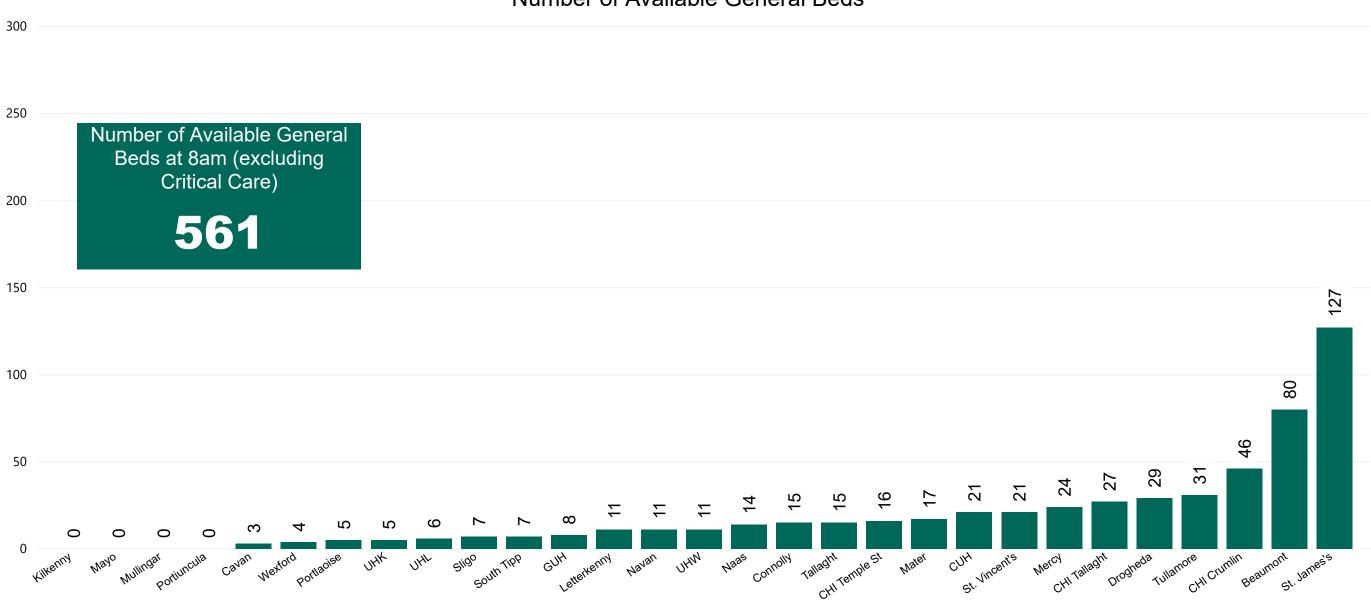
## Number of Suspected COVID-19 Swab Results Awaited Across 29 acute sites as at 31/12/2020

Number of COVID-19 Swab Results Awaited at 0800hrs, 1400hrs and 2000hrs



### Number of Available General Beds on 31/12/2020





### **Number of Critical Beds Available on 31/12/2020**

Number of Available Critical Care Beds at 18:30

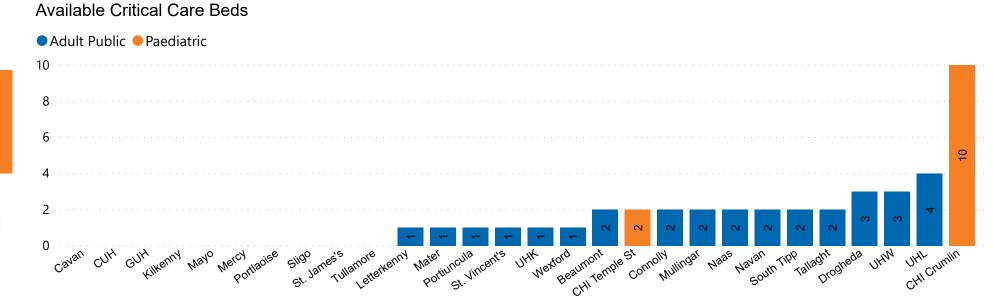
**Adult Public Beds** 

30

12

Paeds Beds

\*Due to the dynamic nature of reporting, available beds may differ depending on capacity and reserved status at individual sites for critical care beds. Furthermore, some of the available beds may be specialist beds, not available for admission of general ICU patients.



#### **ADULT**

Total Adult Critical Care Beds Open & Staffed

274

Occupied Adult Critical Care Beds 234

(Including 41 COVID-19 patients)

Critical Adult Care Beds Reserved for Patients

#### **PAEDS**

Total Paeds Critical Care Beds Open & Staffed

Occupied Paeds Critical Care Beds

17

(Including 0 COVID-19 patients)

Paeds Critical Care Beds Reserved for Patients

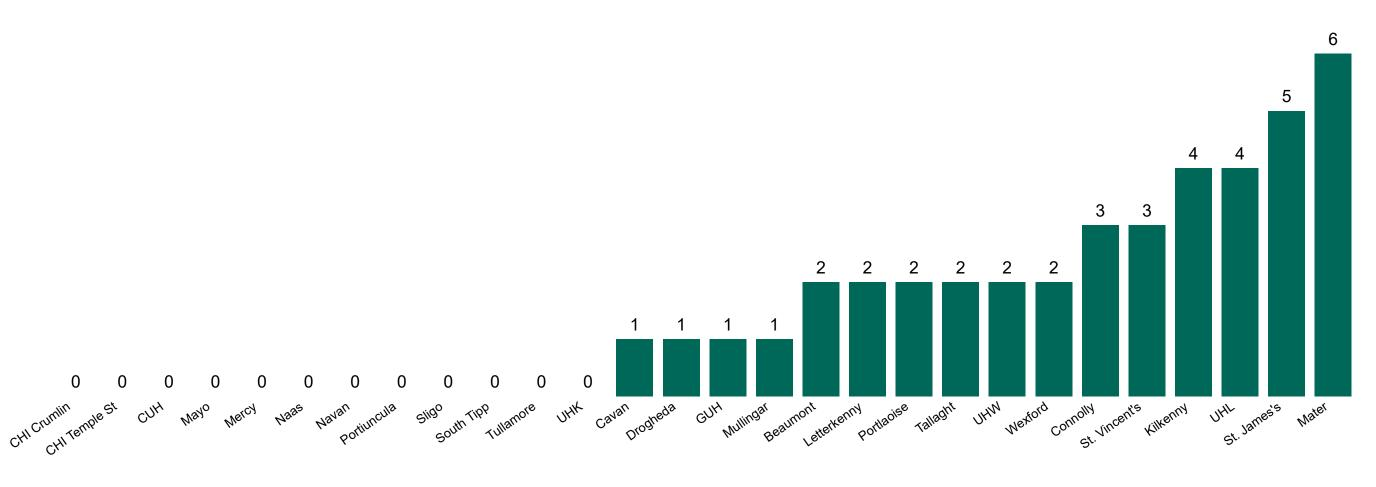
1

## **Critical Care Summary as at 31/12/2020 18:30**

| Confirmed COVID-19 cases in Critical Care Units  | Suspected COVID-19 cases in Critical Care Units  |
|--|--|
| 41   | 6  |
| COVID-19 Deaths in Critical Care Units during previous 24hrs (8am to 8am) – update at 10am daily | Suspected COVID-19 Deaths in Critical Care during previous 24hrs (8am to 8am) – update at 10am daily |
| 1  |  |
| Confirmed COVID-19 Ventilated cases  | Suspected COVID-19 Ventilated cases  |
| 22   | 2  |

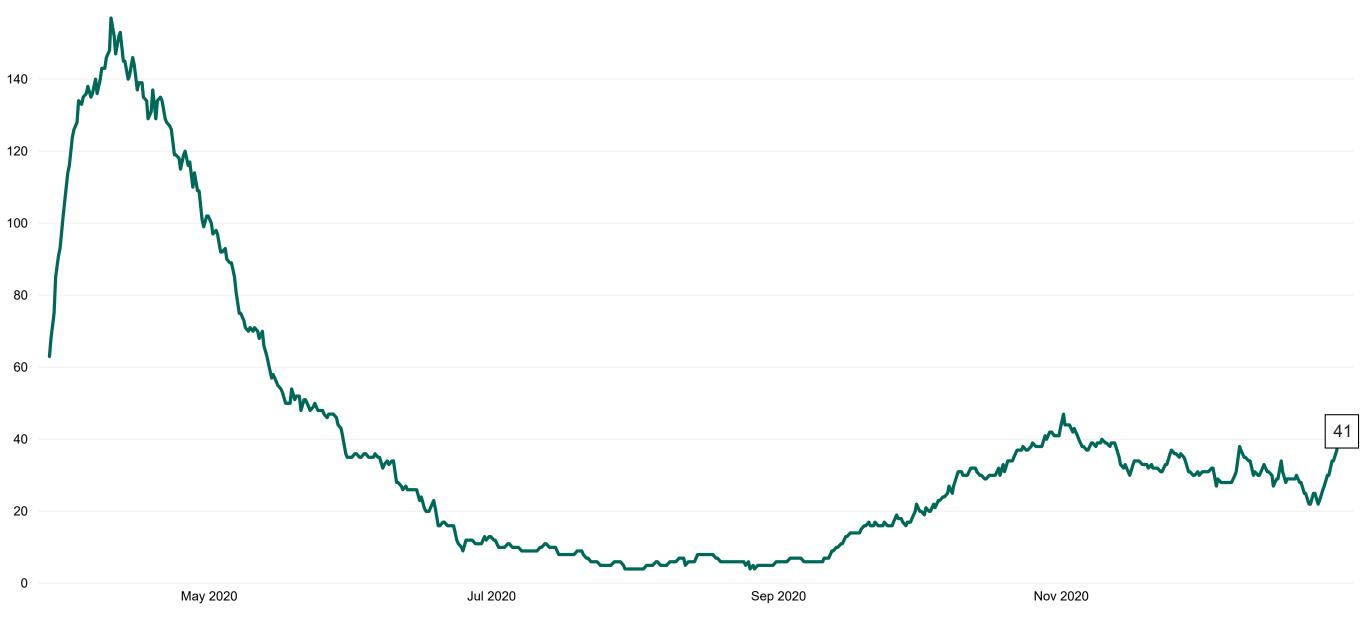
### **Confirmed COVID-19 Cases in Critical Care Units**

Confirmed COVID-19 Cases in Critical Care Units 31/12/2020



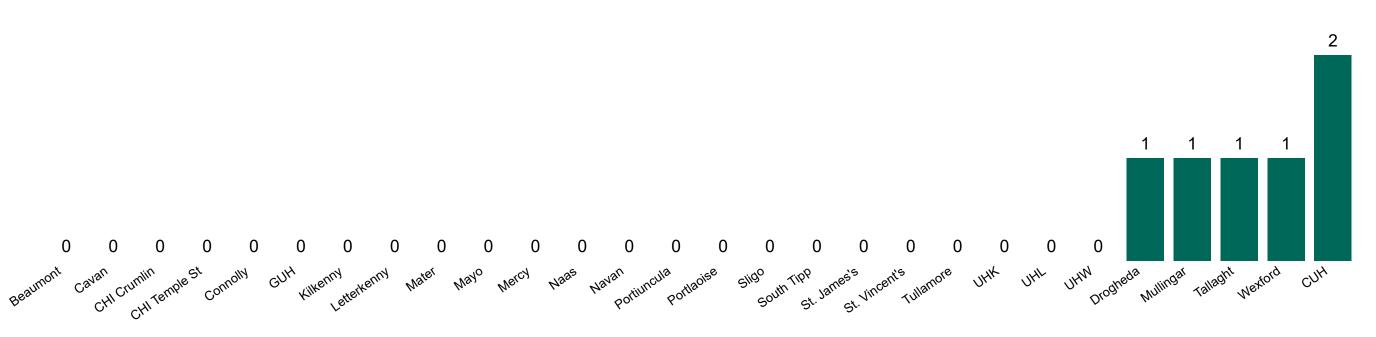
### **Confirmed COVID-19 Cases in Critical Care Units**

Confirmed COVID-19 Cases in Critical Care Units from 27/03/2020 to 31/12/2020



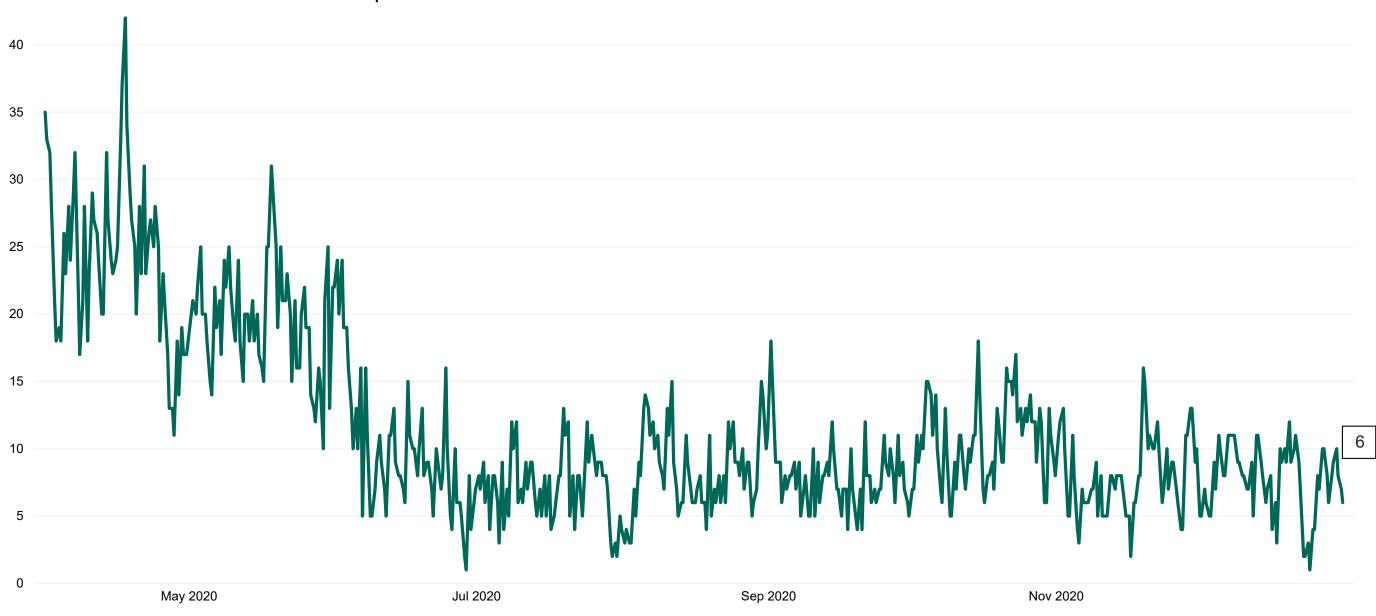
### **Suspected COVID-19 Cases in Critical Care Units**

Suspected COVID-19 Cases in Critical Care Units 31/12/2020



### **Suspected COVID-19 Cases in Critical Care Units**

Suspected COVID-19 Cases in Critical Care Units from 31/03/2020 to 31/12/2020



## **DOCUMENT ENDS**

