**COVID-19 Daily Operations Update Acute Hospitals** 

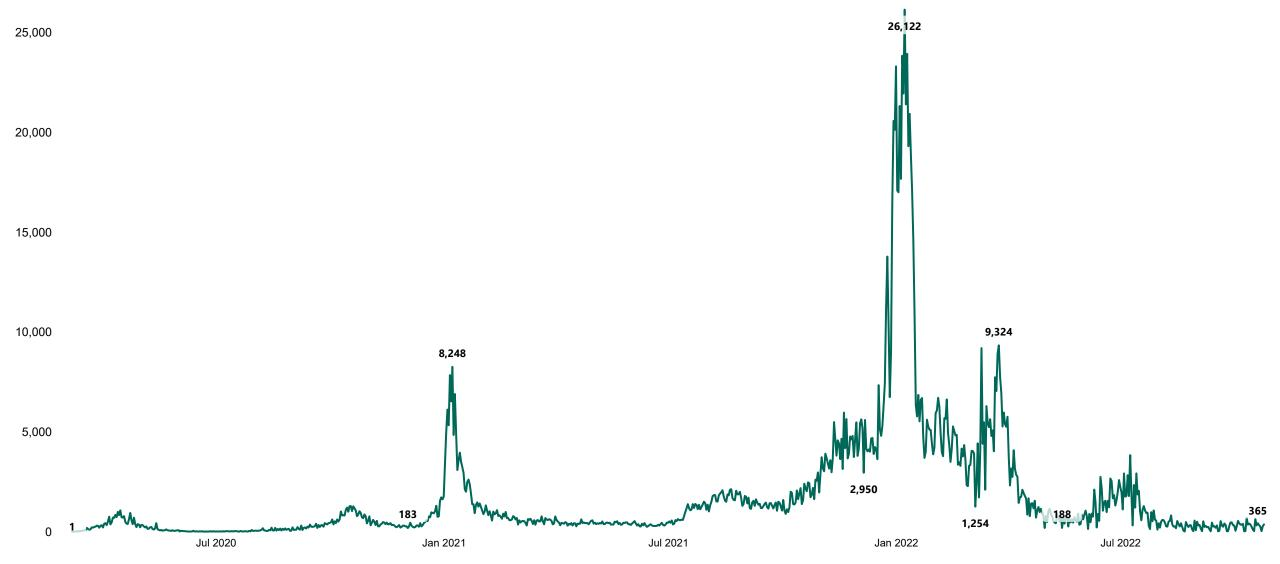
Performance Management and Improvement Unit

2000hrs Tuesday 01st November 2022



## New Confirmed COVID-19 Cases in the Republic of Ireland as at 25/10/2022

New Confirmed COVID-19 Cases in the Republic of Ireland as at 25/10/2022



## Confirmed Cases of COVID-19 in the Republic of Ireland as at 25/10/2022

Confirmed Cases of COVID-19 in the Republic of Ireland as at 25/10/2022

Number of Confirmed Cases of COVID-19 1,000,000 500,000 Jan 2021 Jul 2020 Jul 2021 Jan 2022 Jul 2022

## Geographical Spread of COVID-19 Confirmed Cases and Suspected Cases across Acute Hospital Sites as at 01/11/2022 20:00



8am	2pm	8pm
441	426	403

26

25

25

24

Letterkenny Beaumont

Wexford

CUH

UHW

**GUH** 

Mercy

Connolly

Drogheda

Tallaght

Mayo

Naas

Sligo

Mater

UHK

8

Tullamore

Portlaoise

Kilkenny

Navan

Cavan

Portiuncula

Mullingar

Tipperary

CHI Crumlin

CHI Tallaght

CHI Temple St

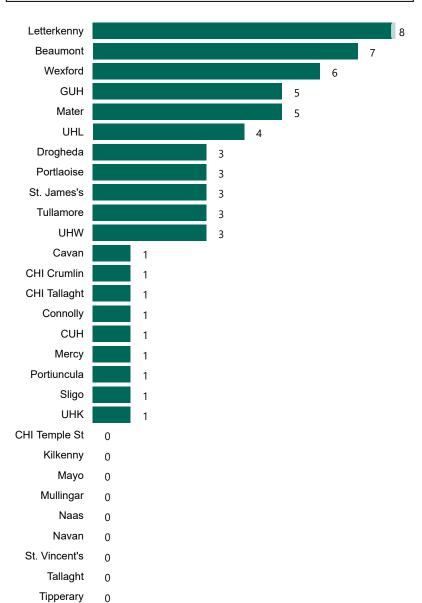
St. James's

St. Vincent's

#### Total Confirmed COVID-19 Cases

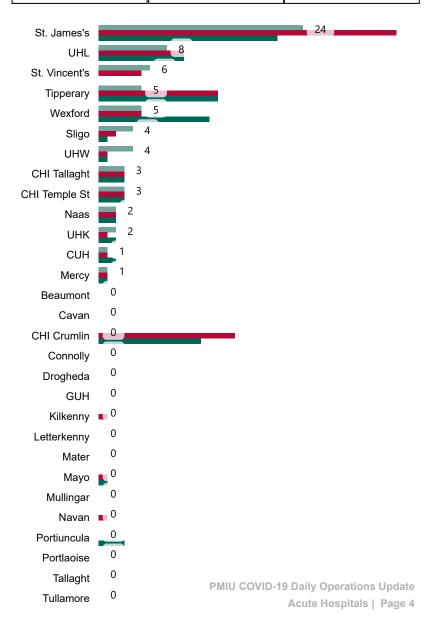
#### Total Confirmed COVID-19 Cases (Past 24 Hours)





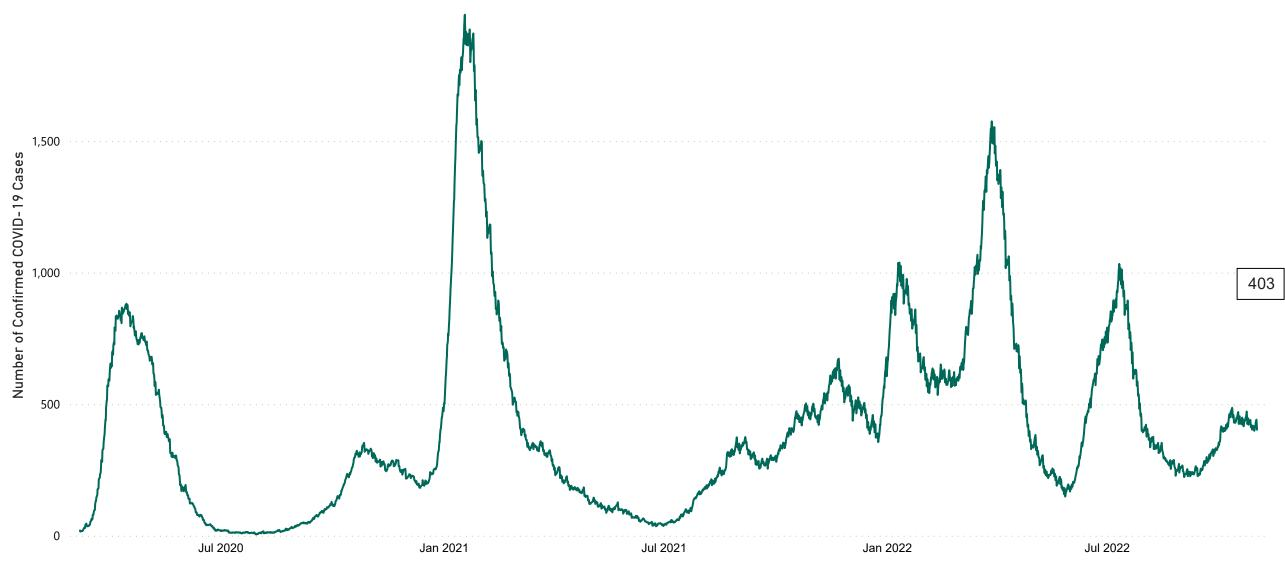
#### Current Number of COVID-19 Suspected Cases

8am	2pm	8pm
89	102	68

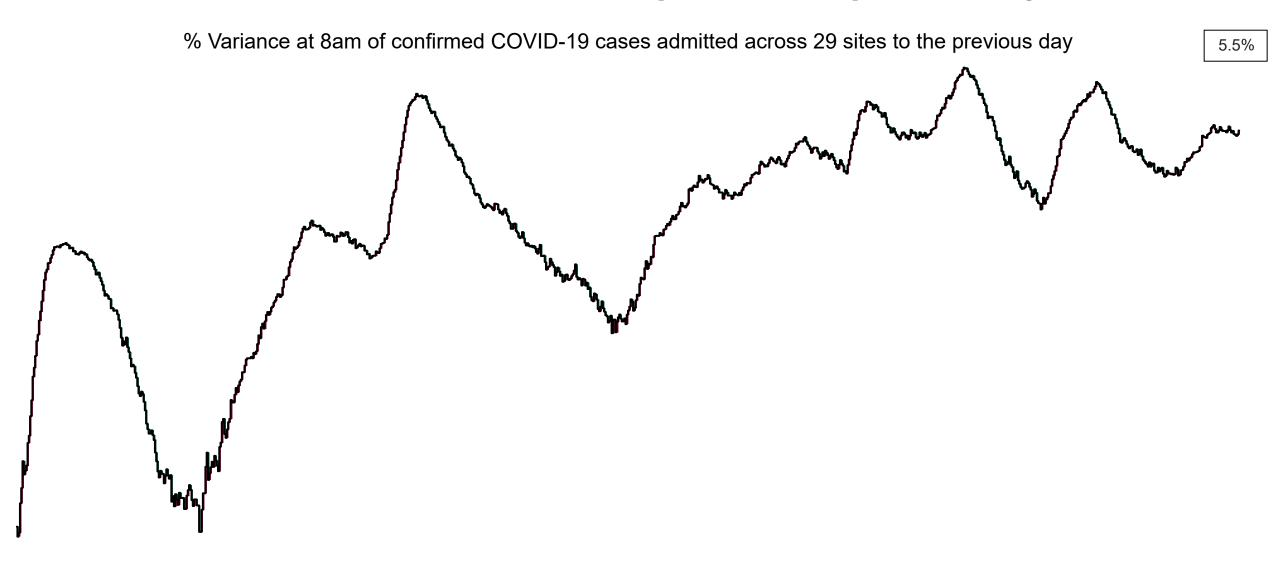


# Number of Confirmed COVID-19 Cases Admitted across 29 acute sites (including CHI)

Number of Confirmed COVID-19 Cases Admitted on Site at 0800hrs, 1400hrs and 2000hrs



## Percentage Variance at <u>8am</u> of Confirmed COVID-19 cases Admitted Across 29 sites compared to the previous day



Jul 2021

Jan 2022

Source: SBAR Portal

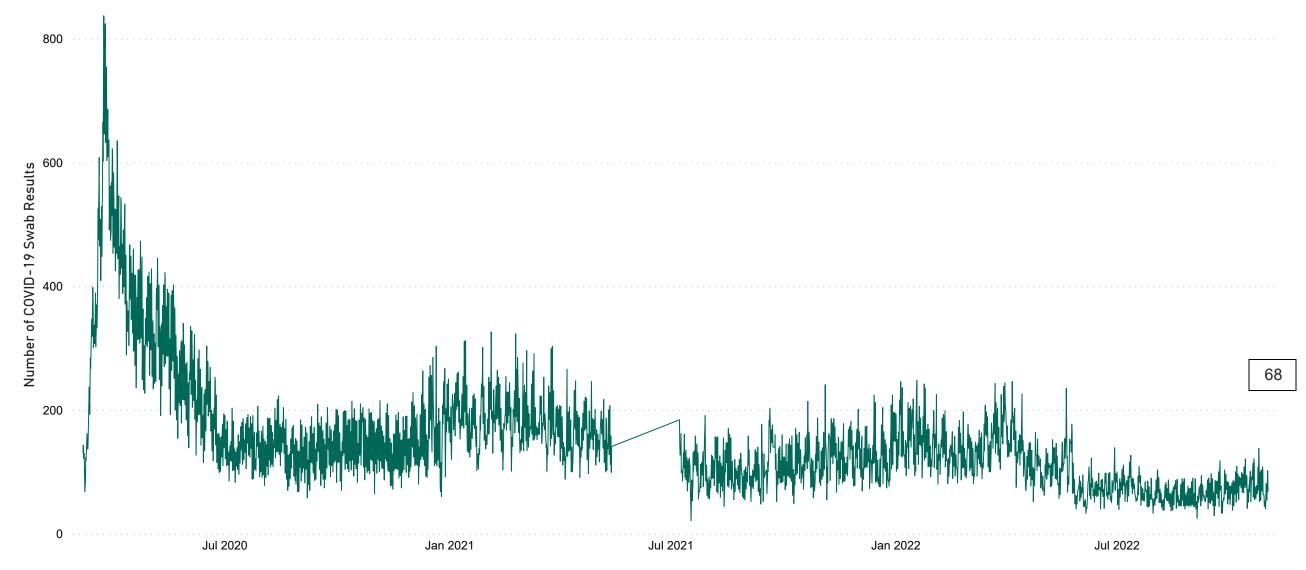
Jul 2020

Jan 2021

Jul 2022

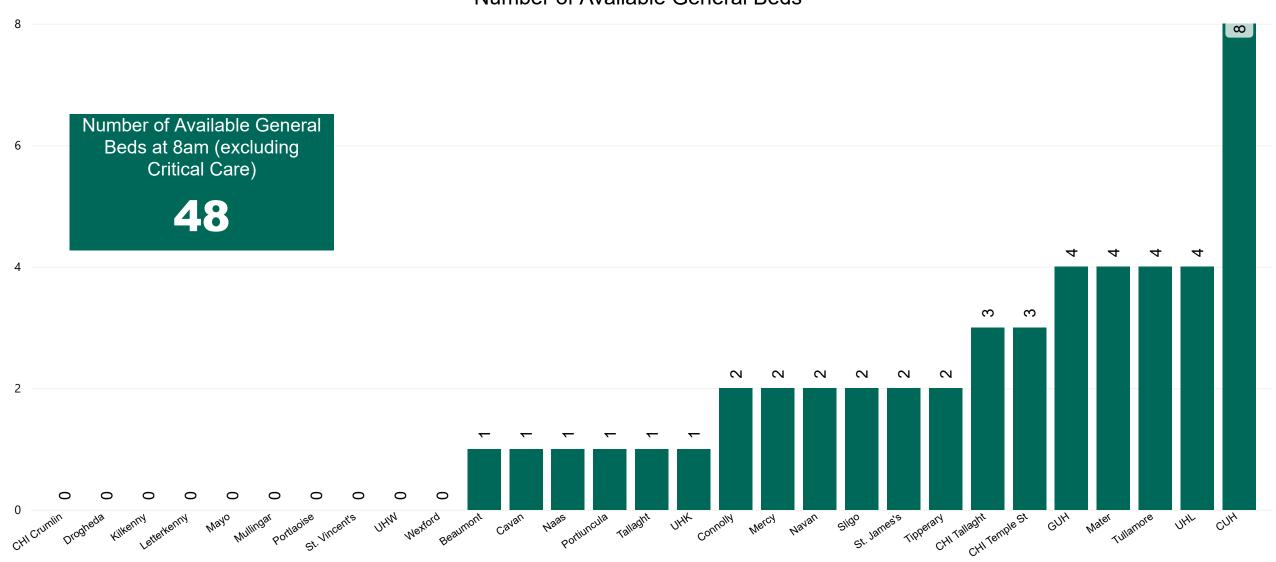
## Number of Suspected COVID-19 Swab Results Awaited Across 29 acute sites as at 01/11/2022

Number of COVID-19 Swab Results Awaited at 0800hrs, 1400hrs and 2000hrs



### Number of Available General Beds on 01/11/2022

#### Number of Available General Beds



#### Number of ICU/HDU Beds Available on 01/11/2022

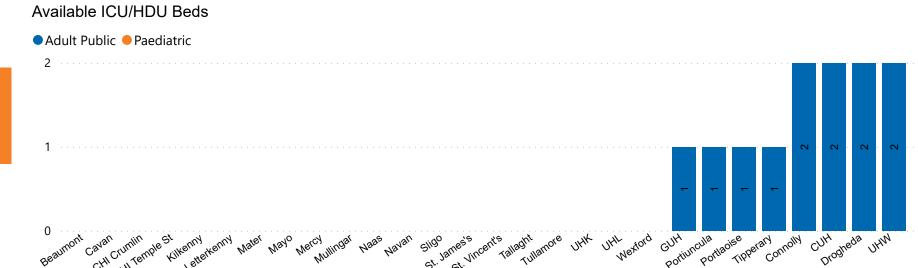
Number of Available ICU/HDU Beds at 10:30

Adult Public Beds Paeds Beds

12

0

\*Due to the dynamic nature of reporting, available beds may differ depending on capacity and reserved status at individual sites for critical care beds. Furthermore, some of the available beds may be specialist beds, not available for admission of general ICU patients.



#### **ADULT**

Total Adult ICU/HDU Beds Open & Staffed

279

Occupied Adult ICU/HDU Beds 275

(Including 14 COVID-19 patients)

Adult ICU/HDU Beds Reserved for Patients

20

#### **PAEDS**

Total Paeds ICU/HDU Beds Open & Staffed

31

Occupied Paeds ICU/HDU Beds 29

(Including 0 COVID-19 patients)

Paeds ICU/HDU Beds Reserved for Patients

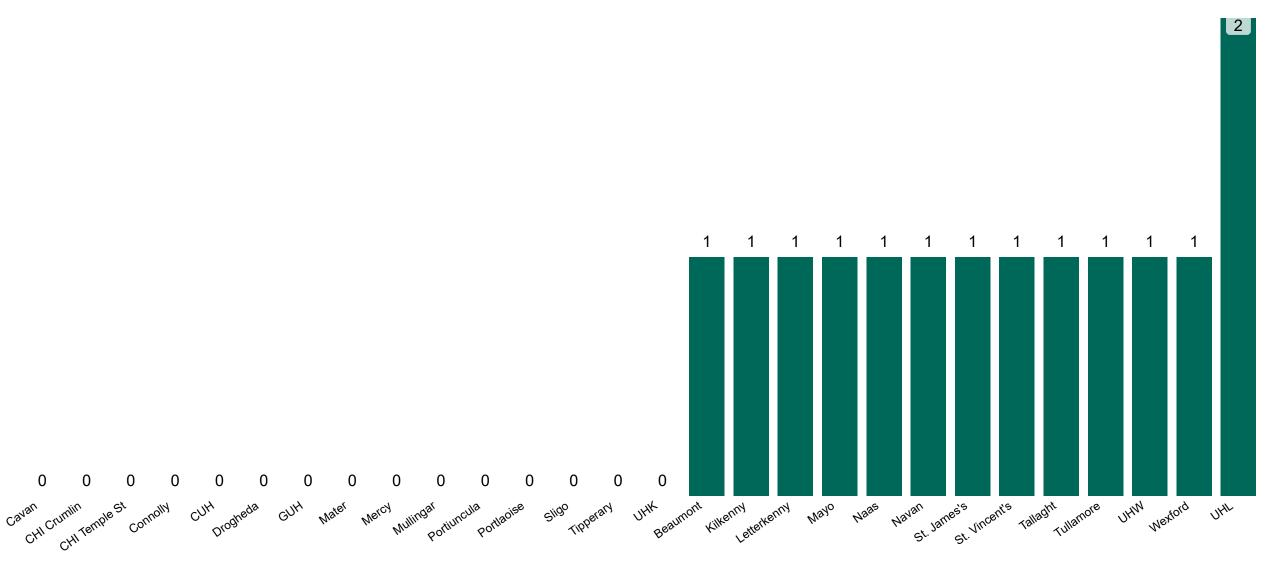
S

### ICU/HDU Summary as at 01/11/2022 10:30

New COVID-Confirmed Patients in ICU/HDU during previous 24 hrs – (8am to 8am) (n) COVID-Confirmed Patients in ICU/HDU **COVID-Confirmed Patients invasively ventilated** Total Number of Patients invasively ventilated Total Number of Patients in ICU/HDU 117 304

### **Confirmed COVID-19 Cases in ICU/HDU**

Confirmed COVID-19 Cases in ICU/HDU 01/11/2022



## **Confirmed COVID-19 Cases in ICU/HDU**

Confirmed COVID-19 Cases in ICU/HDU from 27/03/2020 to 01/11/2022



## **DOCUMENT ENDS**

