**COVID-19 Daily Operations Update Acute Hospitals** 

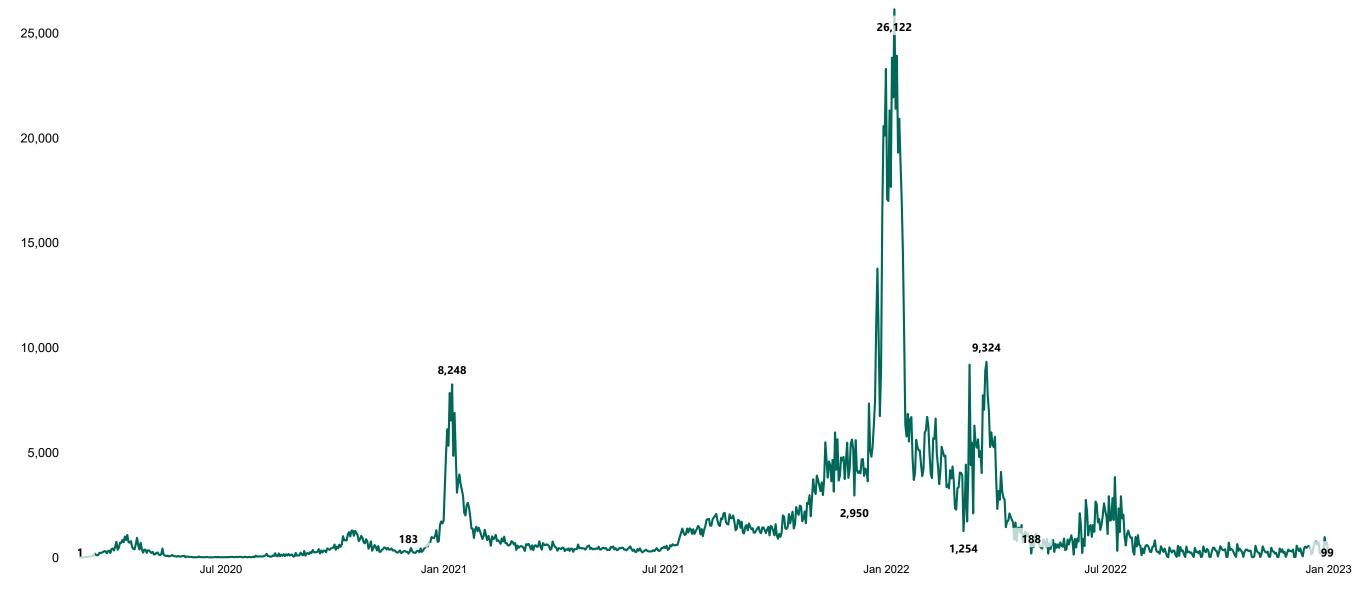
Performance Management and Improvement Unit

2000hrs Tuesday 10th January 2023



## New Confirmed COVID-19 Cases in the Republic of Ireland as at 03/01/2023

New Confirmed COVID-19 Cases in the Republic of Ireland as at 03/01/2023



## Confirmed Cases of COVID-19 in the Republic of Ireland as at 03/01/2023

Confirmed Cases of COVID-19 in the Republic of Ireland as at 03/01/2023 1,693,847 Number of Confirmed Cases of COVID-19 1,000,000 500,000

Jul 2021

Jan 2022

Jan 2021

Jul 2020

Jan 2023

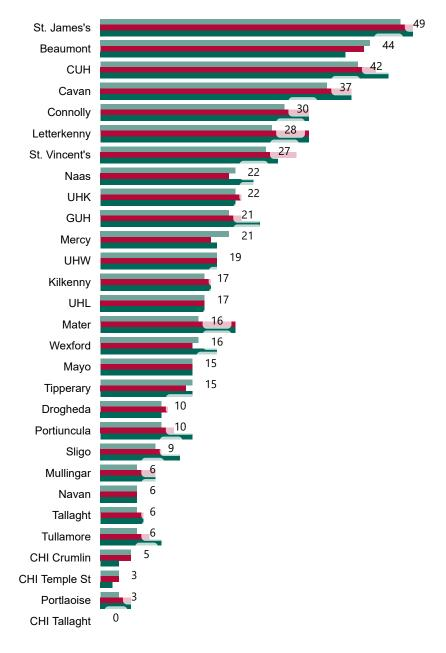
Jul 2022

# Geographical Spread of COVID-19 Confirmed Cases and Suspected Cases across Acute Hospital Sites as at 10/01/2023 20:00



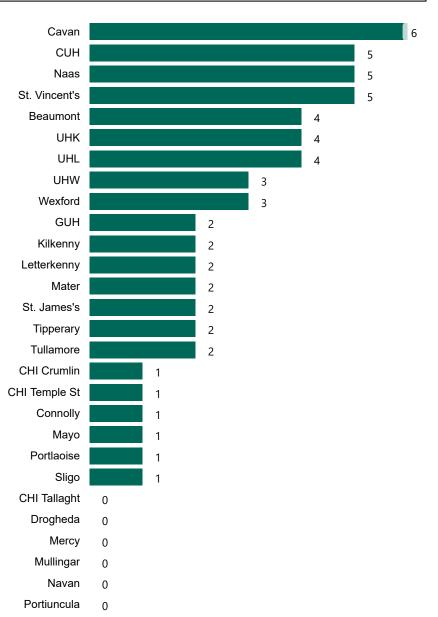
#### **Total Confirmed COVID-19 Cases**

8am	2pm	8pm
<b>573</b>	561	522



#### Total Confirmed COVID-19 Cases (Past 24 Hours)



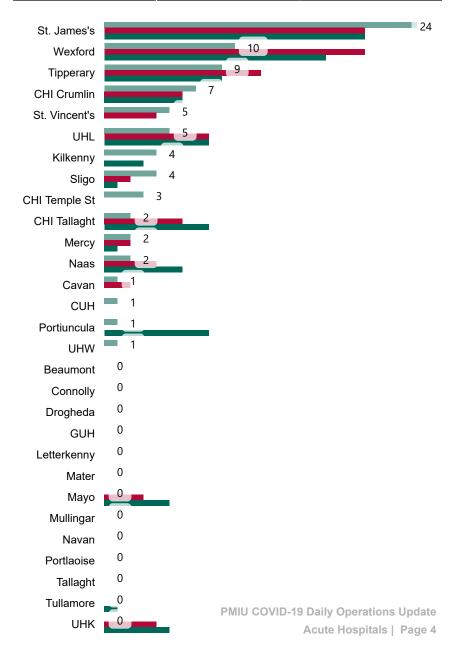


Tallaght

0

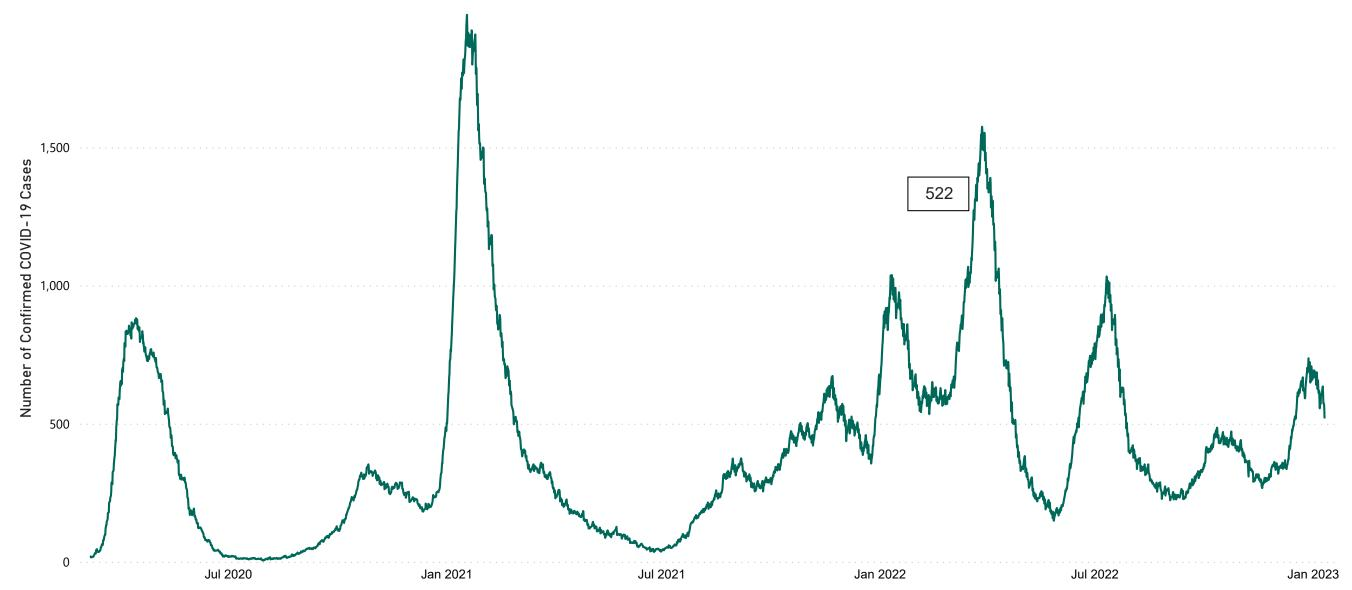
#### Current Number of COVID-19 Suspected Cases

8am	2pm	8pm
98	93	81

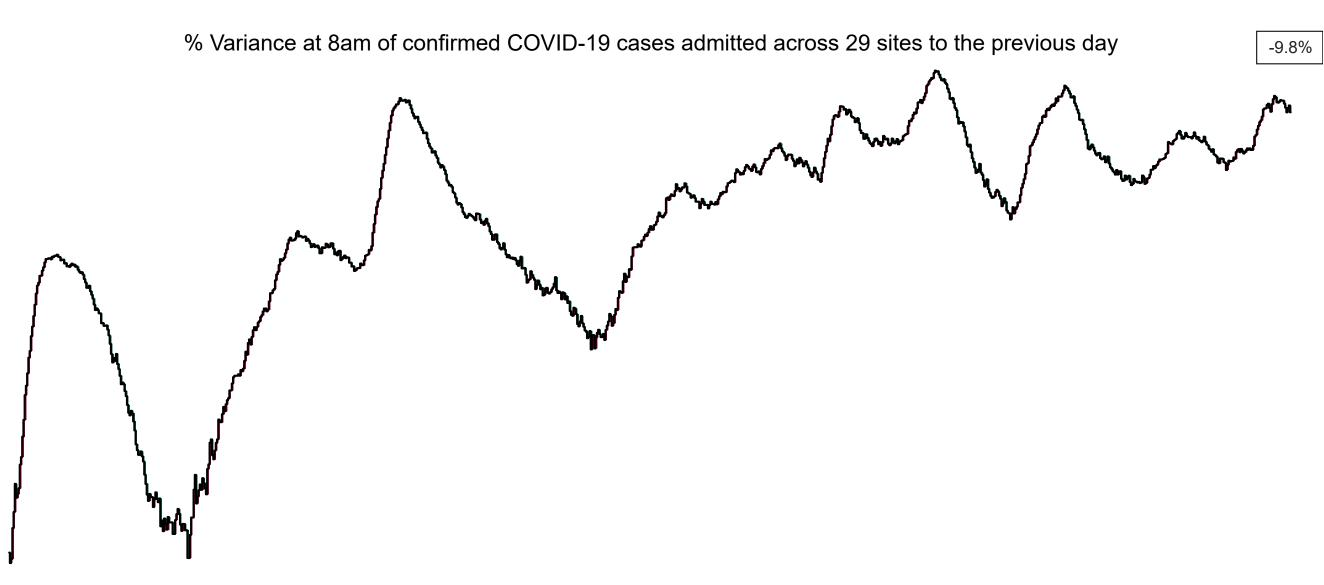


# Number of Confirmed COVID-19 Cases Admitted across 29 acute sites (including CHI)

Number of Confirmed COVID-19 Cases Admitted on Site at 0800hrs, 1400hrs and 2000hrs



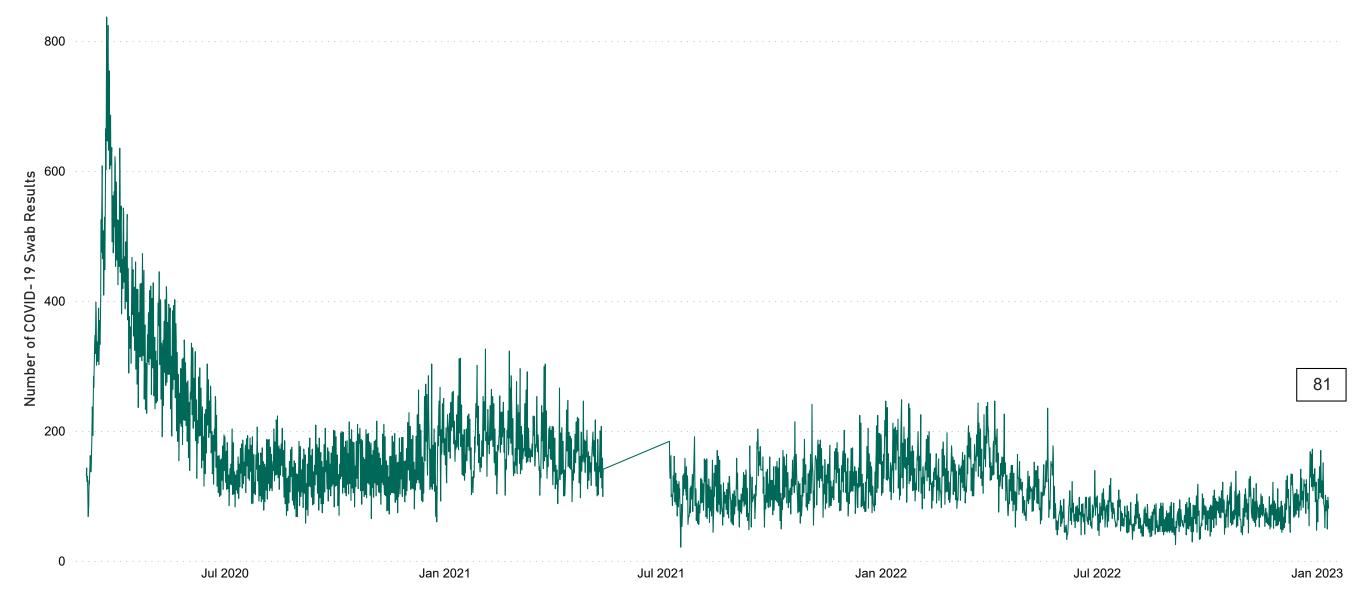
## Percentage Variance at <u>8am</u> of Confirmed COVID-19 cases Admitted Across 29 sites compared to the previous day



 Jul 2020
 Jan 2021
 Jul 2021
 Jan 2022
 Jul 2022
 Jul 2023

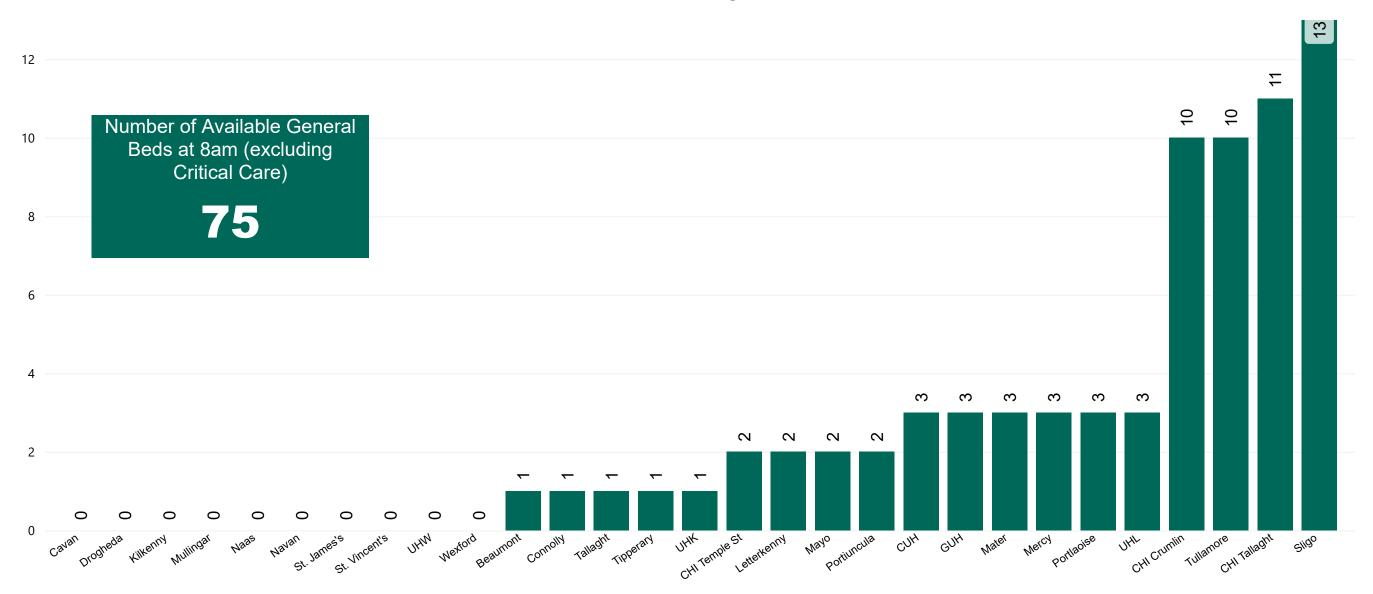
# Number of Suspected COVID-19 Swab Results Awaited Across 29 acute sites as at 10/01/2023

Number of COVID-19 Swab Results Awaited at 0800hrs, 1400hrs and 2000hrs



### Number of Available General Beds on 10/01/2023

#### Number of Available General Beds



### Number of ICU/HDU Beds Available on 10/01/2023

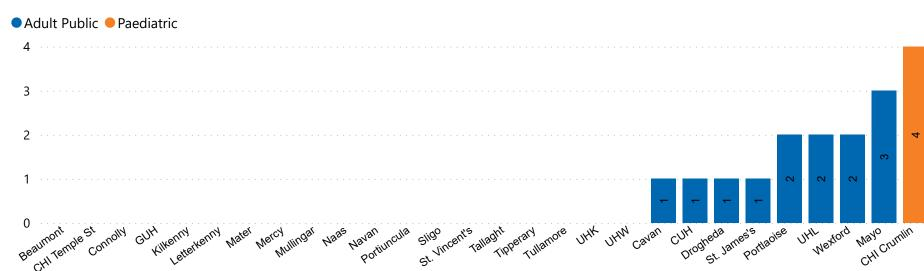
Number of Available ICU/HDU Beds at 10:30

Adult Public Beds Paeds Beds

13
4

\*Due to the dynamic nature of reporting, available beds may differ depending on capacity and reserved status at individual sites for critical care beds. Furthermore, some of the available beds may be specialist beds, not available for admission of general ICU patients.





#### **ADULT**

Total Adult ICU/HDU Beds Open & Staffed

285

Occupied Adult ICU/HDU Beds 289

(Including 34 COVID-19 patients)

Adult ICU/HDU Beds Reserved for Patients

14

#### **PAEDS**

Total Paeds ICU/HDU Beds Open & Staffed

30

Occupied Paeds ICU/HDU Beds
28

(Including 1 COVID-19 patients)

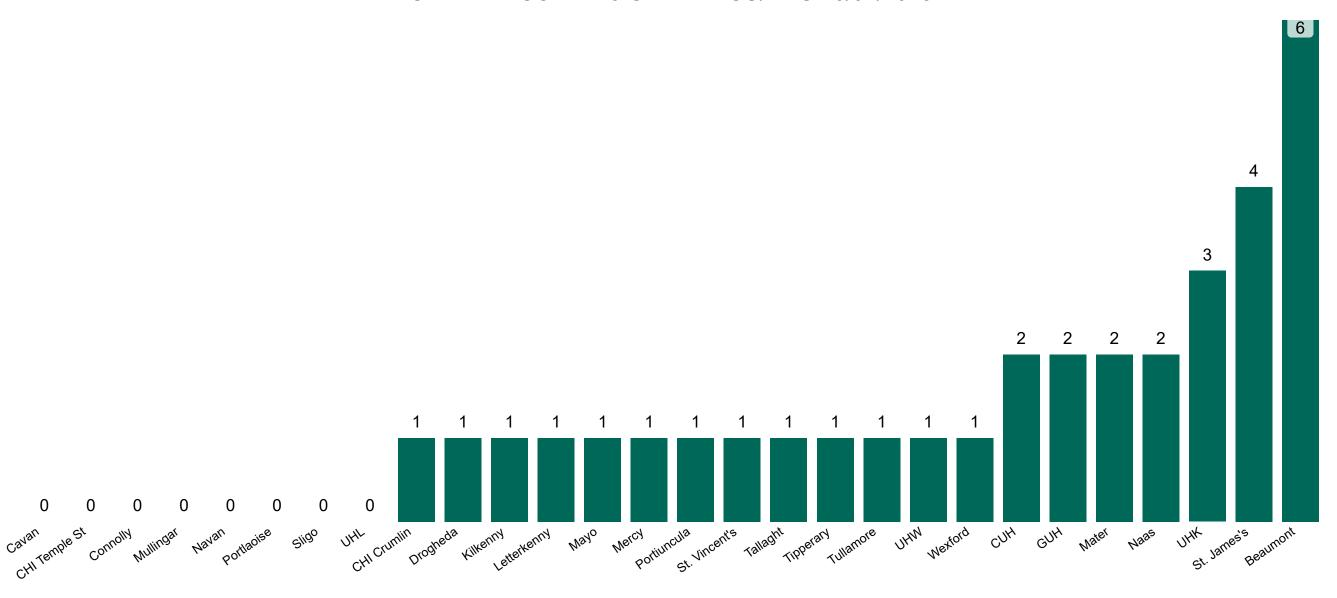
Paeds ICU/HDU Beds Reserved for Patients

## ICU/HDU Summary as at 10/01/2023 10:30

New COVID-Confirmed Patients in ICU/HDU during previous 24 hrs – (8am to 8am) (n)  2		
COVID-Confirmed Patients in ICU/HDU	COVID-Confirmed Patients invasively ventilated	
34	19	
Total Number of Patients in ICU/HDU	Total Number of Patients invasively ventilated	
317	151	

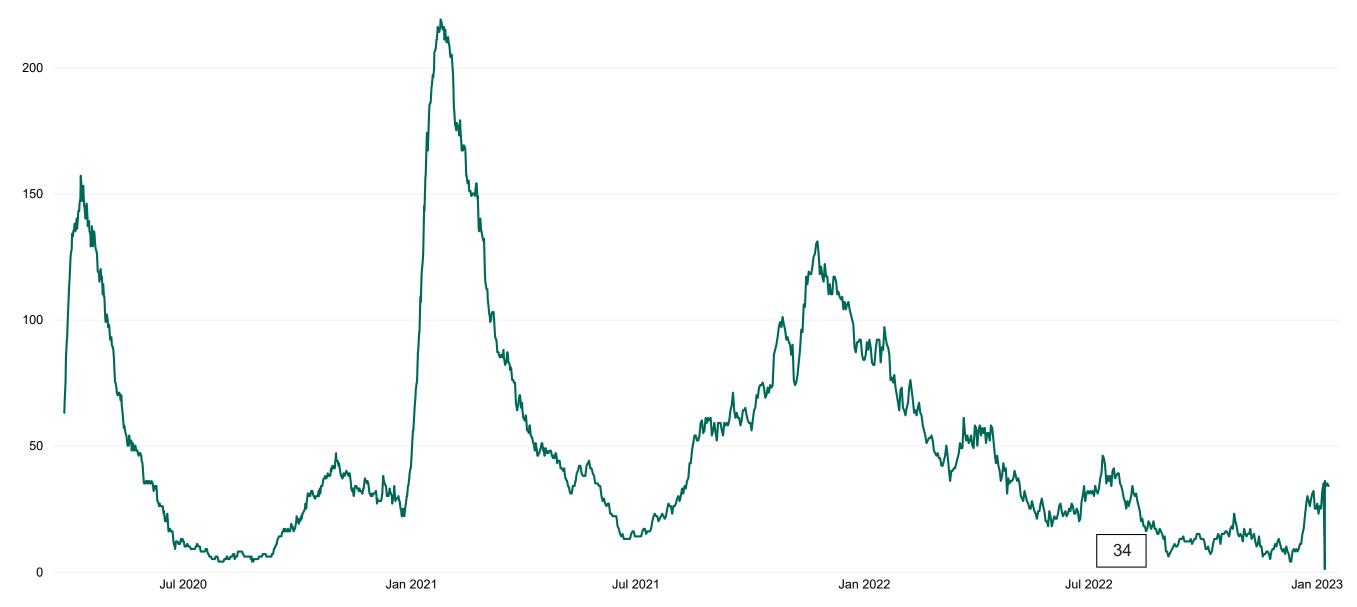
### **Confirmed COVID-19 Cases in ICU/HDU**

Confirmed COVID-19 Cases in ICU/HDU 10/01/2023



## **Confirmed COVID-19 Cases in ICU/HDU**

Confirmed COVID-19 Cases in ICU/HDU from 27/03/2020 to 10/01/2023



## DOCUMENT ENDS

