**COVID-19 Daily Operations Update Acute Hospitals** 

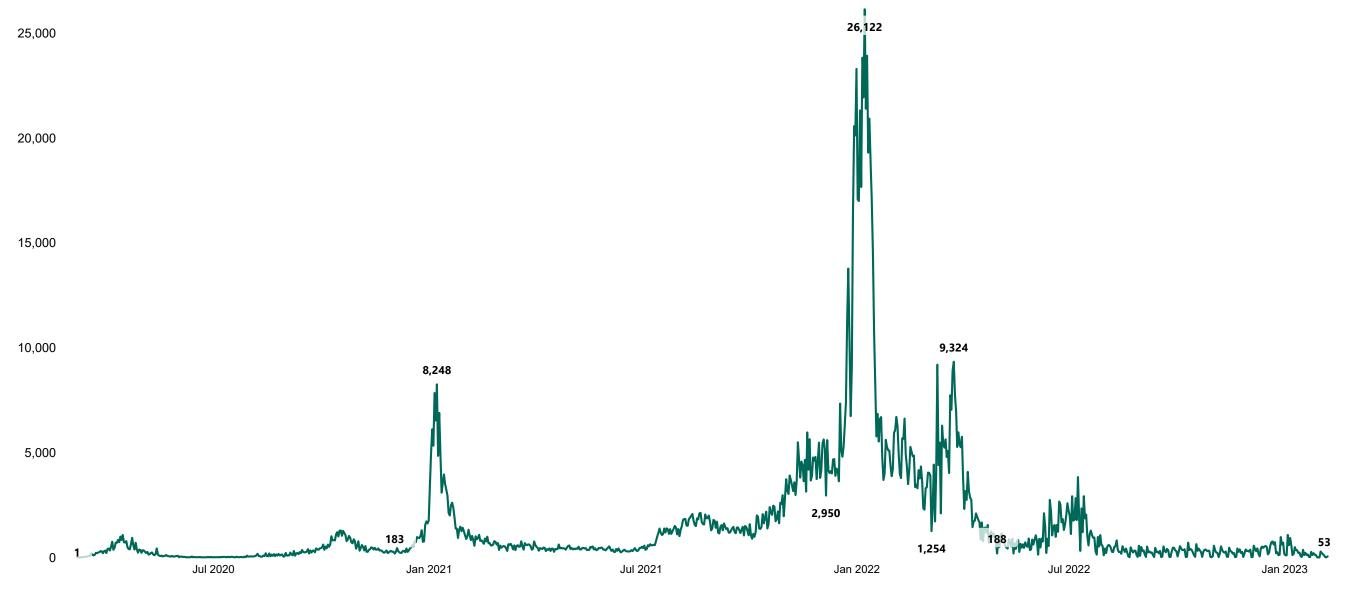
Performance Management and Improvement Unit

2000hrs Tuesday 14th February 2023



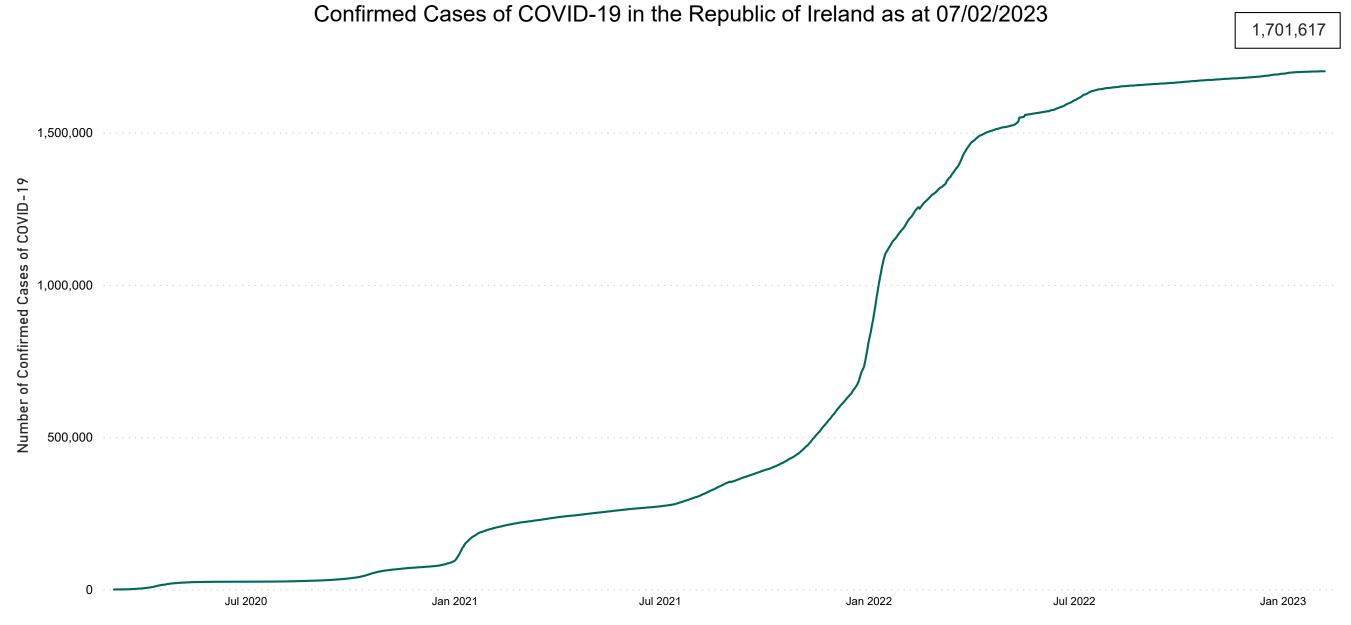
## New Confirmed COVID-19 Cases in the Republic of Ireland as at 07/02/2023

New Confirmed COVID-19 Cases in the Republic of Ireland as at 07/02/2023



**Source:** Department of Health 2020, < https://www.gov.ie/en/news/7e0924-latest-updates-on-covid-19-coronavirus/> up to 05/09/21 and from <a href="https://covid19ireland-geohive.hub.arcgis.com/">https://covid19ireland-geohive.hub.arcgis.com/</a>> thereafter

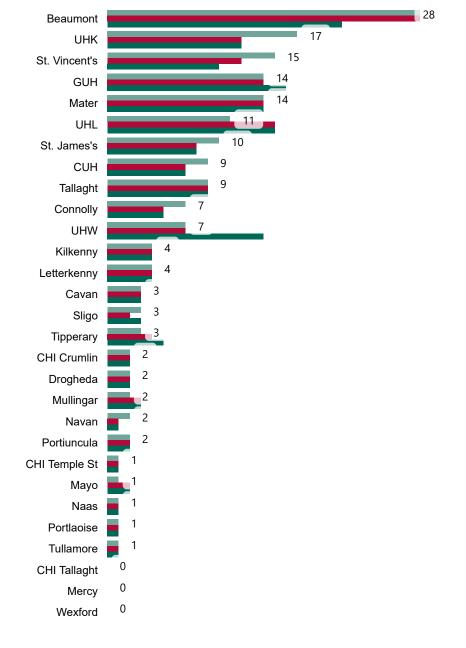
## Confirmed Cases of COVID-19 in the Republic of Ireland as at 07/02/2023



**Source:** Department of Health 2020, < https://www.gov.ie/en/news/7e0924-latest-updates-on-covid-19-coronavirus/> up to 14/05/21 and from <https://covid19ireland-geohive.hub.arcgis.com/> thereafter

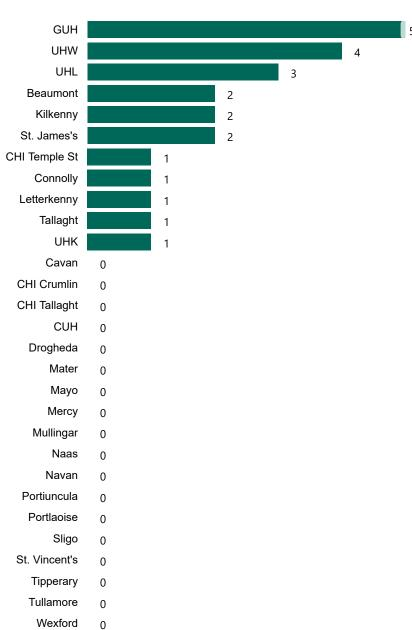
#### Total Confirmed COVID-19 Cases

8am	2pm	8pm
166	164	173



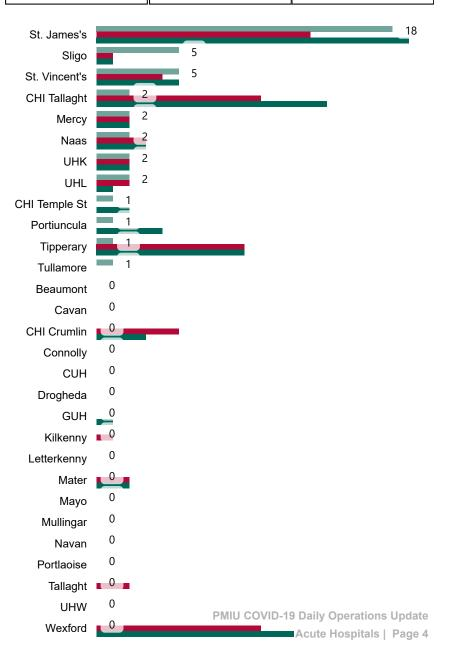
#### Total Confirmed COVID-19 Cases (Past 24 Hours)





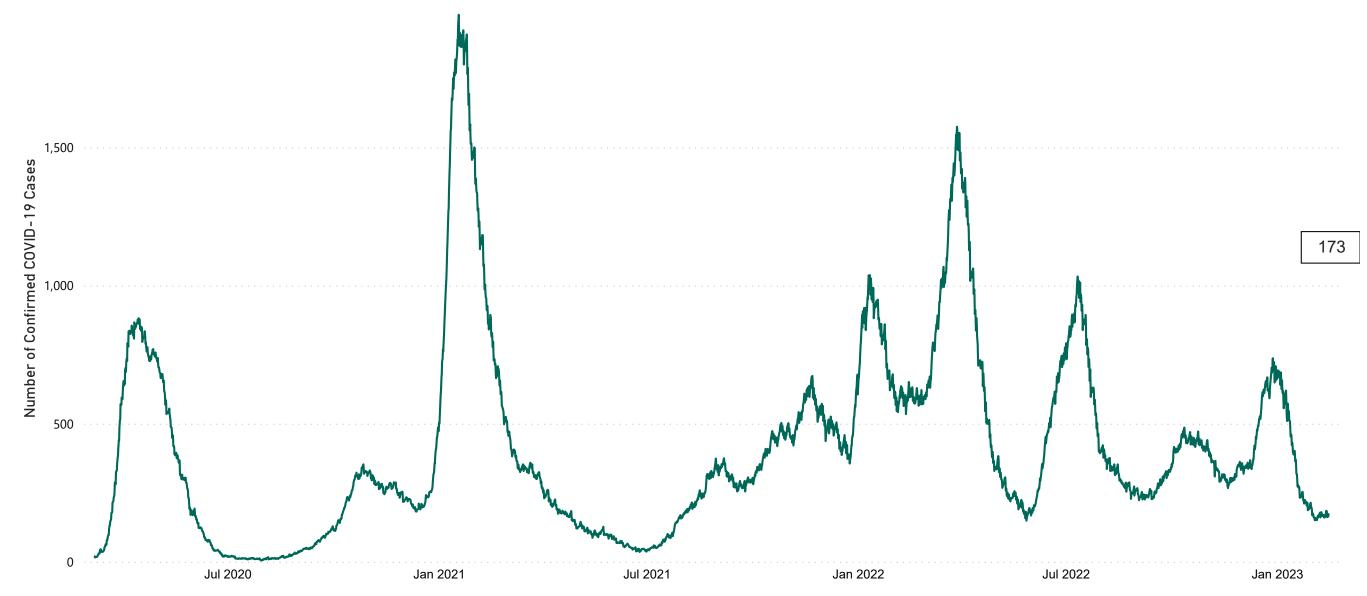
#### Current Number of COVID-19 Suspected Cases

8am	2pm	8pm
80	66	42



# Number of Confirmed COVID-19 Cases Admitted across 29 acute sites (including CHI)

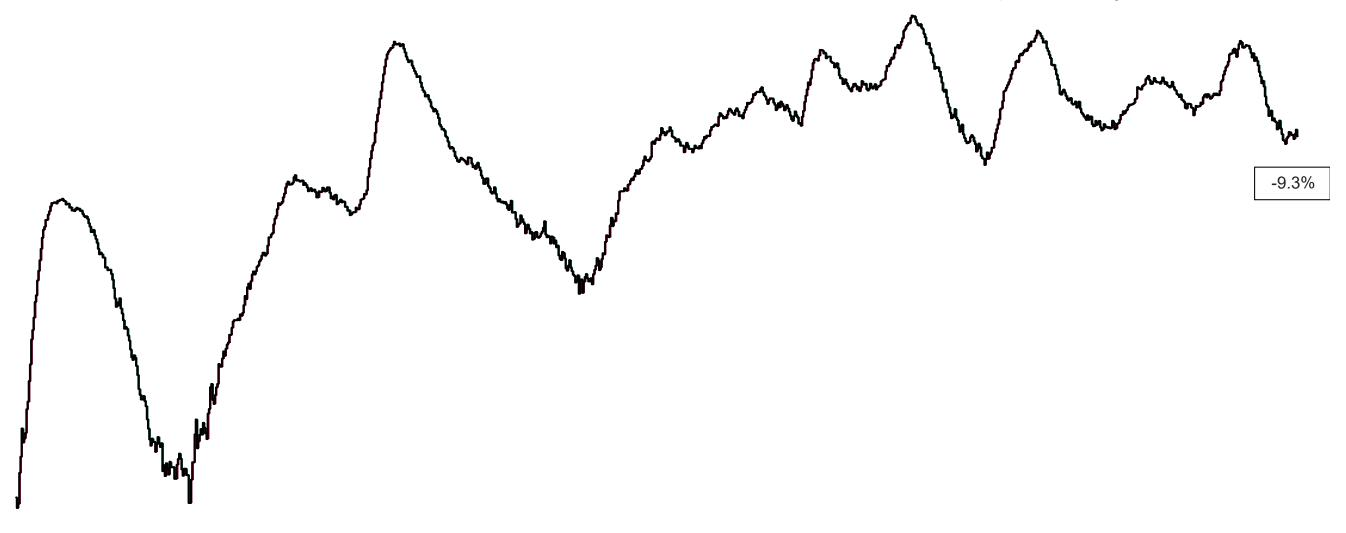
Number of Confirmed COVID-19 Cases Admitted on Site at 0800hrs, 1400hrs and 2000hrs



Source: SBAR Portal

## Percentage Variance at <u>8am</u> of Confirmed COVID-19 cases Admitted Across 29 sites compared to the previous day

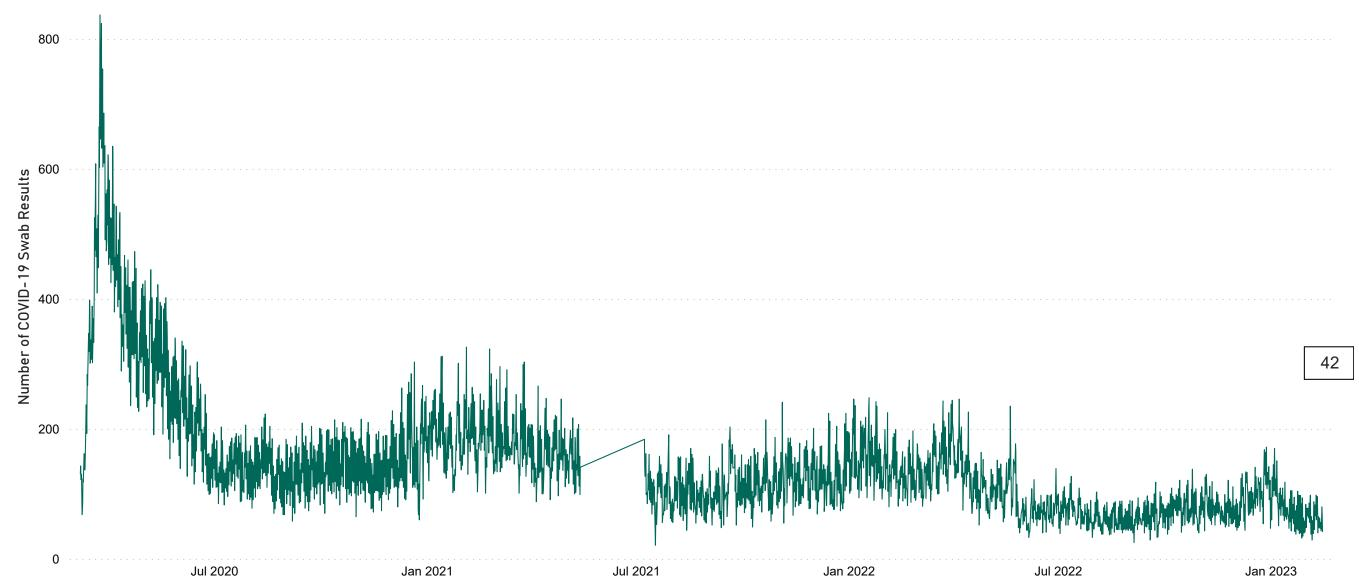
% Variance at 8am of confirmed COVID-19 cases admitted across 29 sites to the previous day



 Jul 2020
 Jan 2021
 Jul 2021
 Jan 2022
 Jul 2022
 Jul 2023

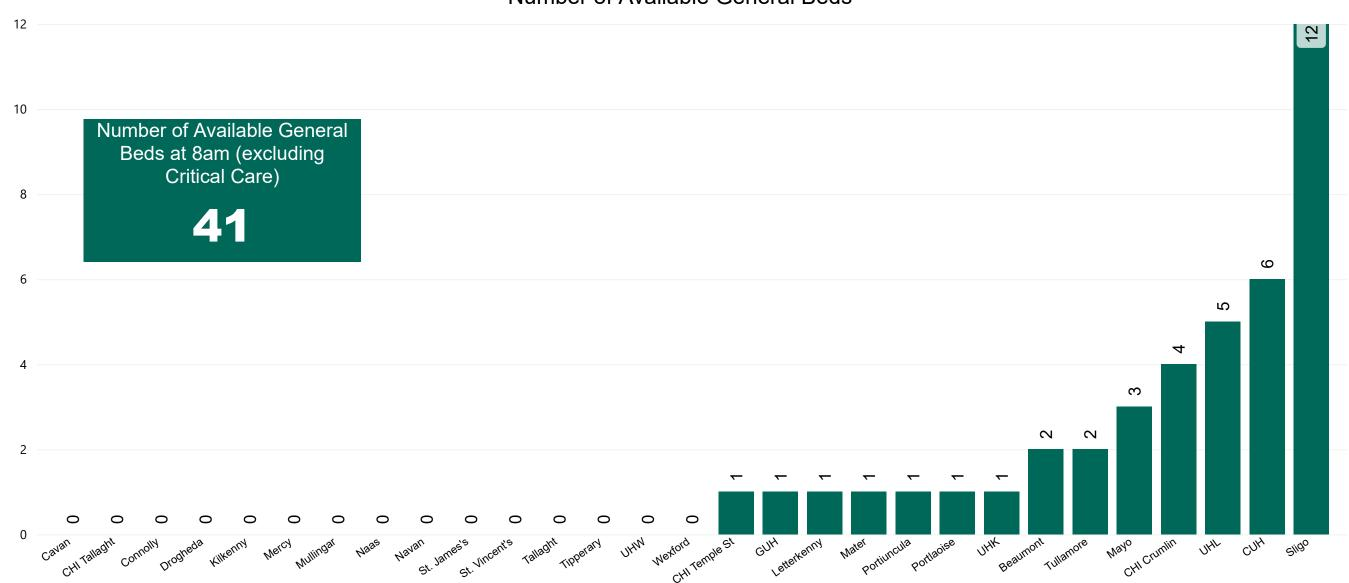
# Number of Suspected COVID-19 Swab Results Awaited Across 29 acute sites as at 14/02/2023

Number of COVID-19 Swab Results Awaited at 0800hrs, 1400hrs and 2000hrs



### Number of Available General Beds on 14/02/2023

#### Number of Available General Beds



### Number of ICU/HDU Beds Available on 14/02/2023

Number of Available ICU/HDU Beds at 10:30

Adult Public Beds

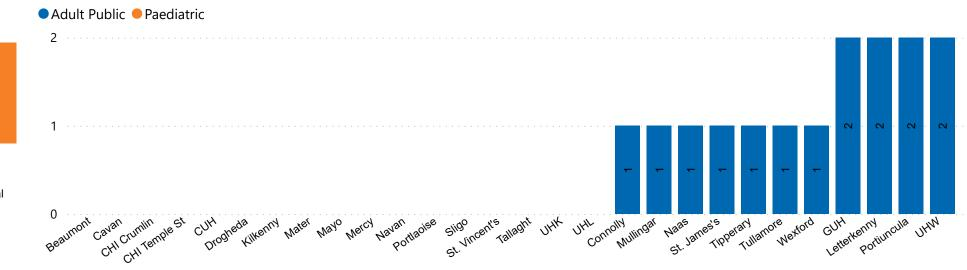
Paeds Beds

15

0

\*Due to the dynamic nature of reporting, available beds may differ depending on capacity and reserved status at individual sites for critical care beds. Furthermore, some of the available beds may be specialist beds, not available for admission of general ICU patients.





#### **ADULT**

Total Adult ICU/HDU Beds Open & Staffed

278

Occupied Adult ICU/HDU Beds 280

(Including 17 COVID-19 patients)

Adult ICU/HDU Beds Reserved for Patients

23

#### **PAEDS**

Total Paeds ICU/HDU Beds Open & Staffed

29

Occupied Paeds ICU/HDU Beds
28

(Including 0 COVID-19 patients)

Paeds ICU/HDU Beds Reserved for Patients

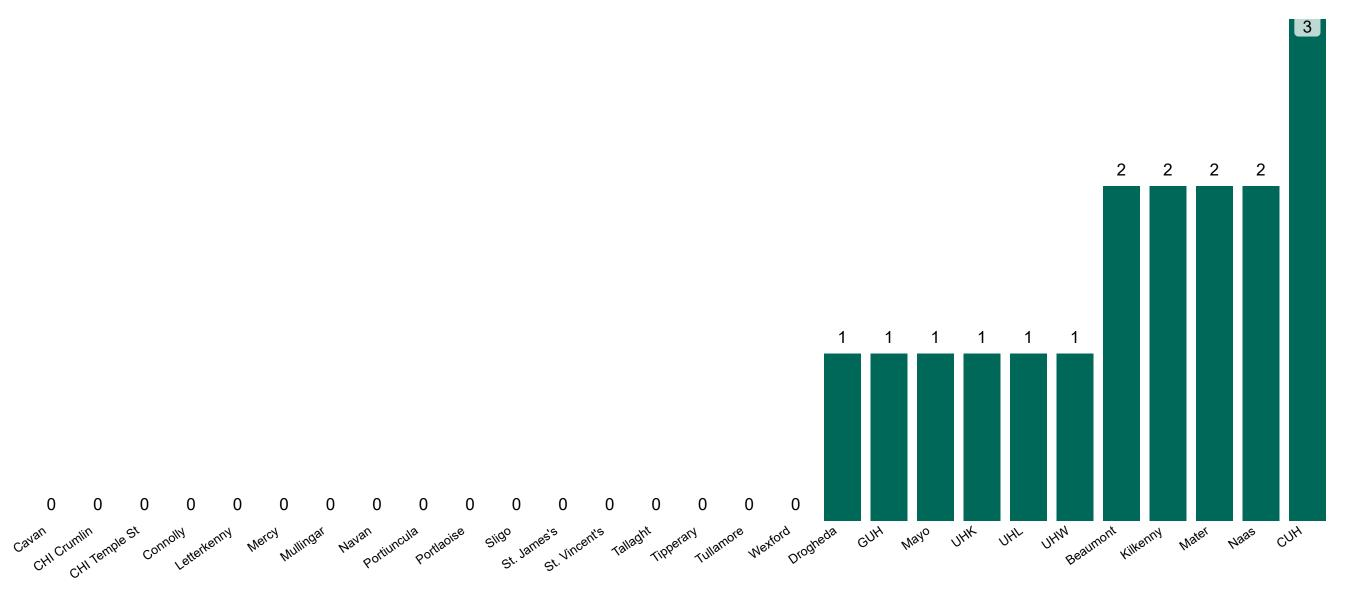
4

## ICU/HDU Summary as at 14/02/2023 10:30

New COVID-Confirmed Patients in ICU/HDU during previous 24 hrs – (8am to 8am) (n)		
COVID-Confirmed Patients in ICU/HDU  17	COVID-Confirmed Patients invasively ventilated  10	
Total Number of Patients in ICU/HDU  308	Total Number of Patients invasively ventilated $126$	

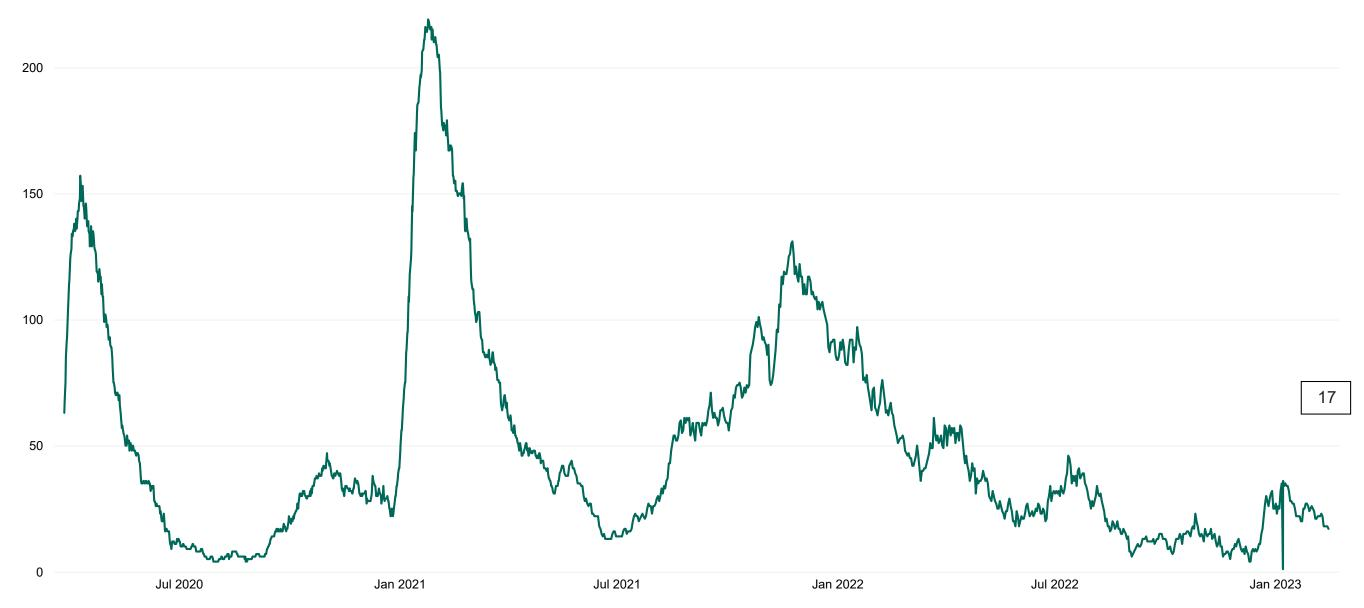
## **Confirmed COVID-19 Cases in ICU/HDU**

Confirmed COVID-19 Cases in ICU/HDU 14/02/2023



## **Confirmed COVID-19 Cases in ICU/HDU**

Confirmed COVID-19 Cases in ICU/HDU from 27/03/2020 to 14/02/2023



# DOCUMENT ENDS

