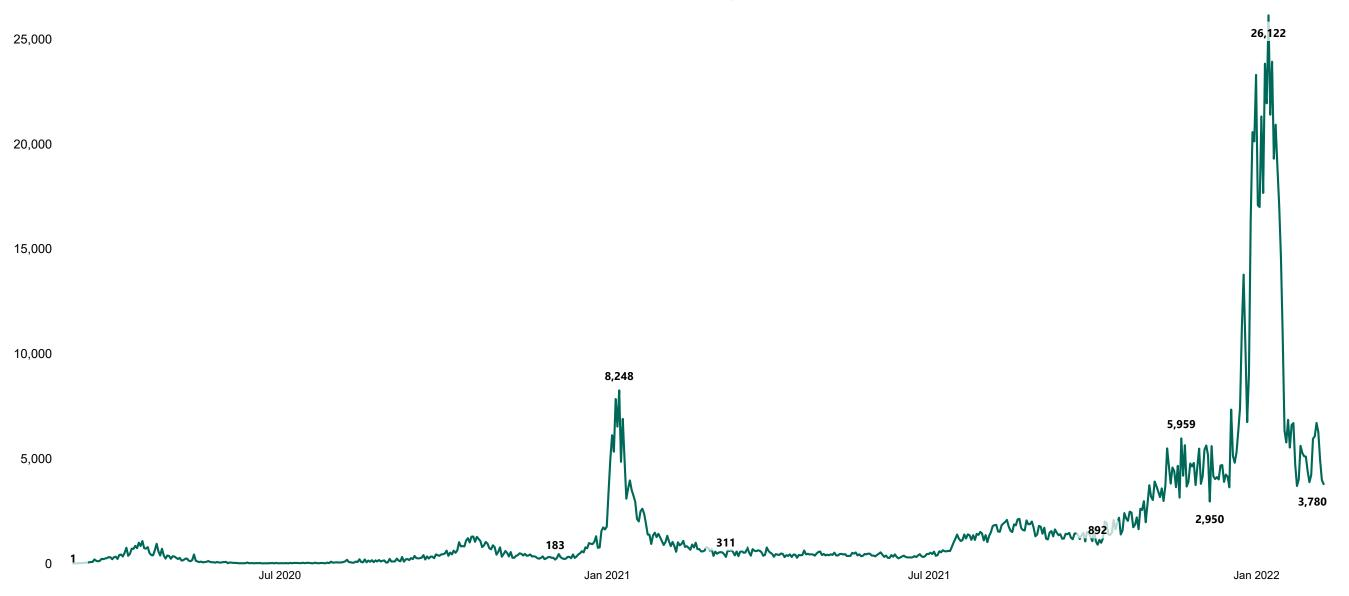
**COVID-19 Daily Operations Update Acute Hospitals** 

Performance Management and Improvement Unit

2000hrs Tuesday 08th February 2022

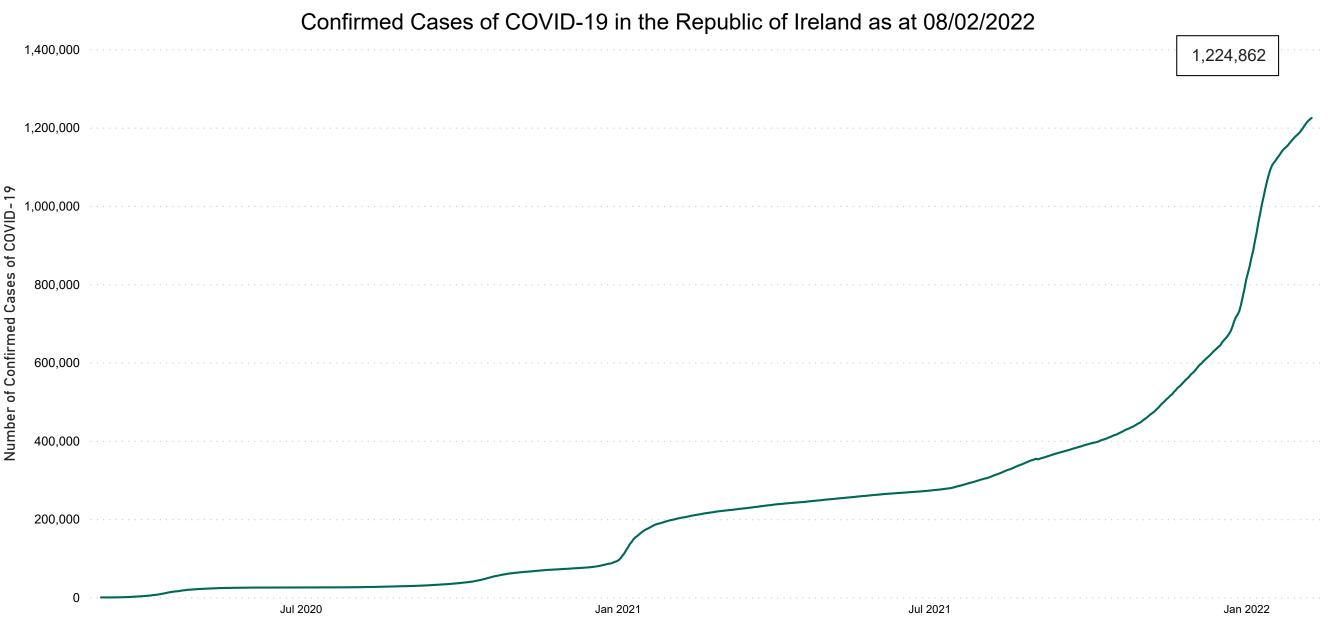
## New Confirmed COVID-19 Cases in the Republic of Ireland as at 08/02/2022

New Confirmed COVID-19 Cases in the Republic of Ireland as at 08/02/2022



**Source:** Department of Health 2020, < https://www.gov.ie/en/news/7e0924-latest-updates-on-covid-19-coronavirus/> up to 05/09/21 and from <https://covid19ireland-geohive.hub.arcgis.com/> thereafter

## **Confirmed Cases of COVID-19 in the Republic of Ireland as at 08/02/2022**



**Source:** Department of Health 2020, < https://www.gov.ie/en/news/7e0924-latest-updates-on-covid-19-coronavirus/> up to 14/05/21 and from <https://covid19ireland-geohive.hub.arcgis.com/> thereafter

# Geographical Spread of COVID-19 Confirmed Cases and Suspected Cases across Acute Hospital Sites as at 08/02/2022 20:00



#### Current Number of COVID-19 Suspected Cases

8am	2pm	8pm
199	172	127
 St. James's		89

4

4

3

3

2

2

2

1

0

0

0

0

0

0

0

0

0

Tipperary

Wexford

Mayo

Naas

Mater

Beaumont

Cavan

CHI Tallaght

Connolly **I** 

GUH 🛯 <sup>0</sup>

CHI Temple St 💵 0

Drogheda

Kilkenny

Mercy

Portiuncula

Portlaoise

Tullamore I 0

UHK 🔒 <sup>0</sup>

Navan

Letterkenny

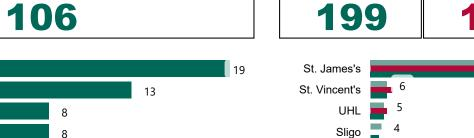
Tallaght 1

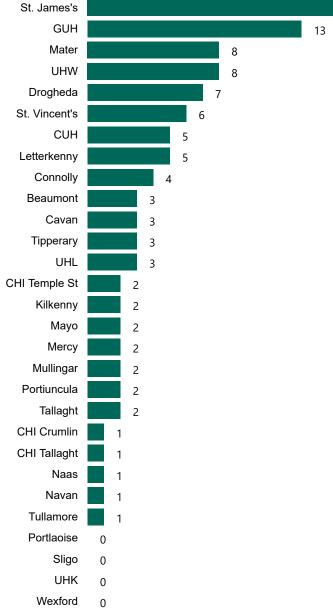
UHW

CUH 1

CHI Crumlin

Mullingar



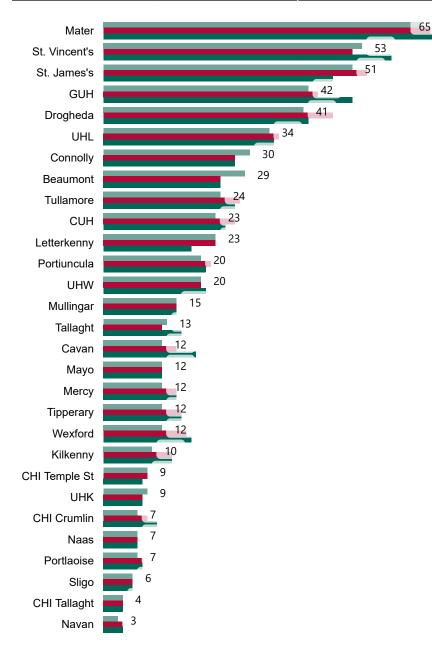


Total Confirmed COVID-19 Cases (Past 24 Hours)

8am



8am	2pm	8pm
646	641	605



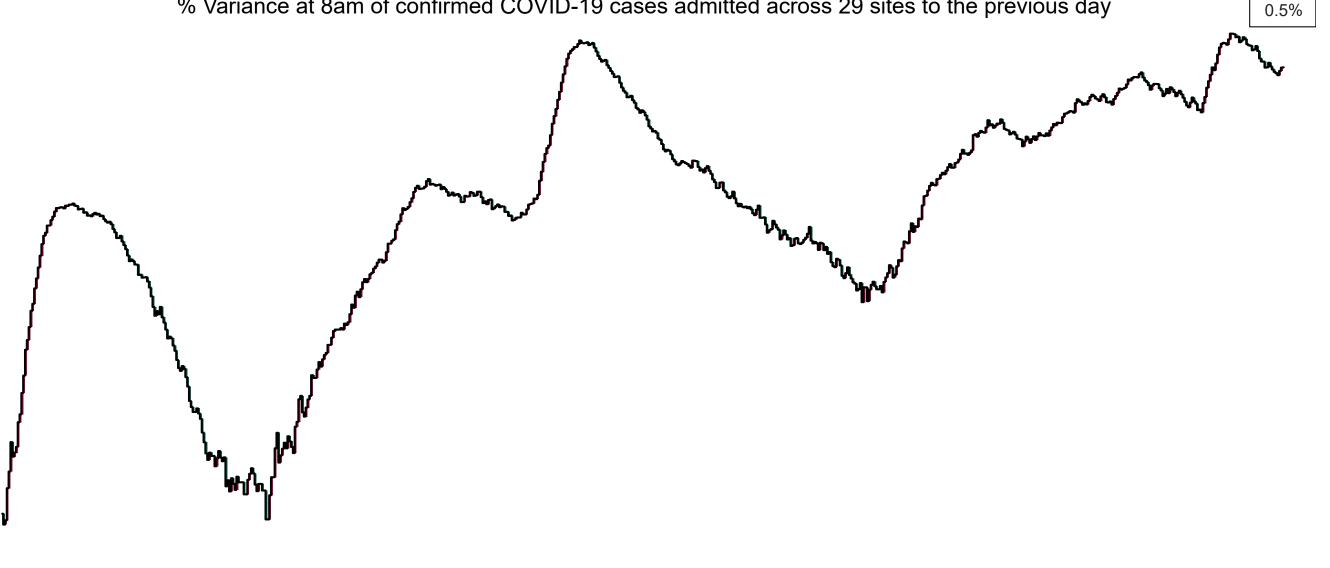
PMIU COVID-19 Daily Operations Update Acute Hospitals | Page 4

# Number of Confirmed COVID-19 Cases Admitted across 29 acute sites (including CHI)

Number of Confirmed COVID-19 Cases Admitted on Site at 0800hrs, 1400hrs and 2000hrs 2.000 .500 Cases 6 Number of Confirmed COVID-1 605 1,000 500 0 Jul 2020 Jul 2021 Jan 2021 Jan 2022

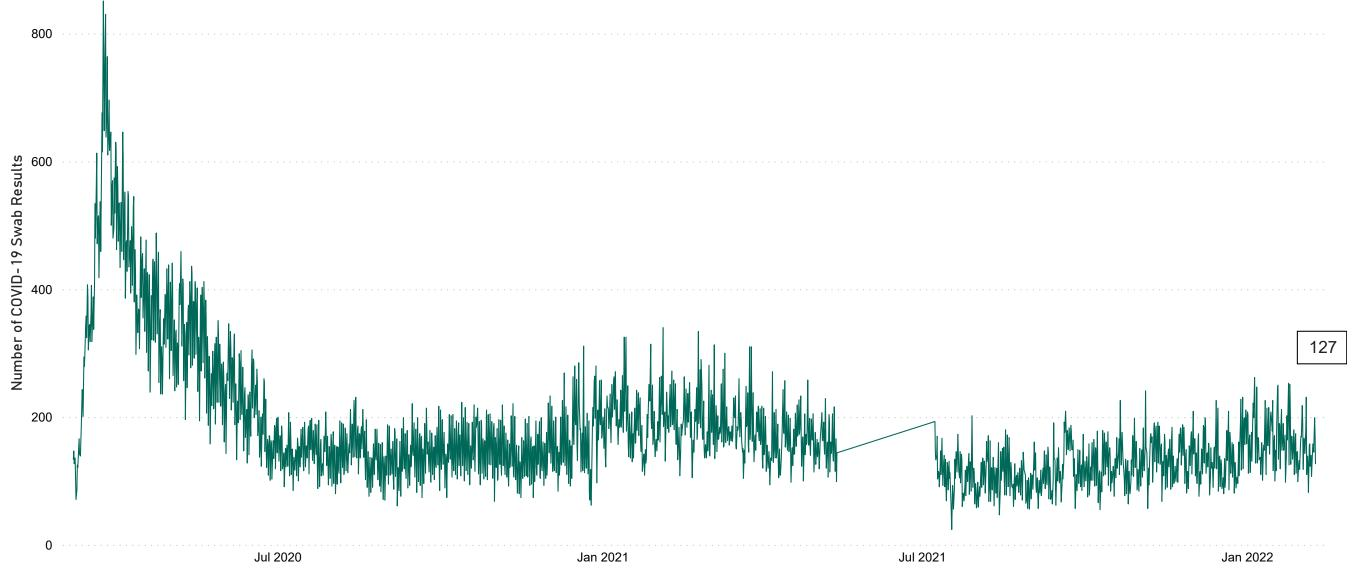
# Percentage Variance at <u>8am</u> of Confirmed COVID-19 cases Admitted Across 29 sites compared to the previous day

% Variance at 8am of confirmed COVID-19 cases admitted across 29 sites to the previous day



# Number of Suspected COVID-19 Swab Results Awaited Across 29 acute sites as at 08/02/2022

Number of COVID-19 Swab Results Awaited at 0800hrs, 1400hrs and 2000hrs

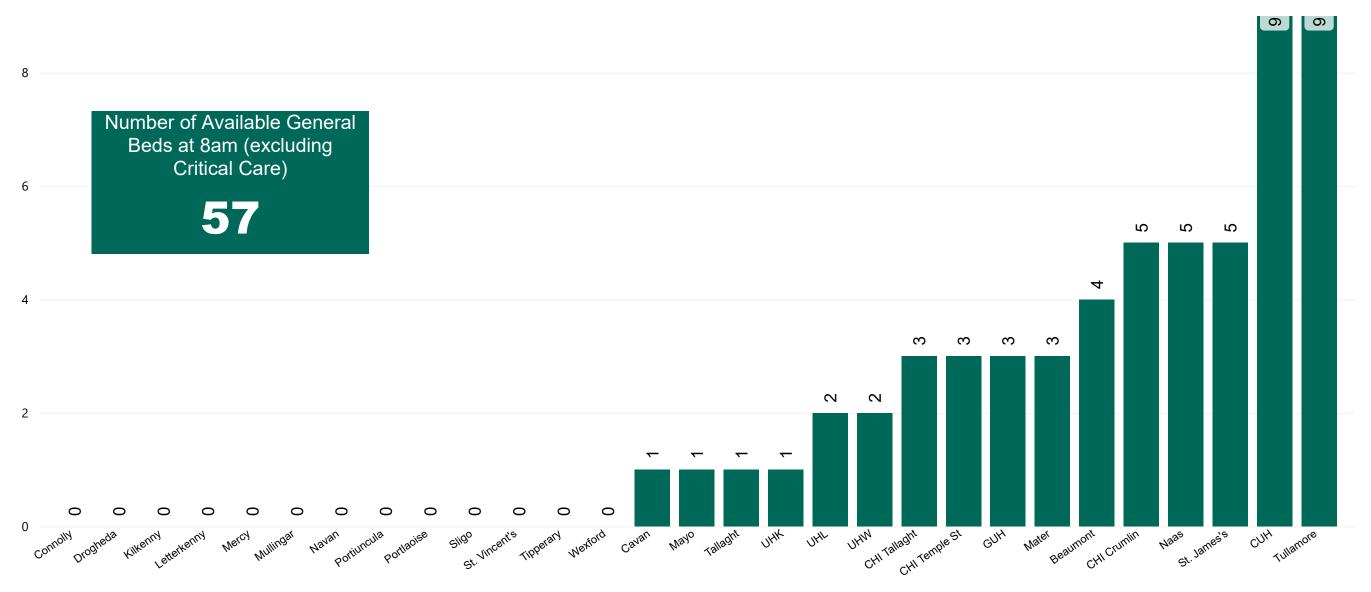


Source: SBAR Portal Note: There is no suspected C-19 data available from 14/05/2021 to 07/07/2021 due to the impacts of the cyber-attack.

PMIU COVID-19 Daily Operations Update Acute Hospitals | Page 7

### Number of Available General Beds on 08/02/2022

Number of Available General Beds

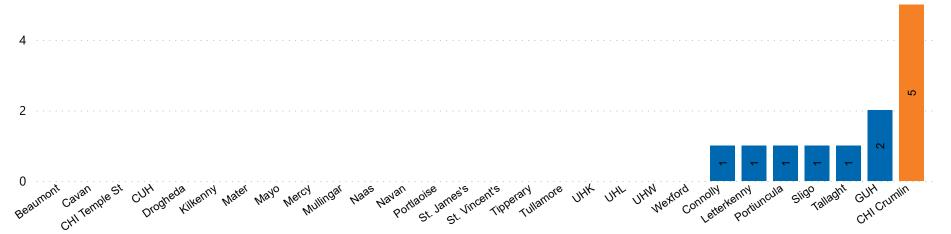


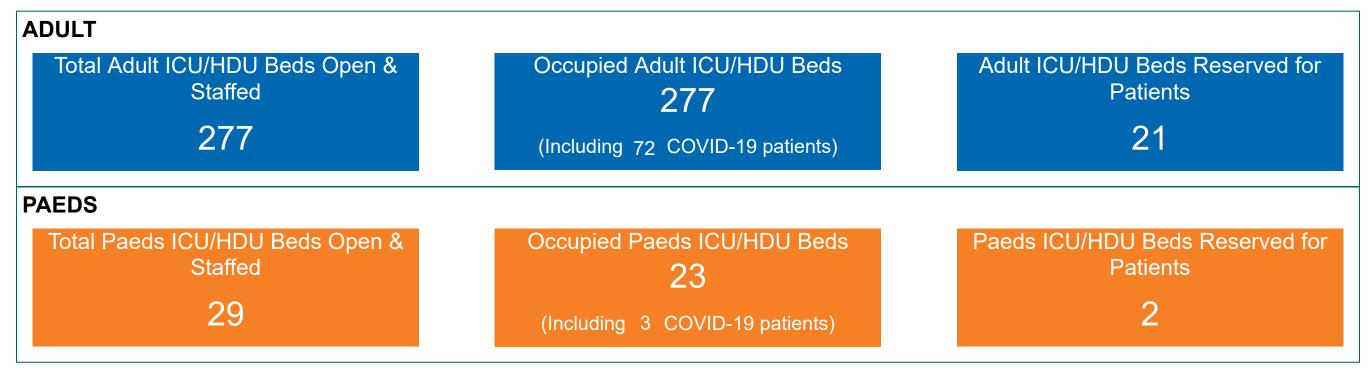
## Number of ICU/HDU Beds Available on 08/02/2022



\*Due to the dynamic nature of reporting, available beds may differ depending on capacity and reserved status at individual sites for critical care beds. Furthermore, some of the available beds may be specialist beds, not available for admission of general ICU patients. Available ICU/HDU Beds

Adult Public Paediatric

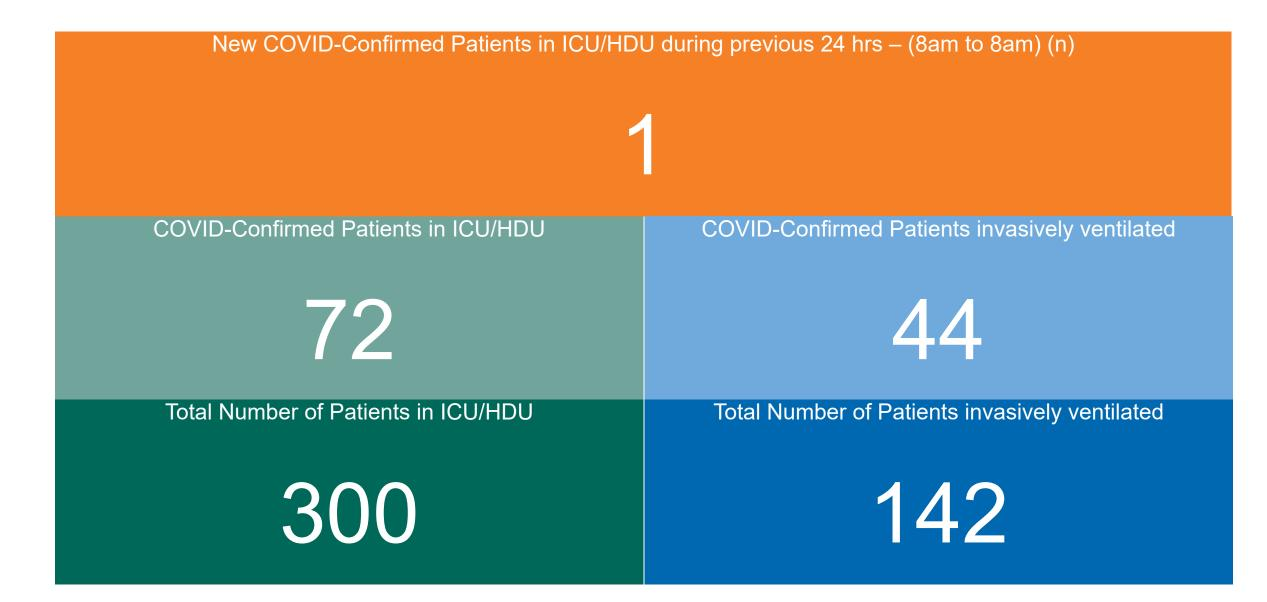




Sources: (Critical Care Bed Vacancies) - ICU Bed Information System (National Office of Clinical Audit (NOCA))

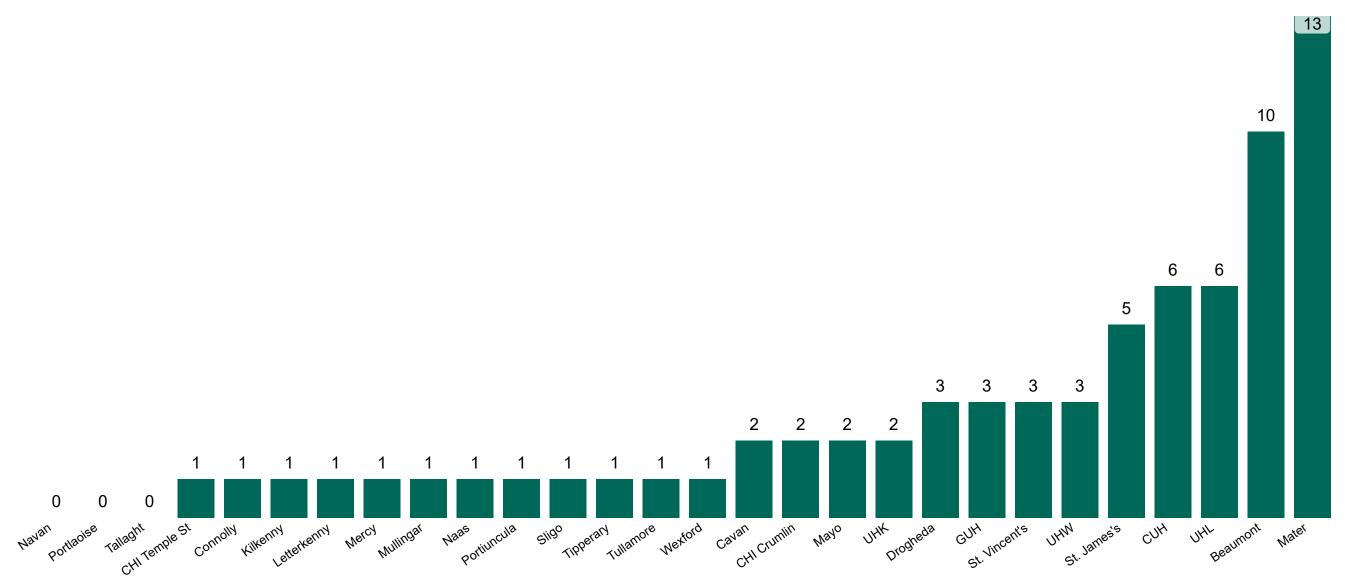
PMIU COVID-19 Daily Operations Update Acute Hospitals | Page 9

## ICU/HDU Summary as at 08/02/2022 10:30

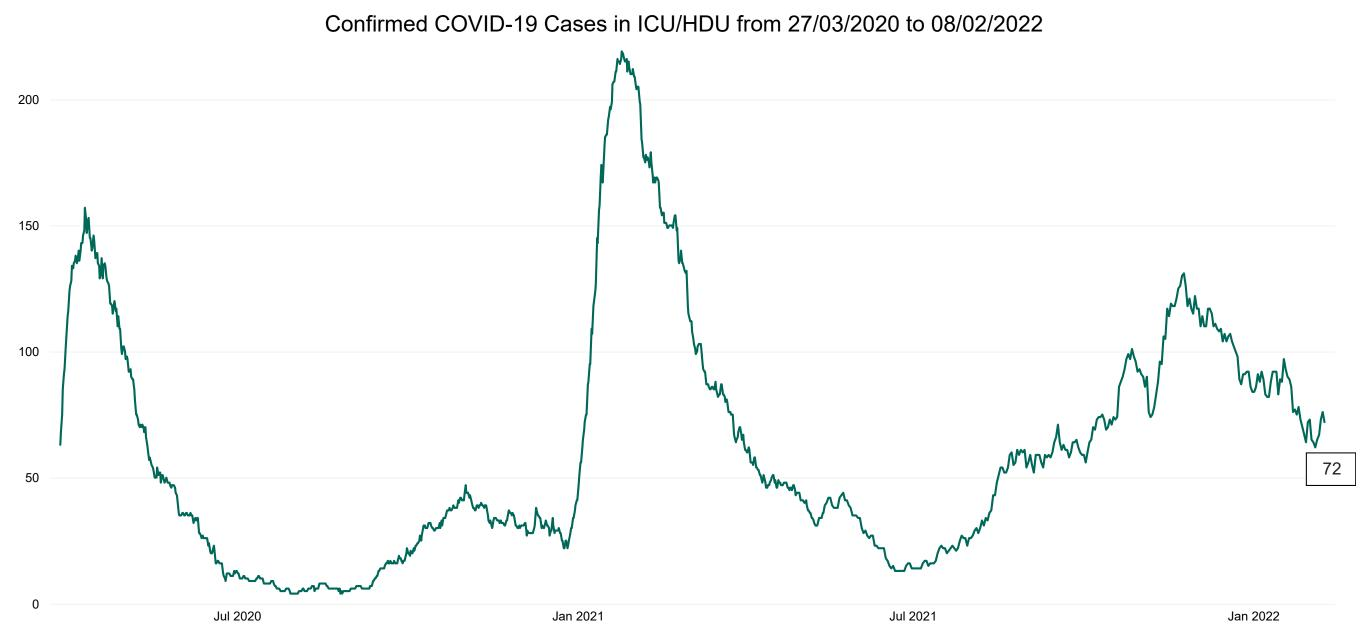


#### **Confirmed COVID-19 Cases in ICU/HDU**

Confirmed COVID-19 Cases in ICU/HDU 08/02/2022



## **Confirmed COVID-19 Cases in ICU/HDU**



# **DOCUMENT ENDS**