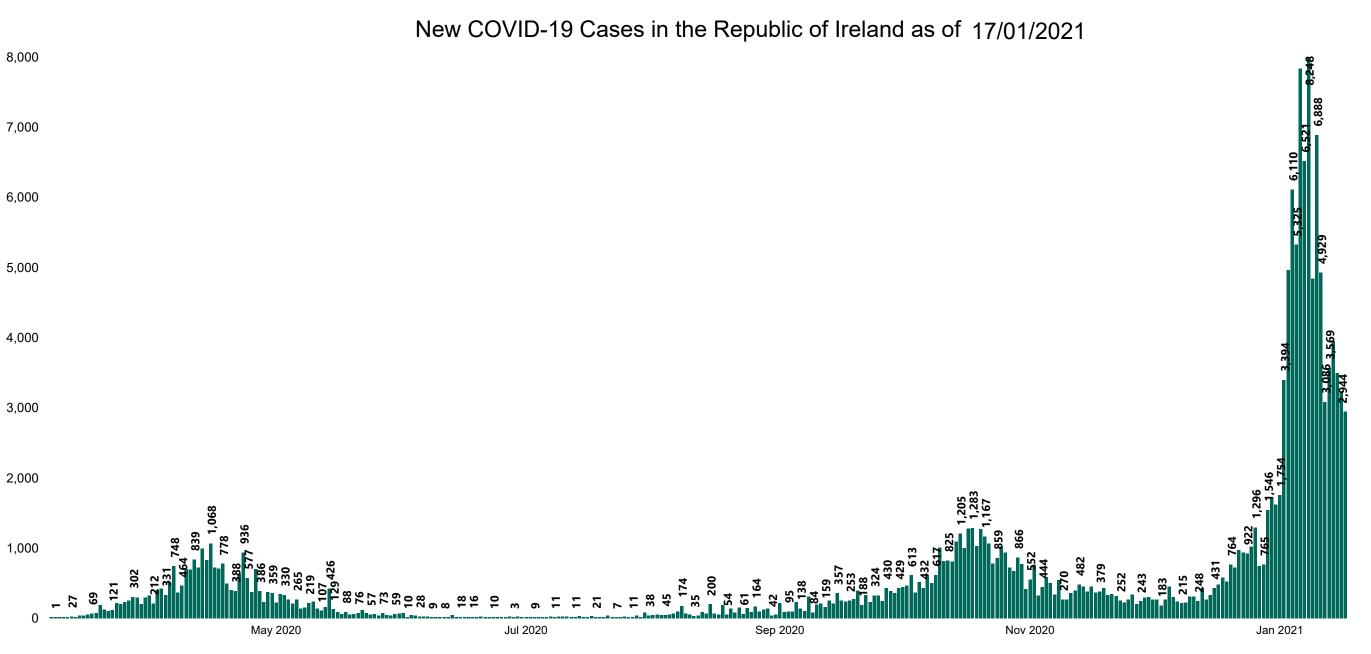
COVID-19 Daily Operations Update Acute Hospitals

Performance Management and Improvement Unit

2000hrs Sunday 17th January 2021



New Confirmed COVID-19 Cases in the Republic of Ireland as at 17/01/2021



Source: Department of Health 2020, < https://www.gov.ie/en/news/7e0924-latest-updates-on-covid-19-coronavirus/>

Percentage Increase compared to the Previous Day as at 17/01/2021

% Increase in total confirmed cases compared to the previous day since 06 March * Baseline is 13 cases at 05-March-2020

May 2020

Jul 2020

Nov 2020

1.74%

Confirmed Cases of COVID-19 in the Republic of Ireland as at 17/01/2021

		Confirmed Cases of COVID-19 in the Republic of Ireland as of 17/01/2021	
160,000 140,000 120,000 100,000 40,000 40,000 20,000 0	180.000		172,726
140,000 120,000 100,000 80,000 60,000 40,000 20,000 0	,		
140,000 120,000 100,000 80,000 60,000 40,000 20,000 0	160.000		
120,000 100,000 60,000 40,000 20,000 0	100,000		
1120,000 100,000 80,000 40,000 20,000 0	140.000		
100,000 100,000 80,000 60,000 40,000 20,000 0	,		
40,000			
40,000	6 120,000		
40,000	es of		
40,000	န္ 100,000 ပ		
40,000	.med		
40,000	80,000		
40,000	ofO		
40,000	60,000		
20,000			
0	40,000		
0			
0 May 2020 Jul 2020 Sep 2020 Nov 2020 Jan 2021	20,000		
0 May 2020 Jul 2020 Sep 2020 Nov 2020 Jan 2021			
	0	May 2020 Jul 2020 Sep 2020 Nov 2020	Jan 2021

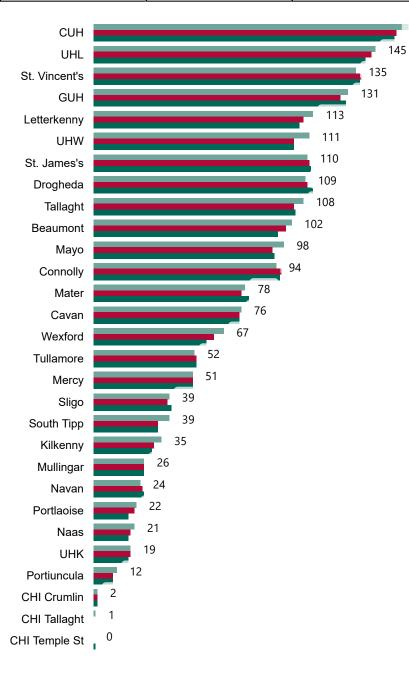
Geographical Spread of COVID-19 Confirmed Cases and Suspected Cases across Acute Hospital Sites as at 17/01/2021 20:00



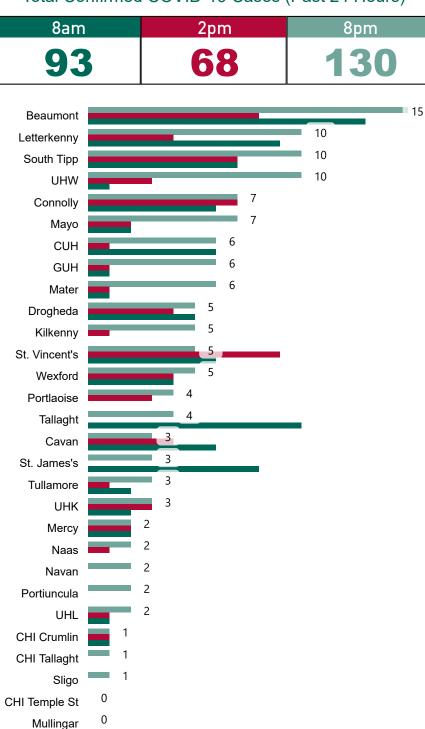
Total Confirmed COVID-19 Cases

8am	2pm	8pm
1923	1928	1982

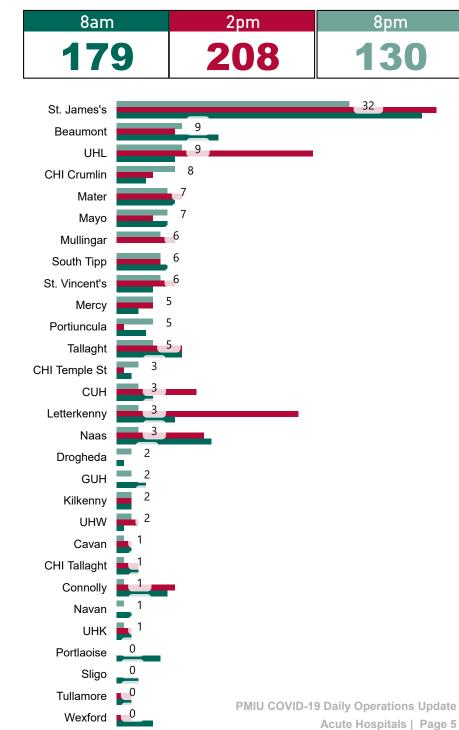
162



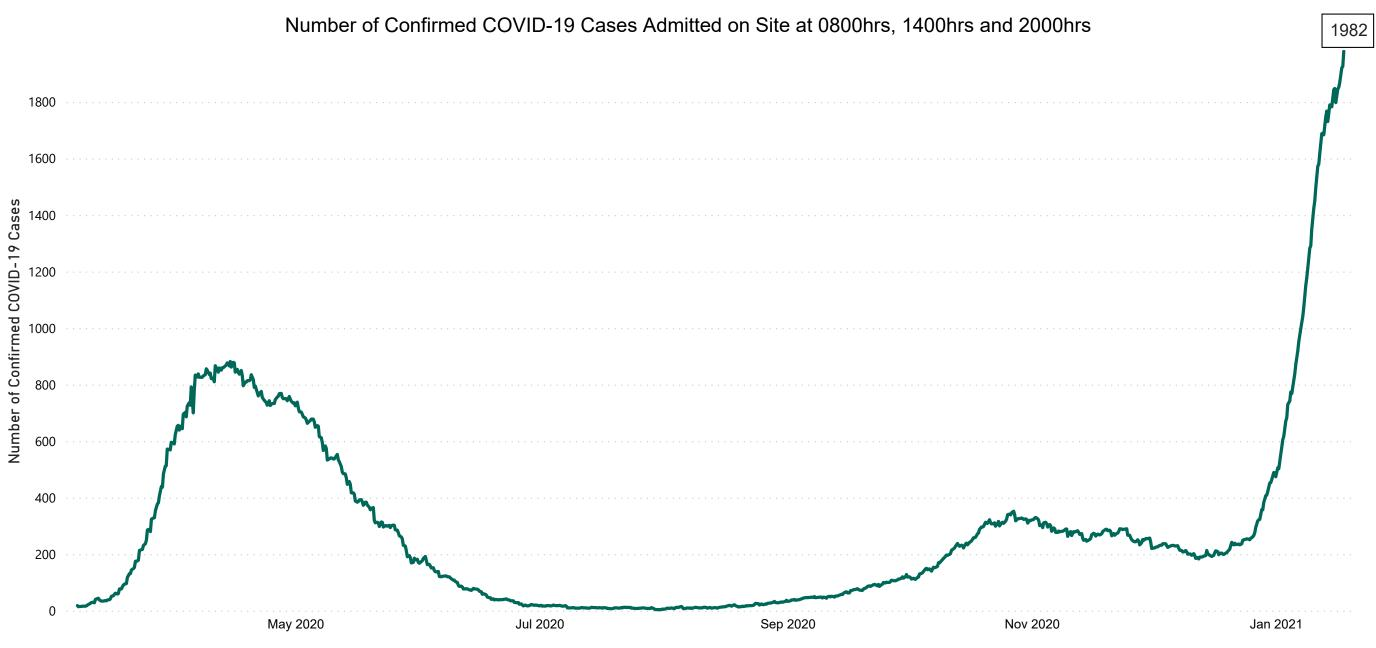
Total Confirmed COVID-19 Cases (Past 24 Hours)



Current Number of COVID-19 Suspected Cases



Number of Confirmed COVID-19 Cases Admitted across 29 acute sites (including CHI)



Percentage Variance at <u>8am</u> of Confirmed COVID-19 cases Admitted Across 29 sites compared to the previous day

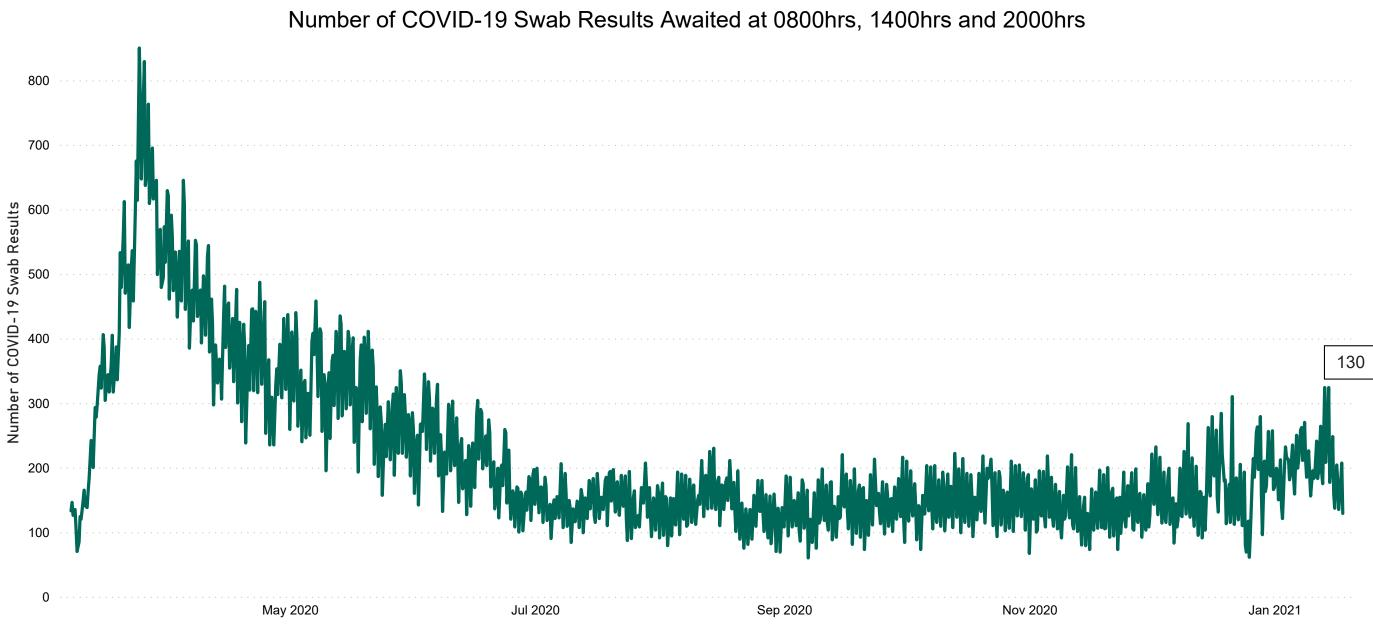
% Variance at 8am of confirmed COVID-19 cases admitted across 29 sites to the previous day

May 2020 Jul 2020 Sep 2020 Nov 2020

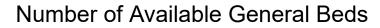
Jan 2021

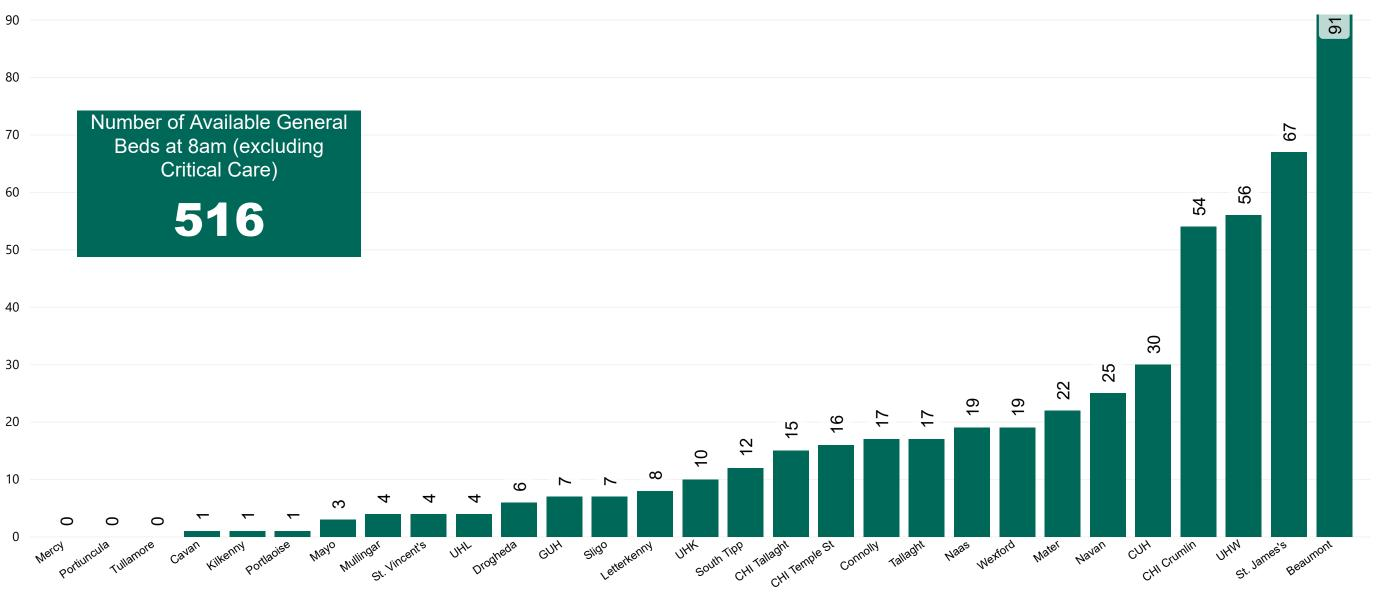
4.1%

Number of Suspected COVID-19 Swab Results Awaited Across 29 acute sites as at 17/01/2021



Number of Available General Beds on 17/01/2021

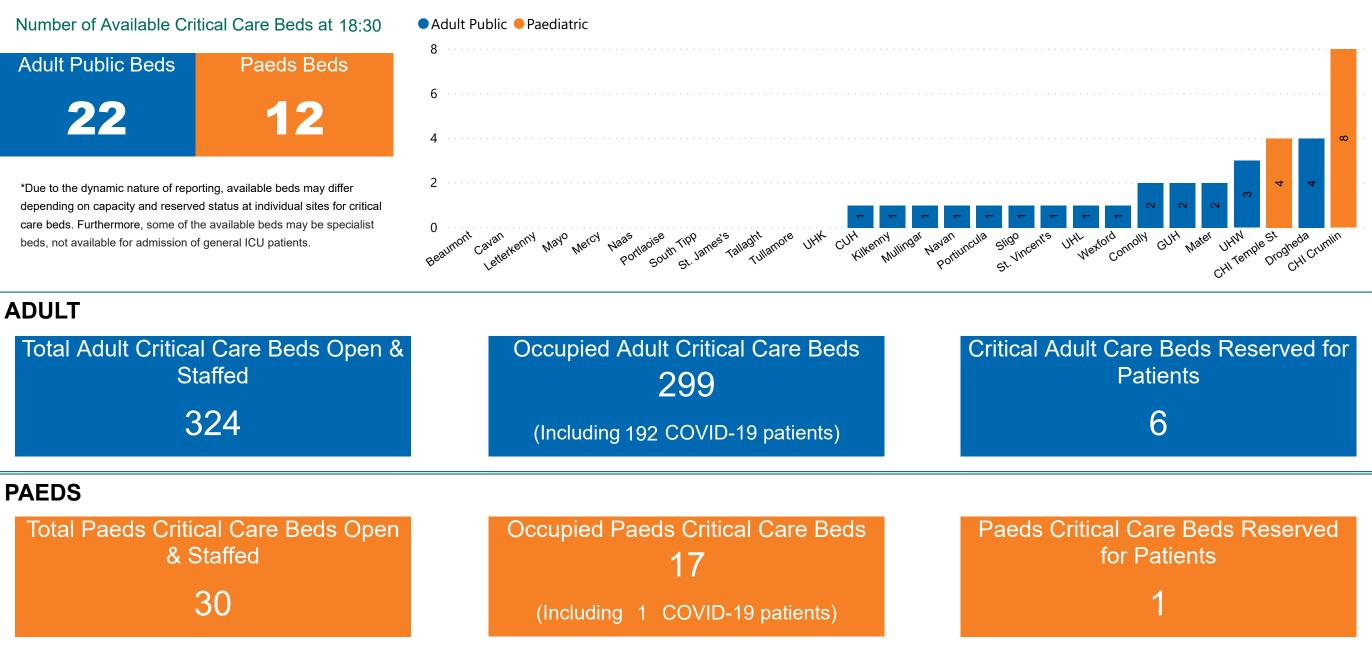




Sources: (General Bed Vacancies) - SBAR Portal

Number of Critical Beds Available on 17/01/2021

Available Critical Care Beds



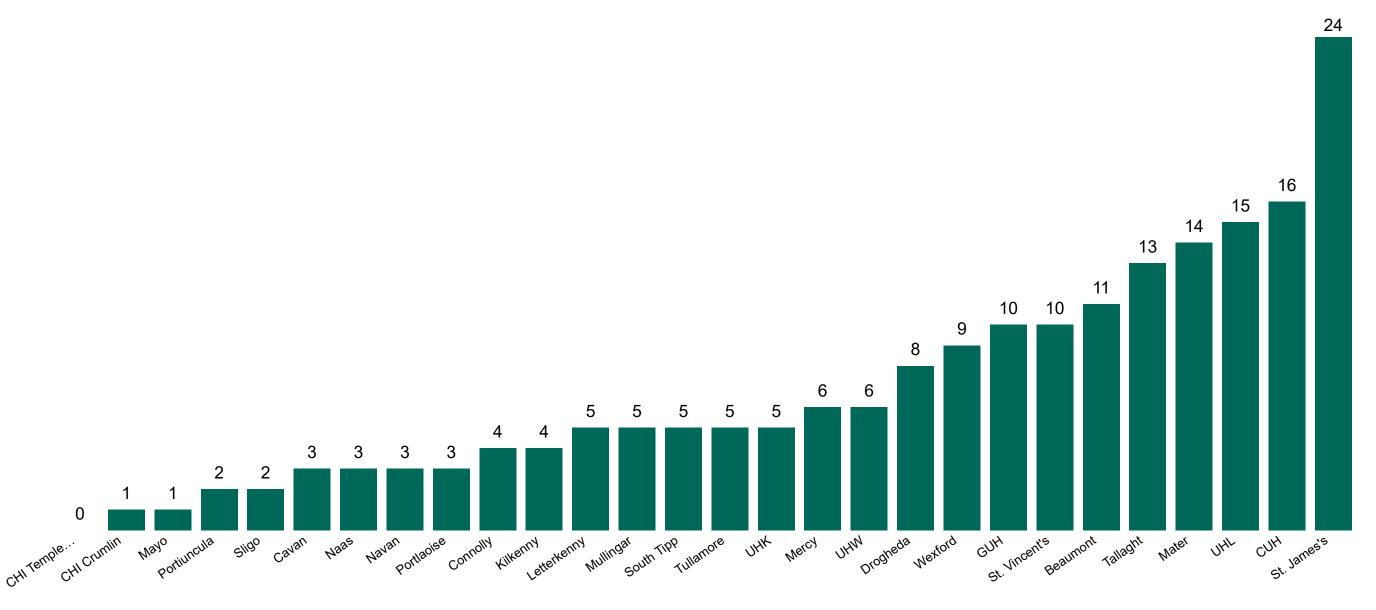
Sources: (Critical Care Bed Vacancies) - ICU Bed Information System (National Office of Clinical Audit (NOCA))

Critical Care Summary as at 17/01/2021 18:30

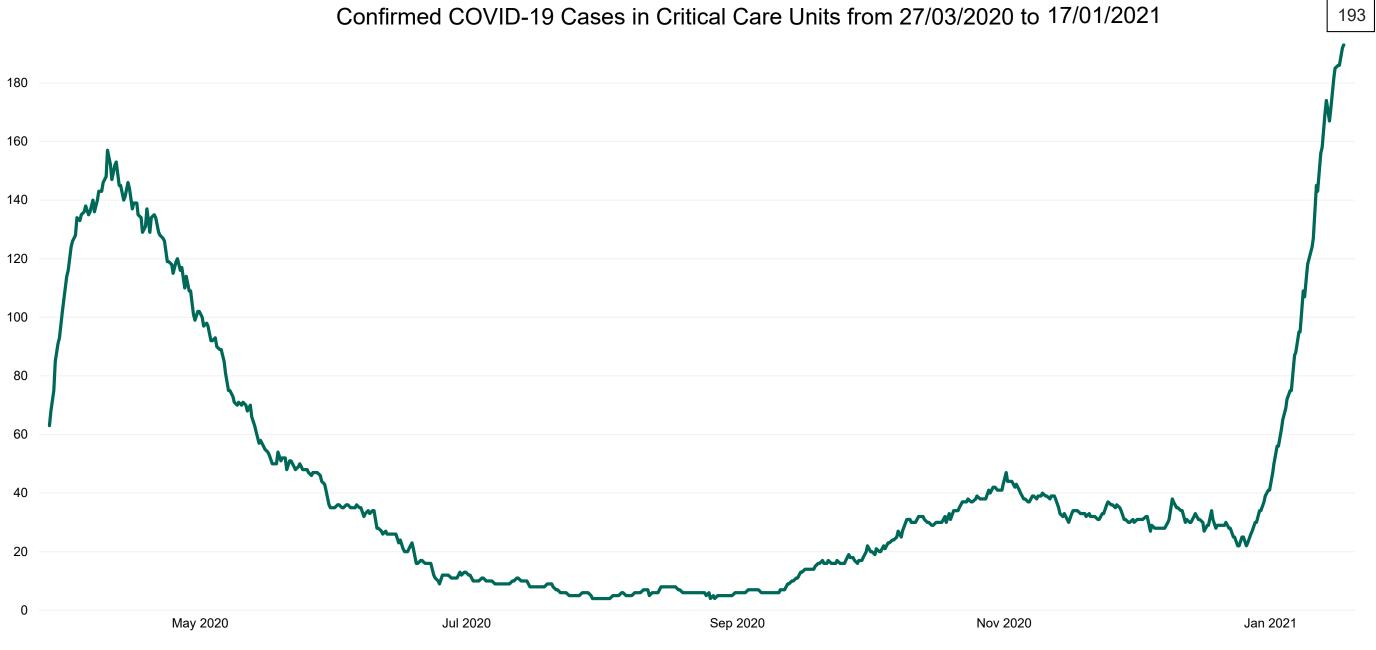
Confirmed COVID-19 cases in Critical Care Units	Suspected COVID-19 cases in Critical Care Units
193	2
COVID-19 Deaths in Critical Care Units during previous 24hrs (8am to 8am) – update at 10am daily	Suspected COVID-19 Deaths in Critical Care during previous 24hrs (8am to 8am) – update at 10am daily
7	0
Confirmed COVID-19 Ventilated cases	Suspected COVID-19 Ventilated cases
108	

Confirmed COVID-19 Cases in Critical Care Units

Confirmed COVID-19 Cases in Critical Care Units 17/01/2021

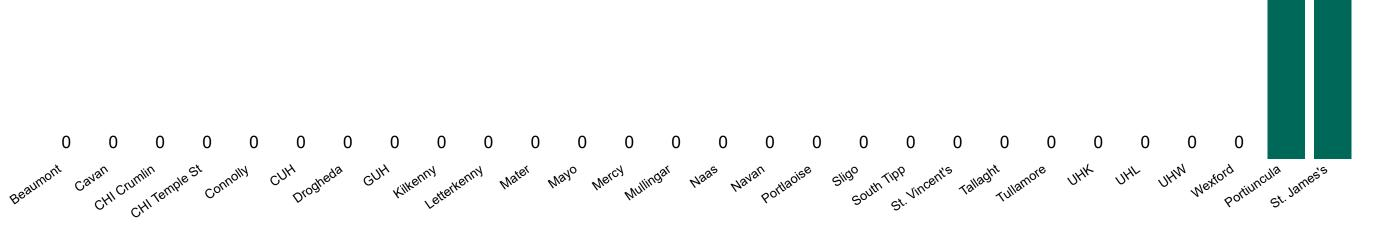


Confirmed COVID-19 Cases in Critical Care Units



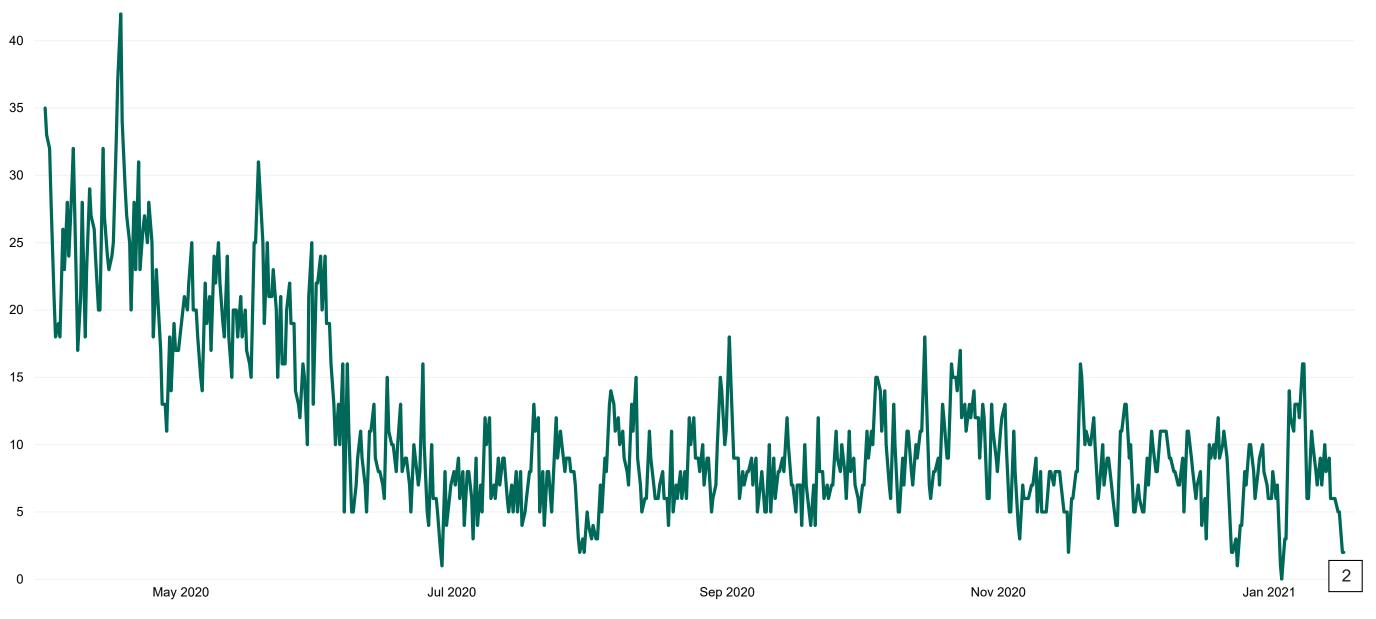
Suspected COVID-19 Cases in Critical Care Units

Suspected COVID-19 Cases in Critical Care Units 17/01/2021



Suspected COVID-19 Cases in Critical Care Units





Source: ICU Bed Information System (National office of Clinical Audit (NOCA))

DOCUMENT ENDS