**COVID-19 Daily Operations Update Acute Hospitals** 

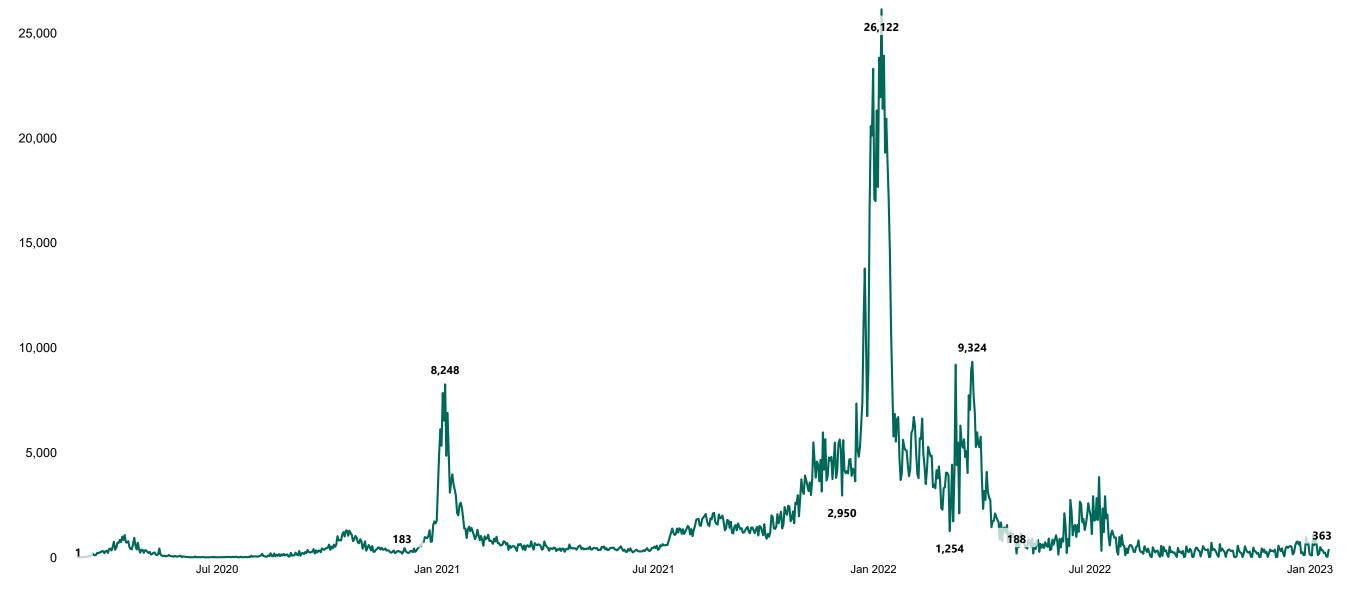
Performance Management and Improvement Unit

2000hrs Wednesday 18th January 2023



## New Confirmed COVID-19 Cases in the Republic of Ireland as at 17/01/2023

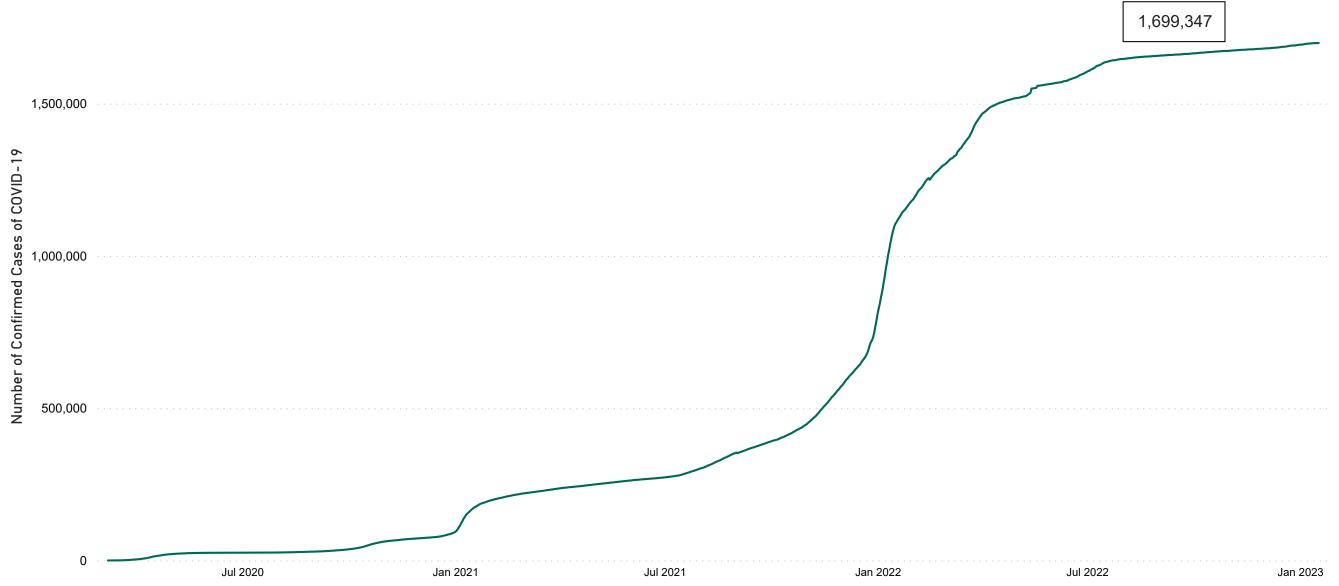
New Confirmed COVID-19 Cases in the Republic of Ireland as at 17/01/2023



**Source:** Department of Health 2020, < https://www.gov.ie/en/news/7e0924-latest-updates-on-covid-19-coronavirus/> up to 05/09/21 and from <a href="https://covid19ireland-geohive.hub.arcgis.com/">https://covid19ireland-geohive.hub.arcgis.com/</a>> thereafter

## Confirmed Cases of COVID-19 in the Republic of Ireland as at 17/01/2023

Confirmed Cases of COVID-19 in the Republic of Ireland as at 17/01/2023



# Geographical Spread of COVID-19 Confirmed Cases and Suspected Cases across Acute Hospital Sites as at 18/01/2023 20:00



#### Total Confirmed COVID-19 Cases

8am	2pm	8pm
317	298	273

### CUH **GUH** Beaumont St. James's UHL Wexford Letterkenny Mater UHK Cavan Drogheda Kilkenny St. Vincent's UHW 10 Naas Sligo Mayo Tullamore **Tipperary** Connolly Mercy Mullingar Tallaght

CHI Crumlin

Portiuncula

Portlaoise

CHI Tallaght

Navan

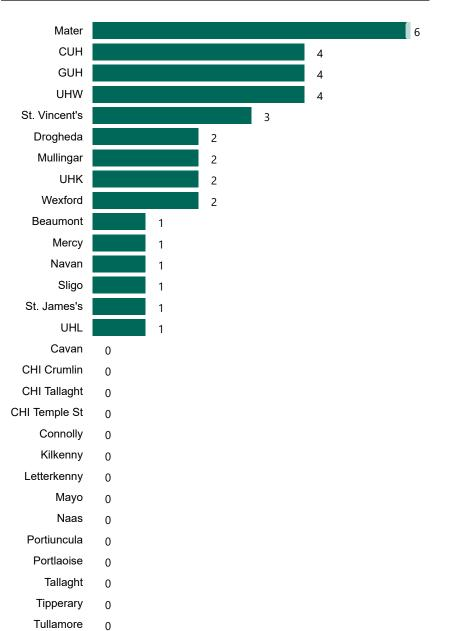
2

0

CHI Temple St

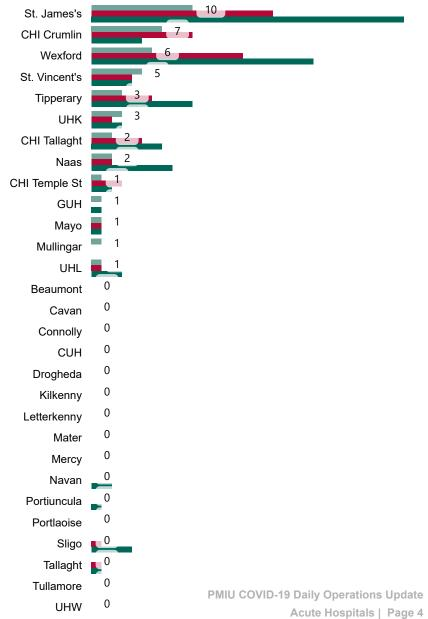
#### Total Confirmed COVID-19 Cases (Past 24 Hours)





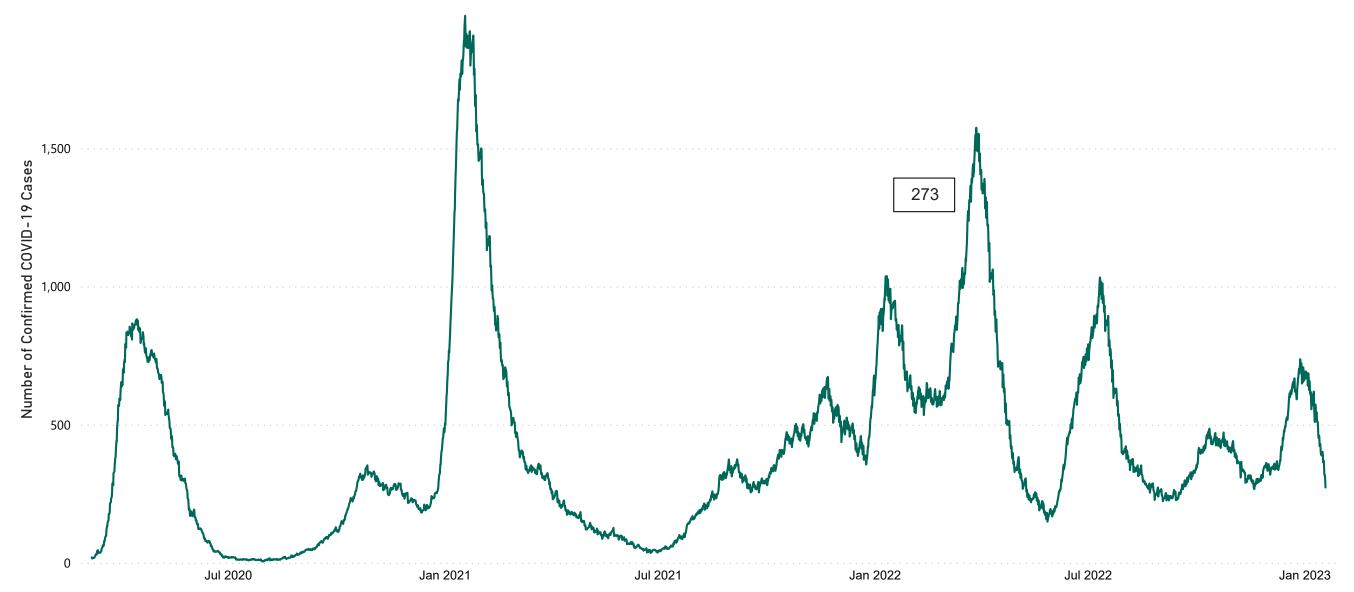
#### Current Number of COVID-19 Suspected Cases

8am	2pm	8pm
105	69	43

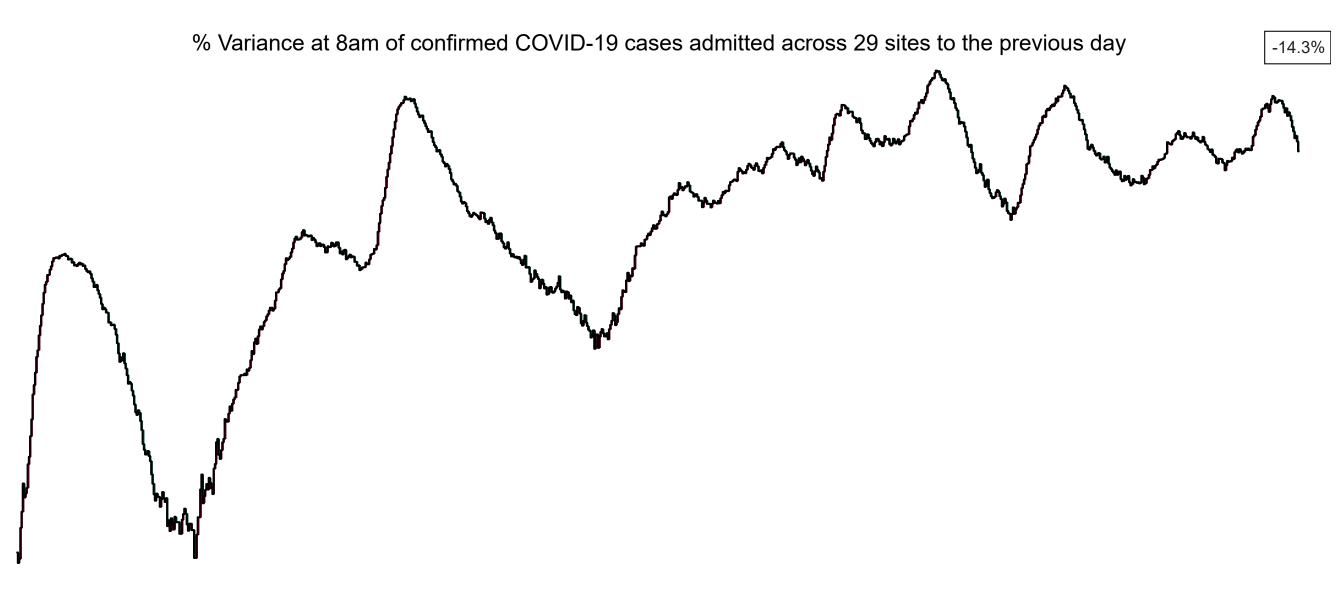


# Number of Confirmed COVID-19 Cases Admitted across 29 acute sites (including CHI)

Number of Confirmed COVID-19 Cases Admitted on Site at 0800hrs, 1400hrs and 2000hrs



## Percentage Variance at <u>8am</u> of Confirmed COVID-19 cases Admitted Across 29 sites compared to the previous day



Jan 2022

Jul 2021

Source: SBAR Portal

Jul 2020

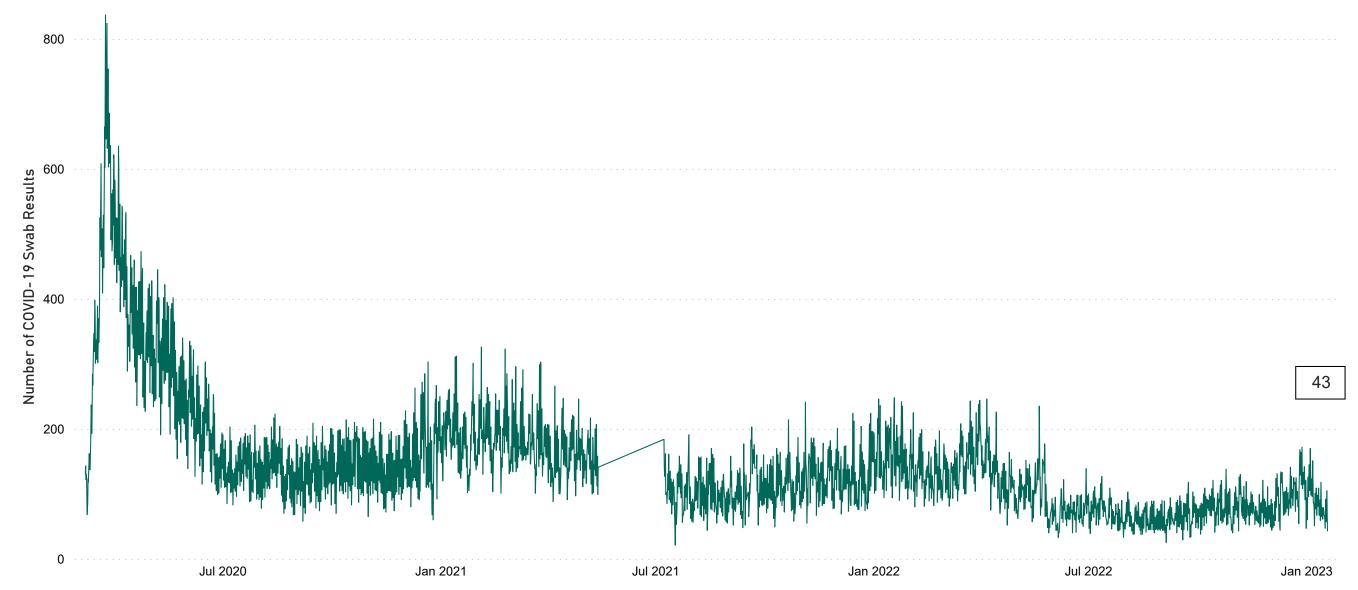
Jan 2021

Jan 2023

Jul 2022

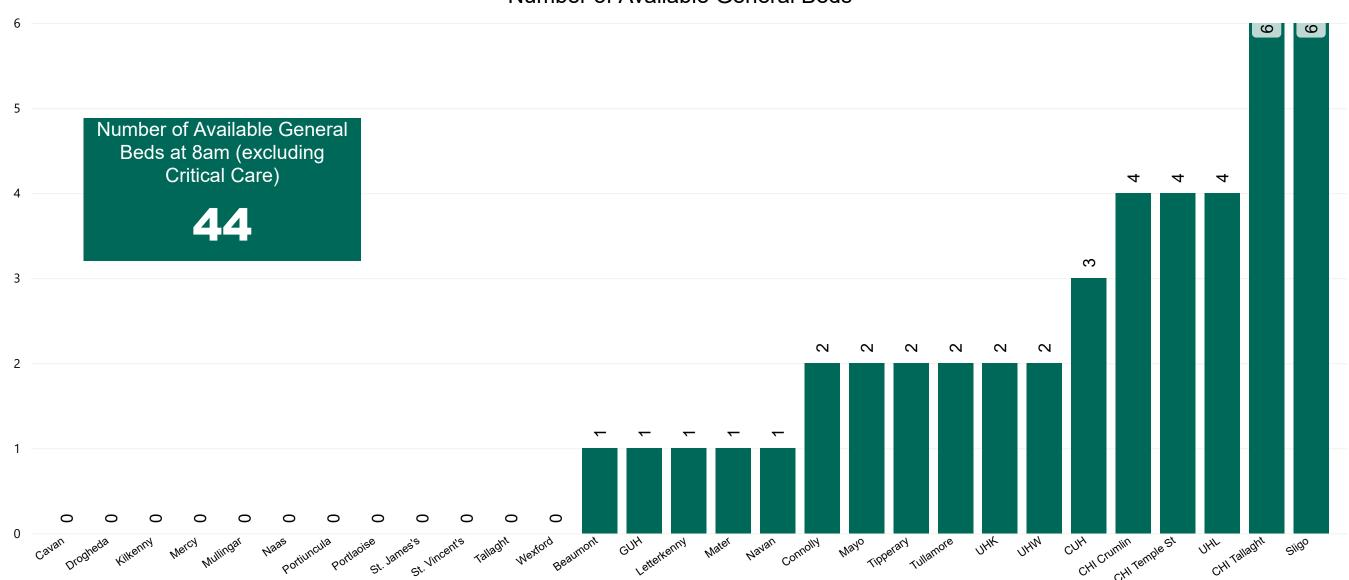
# Number of Suspected COVID-19 Swab Results Awaited Across 29 acute sites as at 18/01/2023

Number of COVID-19 Swab Results Awaited at 0800hrs, 1400hrs and 2000hrs



### Number of Available General Beds on 18/01/2023

#### Number of Available General Beds



## Number of ICU/HDU Beds Available on 18/01/2023

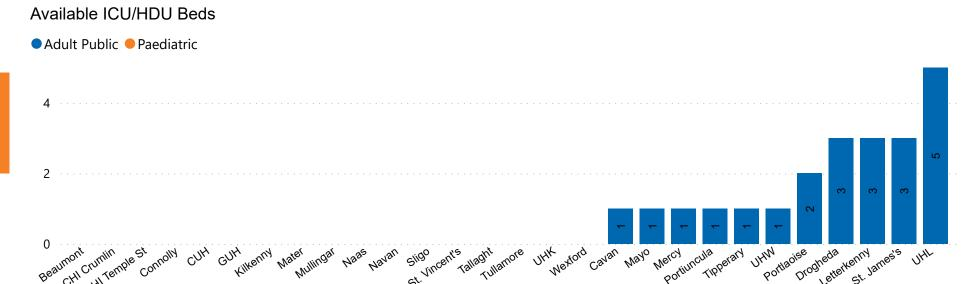
Number of Available ICU/HDU Beds at 10:30

Adult Public Beds Paeds Beds

22

0

\*Due to the dynamic nature of reporting, available beds may differ depending on capacity and reserved status at individual sites for critical care beds. Furthermore, some of the available beds may be specialist beds, not available for admission of general ICU patients.



#### **ADULT**

Total Adult ICU/HDU Beds Open & Staffed

288

Occupied Adult ICU/HDU Beds 269

(Including 22 COVID-19 patients)

Adult ICU/HDU Beds Reserved for Patients

17

#### **PAEDS**

Total Paeds ICU/HDU Beds Open & Staffed

31

Occupied Paeds ICU/HDU Beds 30

(Including 1 COVID-19 patients)

Paeds ICU/HDU Beds Reserved for Patients

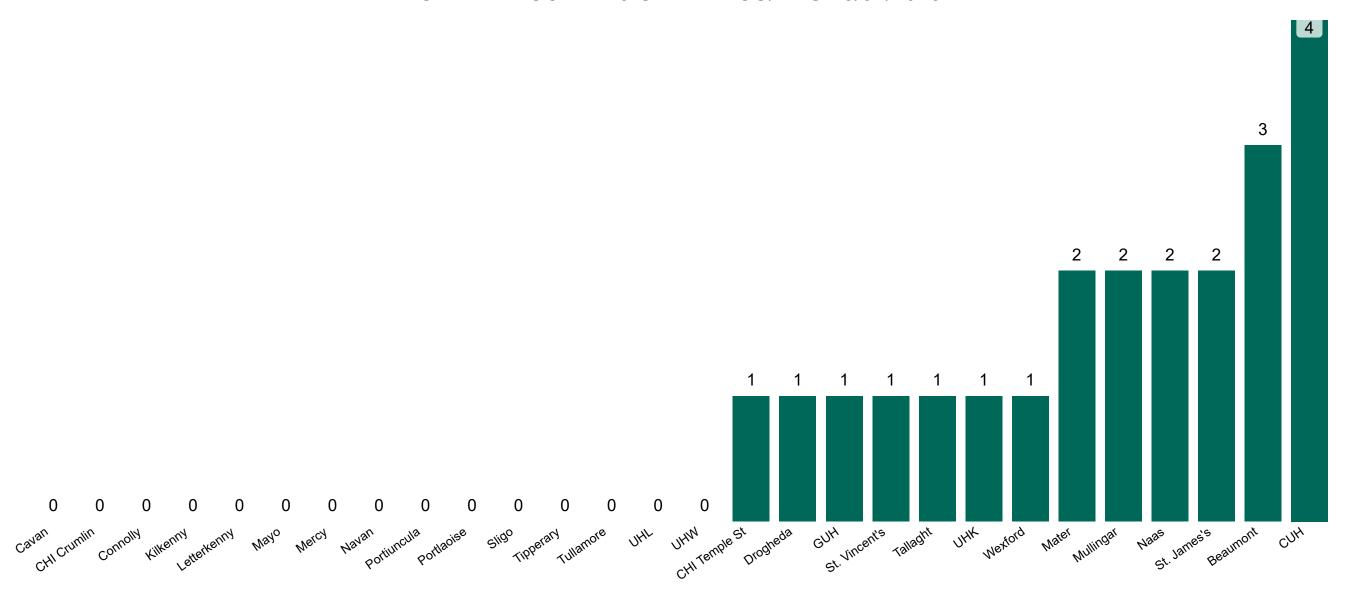
3

## ICU/HDU Summary as at 18/01/2023 10:30

New COVID-Confirmed Patients in ICU/HDU during previous 24 hrs – (8am to 8am) (n)  3		
COVID-Confirmed Patients in ICU/HDU  22	COVID-Confirmed Patients invasively ventilated  13	
Total Number of Patients in ICU/HDU	Total Number of Patients invasively ventilated	
299	134	

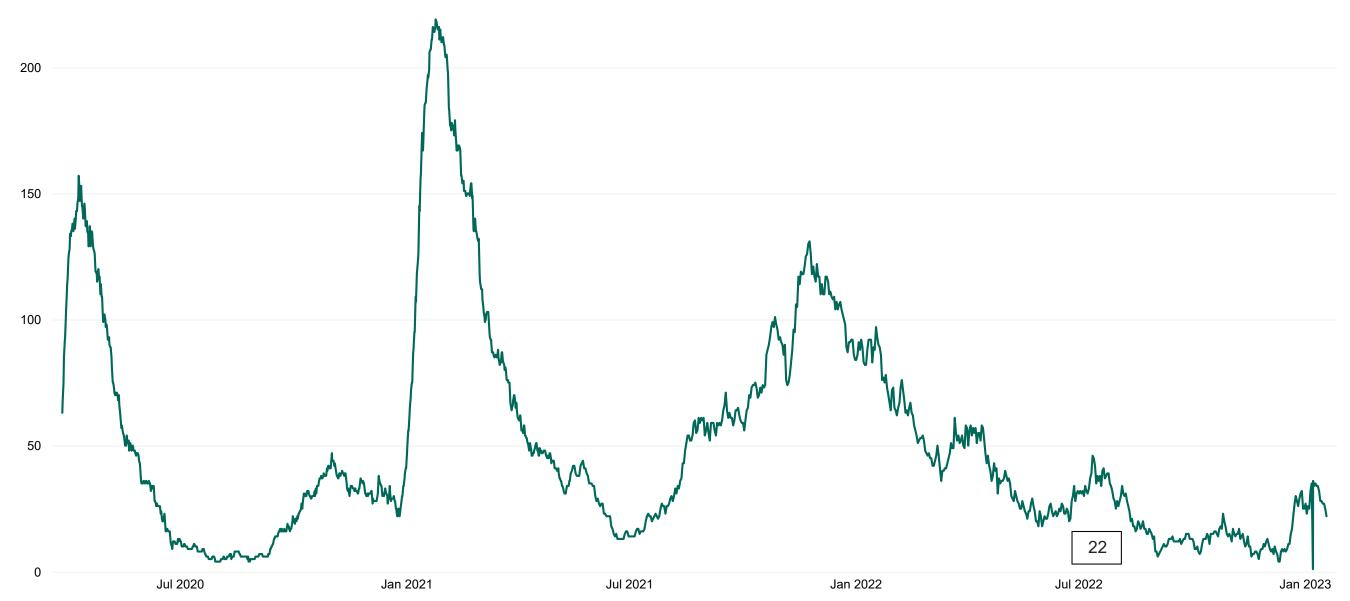
### **Confirmed COVID-19 Cases in ICU/HDU**

Confirmed COVID-19 Cases in ICU/HDU 18/01/2023



## **Confirmed COVID-19 Cases in ICU/HDU**

Confirmed COVID-19 Cases in ICU/HDU from 27/03/2020 to 18/01/2023



## DOCUMENT ENDS

