# **COVID-19 Daily Operations Update Acute Hospitals**

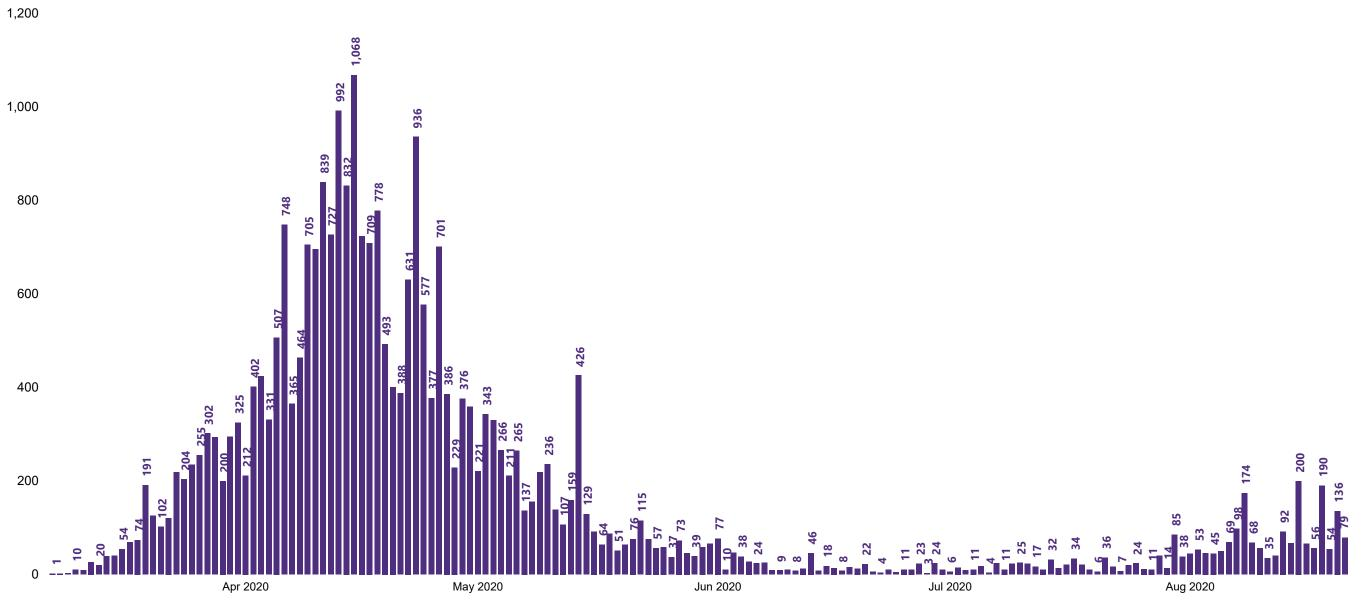
# Performance Management and Improvement Unit

2000hrs Friday 21st August 2020



## New Confirmed COVID-19 Cases in the Republic of Ireland as at 21/08/2020

New COVID-19 Cases in the Republic of Ireland as of 21/08/2020



## Percentage Increase compared to the Previous Day as at 21/08/2020

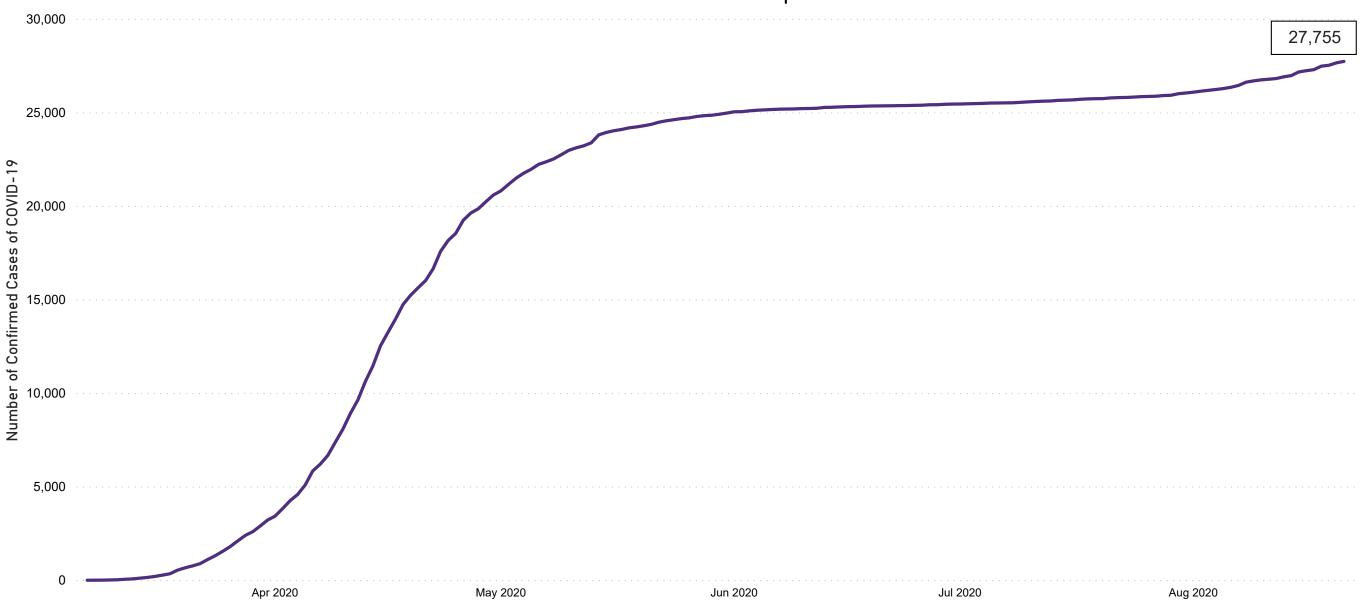
% Increase in total confirmed cases compared to the previous day since 06 March
\* Baseline is 13 cases at 05-March-2020



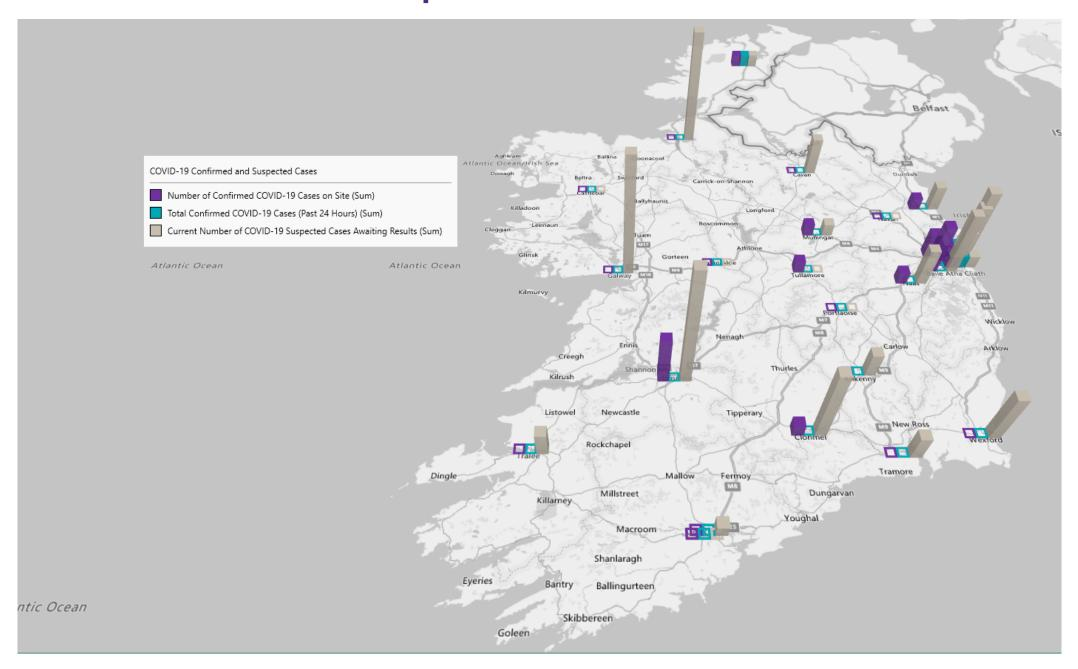


## Confirmed Cases of COVID-19 in the Republic of Ireland as at 21/08/2020

Confirmed Cases of COVID-19 in the Republic of Ireland as of 21/08/2020

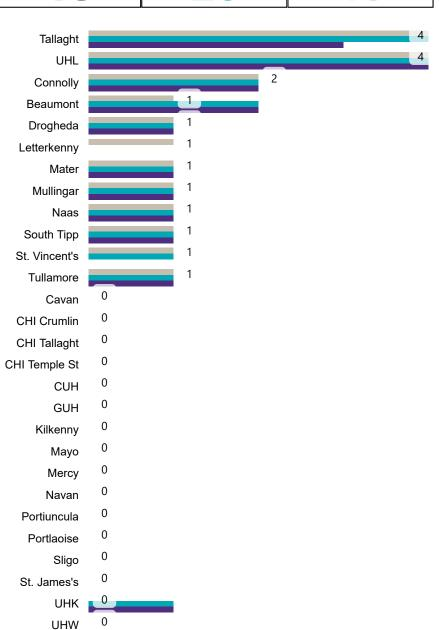


# Geographical Spread of COVID-19 Confirmed Cases and Suspected Cases across Acute Hospital Sites as at 21/08/2020 20:00



#### **Total Confirmed COVID-19 Cases**

| 8am | 2pm | 8pm |
|-----|-----|-----|
| 18  | 20  | 19  |




0

Wexford

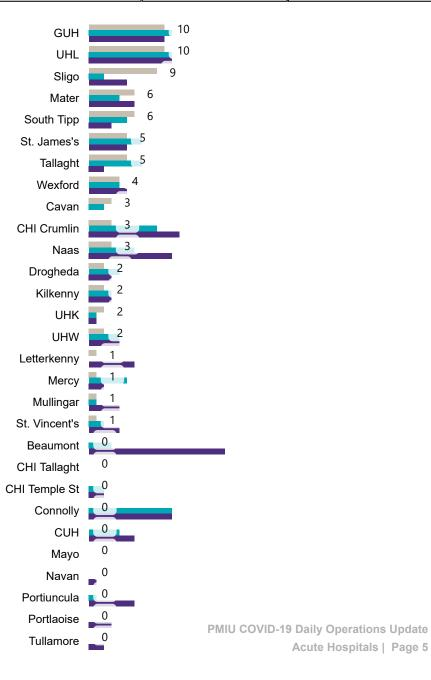
#### Total Confirmed COVID-19 Cases (Past 24 Hours)

| 8am | 2pm | 8pm |
|-----|-----|-----|
| 2   | 2   | 3   |



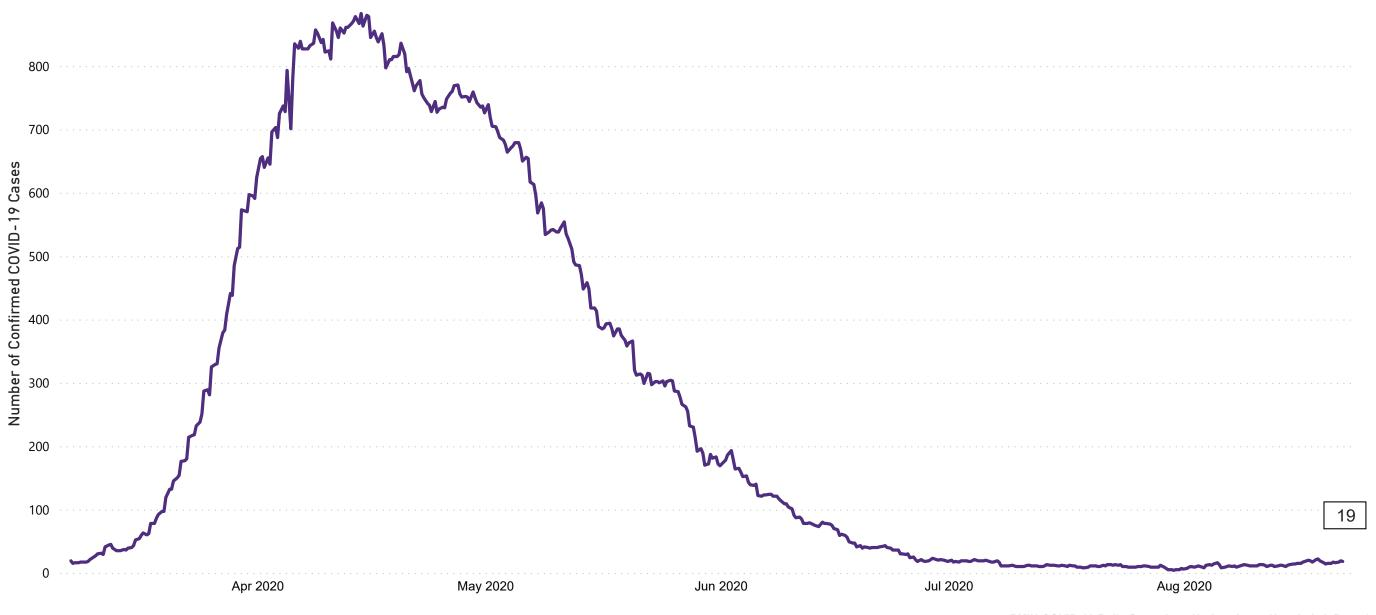
#### Current Number of COVID-19 Suspected Cases

| 8am | 2pm | 8pm       |
|-----|-----|-----------|
| 146 | 109 | <b>76</b> |




# Number of Confirmed COVID-19 Cases Admitted across 29 acute sites (including CHI)

Number of Confirmed COVID-19 Cases Admitted on Site at 0800hrs, 1400hrs and 2000hrs



# Percentage Variance at <u>8am</u> of Confirmed COVID-19 cases Admitted Across 29 sites compared to the previous day

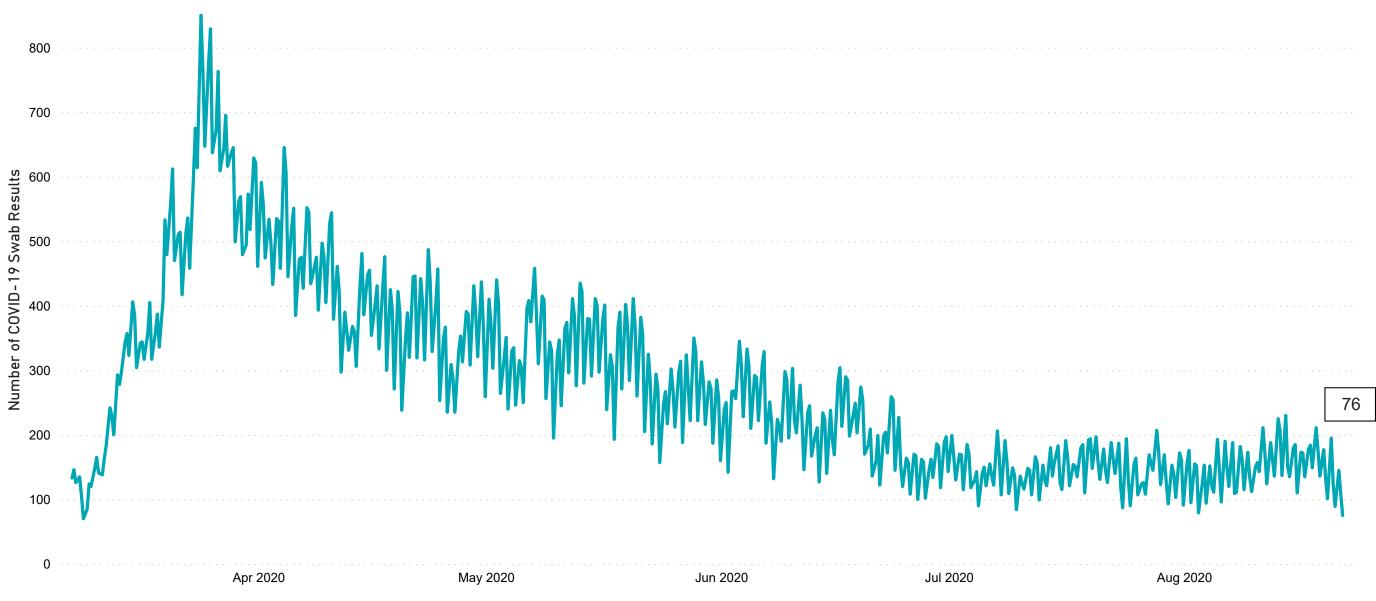
% Variance at 8am of confirmed COVID-19 cases admitted across 29 sites to the previous day



Apr 2020 May 2020 Jun 2020 Jul 2020 Aug 2020

# Number of Suspected COVID-19 Swab Results Awaited Across 29 acute sites as at 21/08/2020

Number of COVID-19 Swab Results Awaited at 0800hrs, 1400hrs and 2000hrs



### Number of Vacant Beds and Critical Beds Available on 21/08/2020

(Note HSE COVID-19 Surge plan includes significant additional Critical Care Beds in addition to those indicated below)

Total Critical Care Beds
428

Total Critical Care Beds Open & Staffed 351

Occupied Critical Care Beds

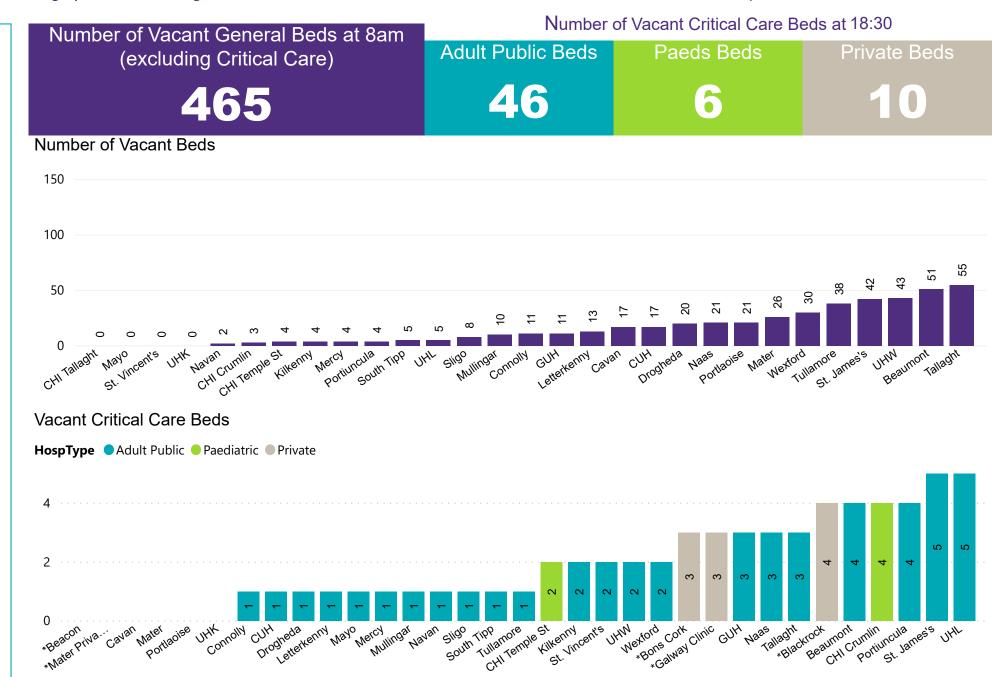
279

(Including 6 COVID-19 patients)

Available Adult Public Critical
Care Beds

46 \*

\*Due to the dynamic nature of reporting, available beds may differ depending on capacity and reserved status at individual sites for critical care beds

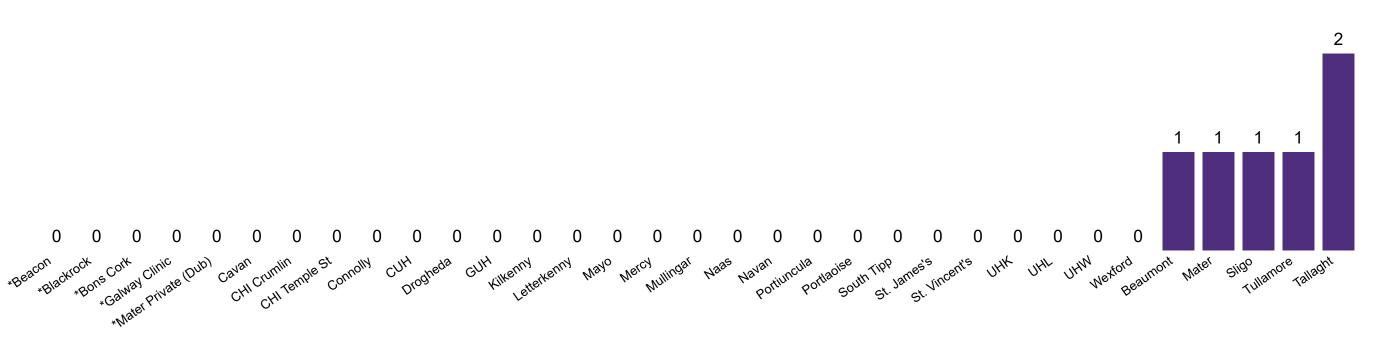


## **Critical Care Summary as at 21/08/2020 18:30**

| Confirmed COVID-19 cases in Critical Care Units  | Suspected COVID-19 cases in Critical Care Units  |
|--|--|
| 6  | 6  |
| COVID-19 Deaths in Critical Care Units during previous 24hrs (8am to 8am) – update at 10am daily | Suspected COVID-19 Deaths in Critical Care during previous 24hrs (8am to 8am) – update at 10am daily |
|  | 0  |
| Confirmed COVID-19 Ventilated cases  | Suspected COVID-19 Ventilated cases  |
| 3  |  |

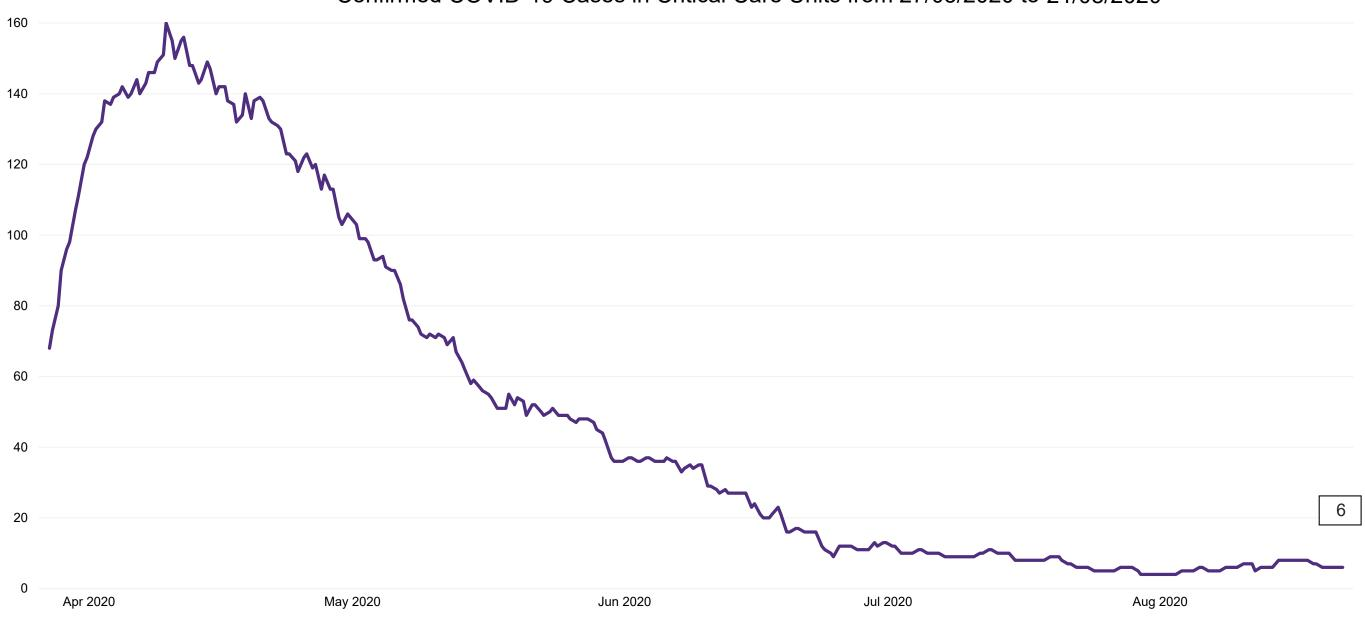
### **Confirmed COVID-19 Cases in Critical Care Units**

Confirmed COVID-19 Cases in Critical Care Units 21/08/2020



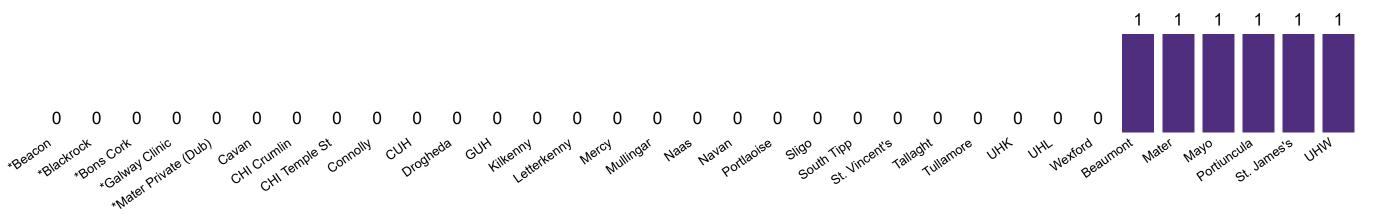
### **Confirmed COVID-19 Cases in Critical Care Units**

Confirmed COVID-19 Cases in Critical Care Units from 27/03/2020 to 21/08/2020



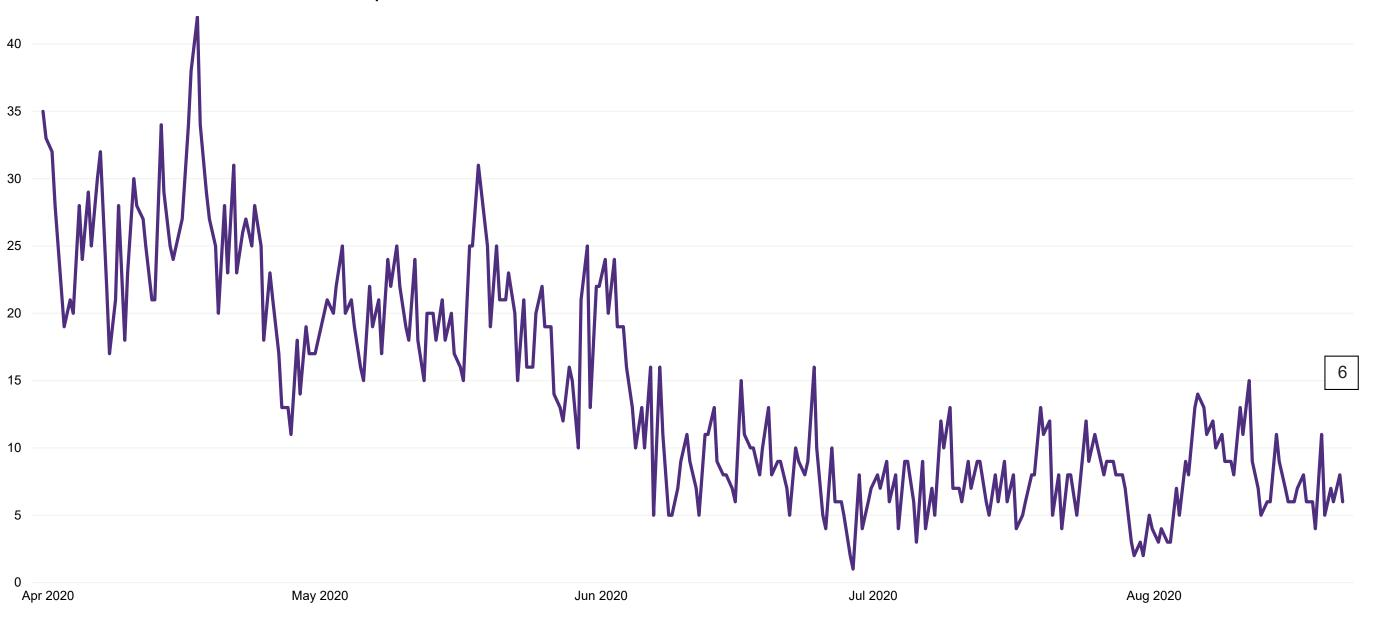
### **Suspected COVID-19 Cases in Critical Care Units**

Suspected COVID-19 Cases in Critical Care Units 21/08/2020



## **Suspected COVID-19 Cases in Critical Care Units**

Suspected COVID-19 Cases in Critical Care Units from 31/03/2020 to 21/08/2020



# DOCUMENT ENDS

