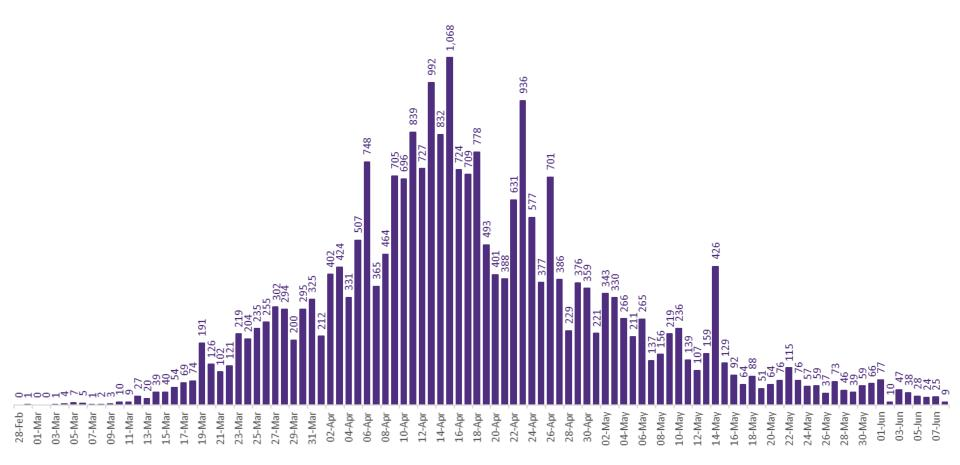
### COVID-19 Daily Operations Update Acute Hospitals

Performance Management and Improvement Unit 2000hrs Monday 8<sup>th</sup>June 2020

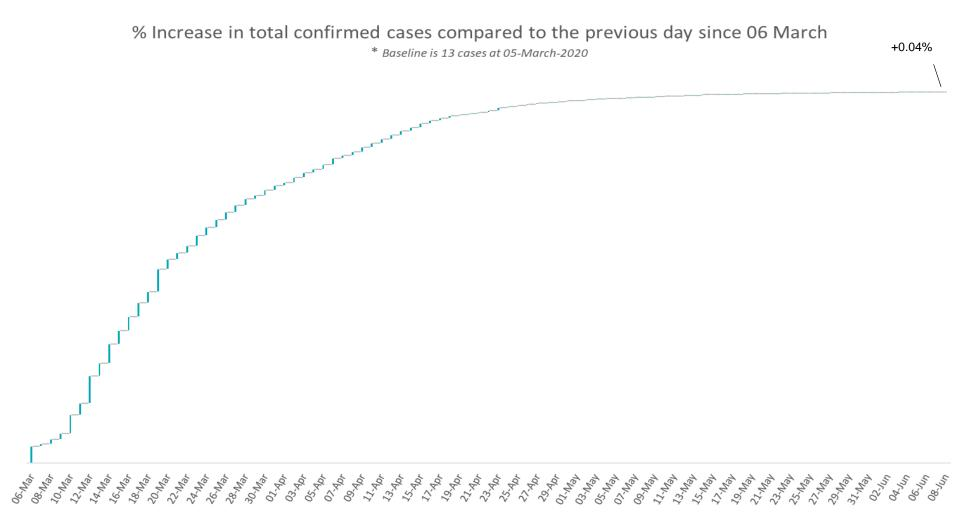


### New Confirmed COVID-19 Cases in the Republic of Ireland as of 8<sup>th</sup> June 2020

New COVID-19 Cases in the Republic of Ireland as of 08/06/2020



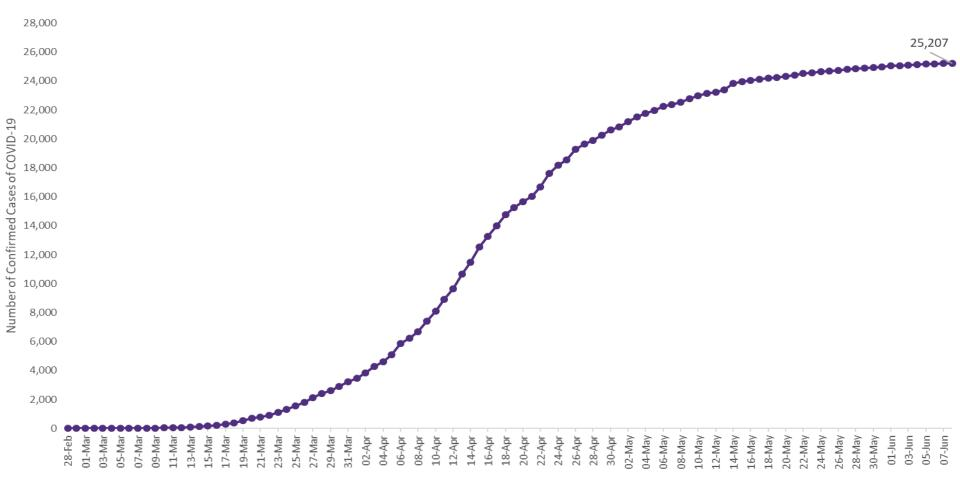
#### Percentage Increase compared to previous day since 06.03.2020



Source: Department of Health 2020, < https://www.gov.ie/en/news/7e0924-latest-updates-on-covid-19-coronavirus/ > Manual readjustment made on May 29<sup>th</sup> as HPSC data was modified and some cases de-notified.

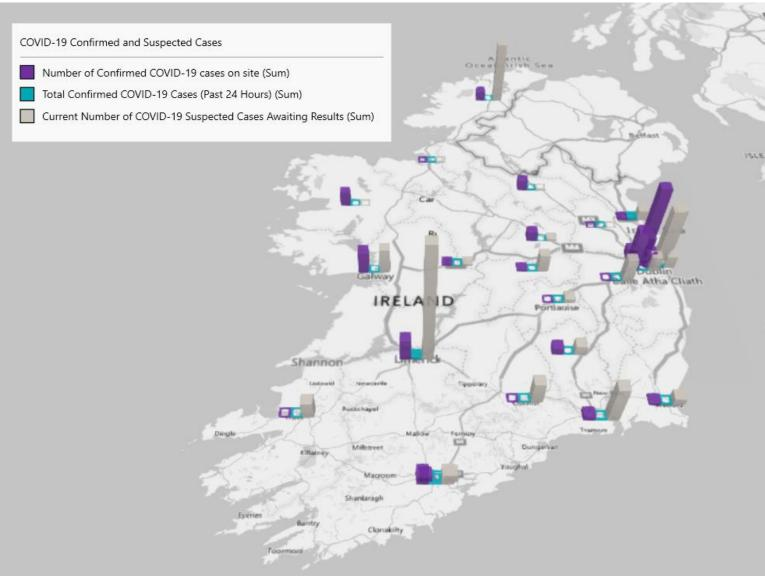
### Confirmed Cases of COVID-19 in the Republic of Ireland as at 8<sup>th</sup> June 2020

Confirmed Cases of COVID-19 in the Republic of Ireland as of 08/06/2020



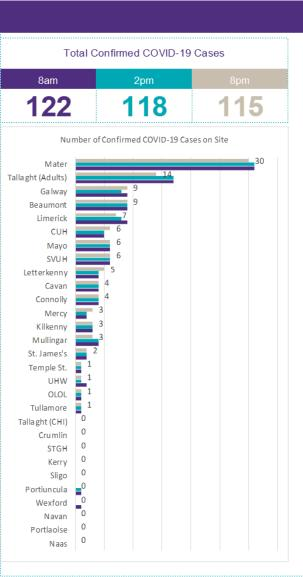
Source: Department of Health 2020, < https://www.gov.ie/en/news/7e0924-latest-updates-on-covid-19-coronavirus/ > Manual readjustment made on May 29<sup>th</sup> as HPSC data was modified and some cases de-notified.

### 2000hrs, 8<sup>th</sup> June 2020: Geographical Spread of COVID-19 Confirmed Cases and Suspected Cases across Acute Hospital Sites

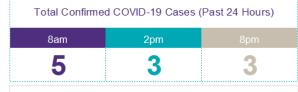


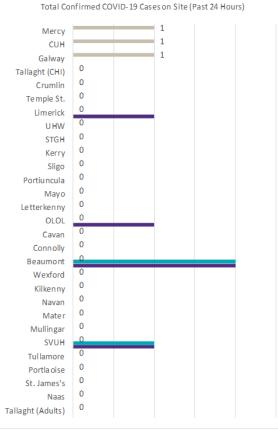
Atlantic Ocean

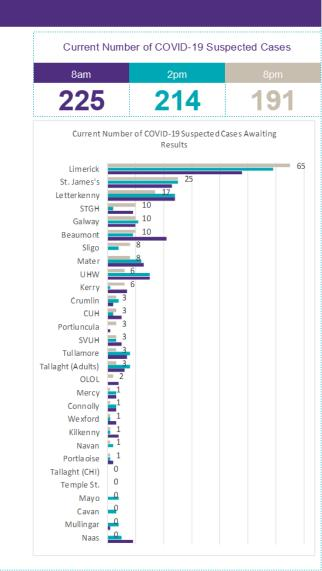
### 2000hrs, 8th June 2020: COVID-19 Dashboard by Acute Hospital



#### 8pm COVID-19 Update

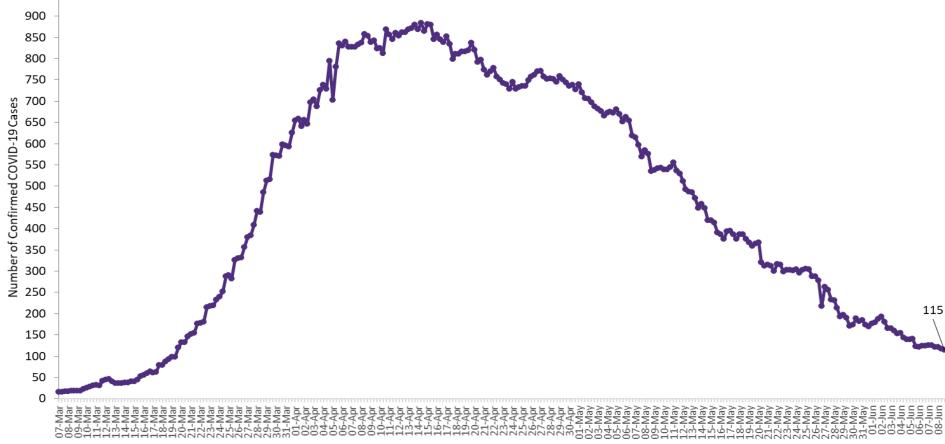






# Number of Confirmed COVID-19 cases admitted across 29 acute sites (including CHI)

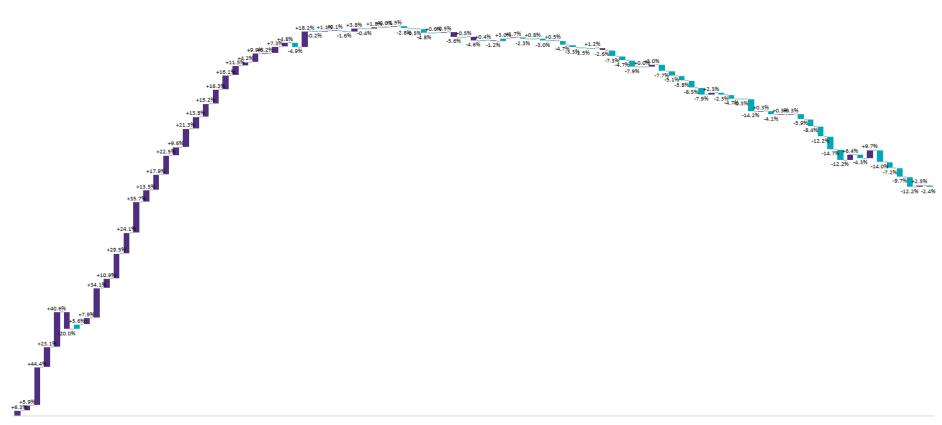
Number of Confirmed COVID-19 Cases Admitted on Site at 0800hrs, 1400hrs and 2000hrs



950

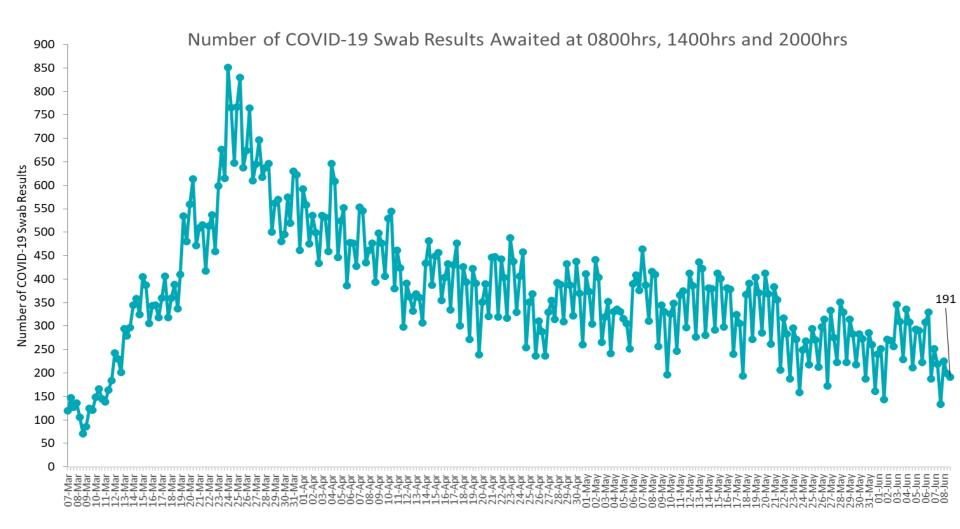
### Percentage Variance at <u>8am</u> of Confirmed COVID-19 cases Admitted Across 29 sites compared to the previous day

% Variance at 8am of confirmed COVID-19 cases admitted across 29 sites compared to the previous day



#### Source: SBAR Portal

# Number of Suspected COVID-19 Swab Results Awaited Across 29 acute sites as at 08/06/2020



#### Number of Vacant Beds and Critical Beds Available on 08/06/2020

(Note HSE COVID-19 Surge plan includes significant additional Critical Care Beds in addition to those indicated below)

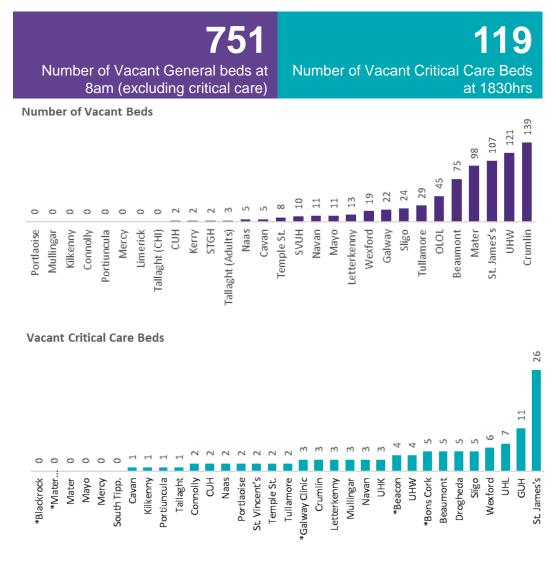
### Total Critical Care Beds 488

Total Critical Care Beds Open & Staffed 383

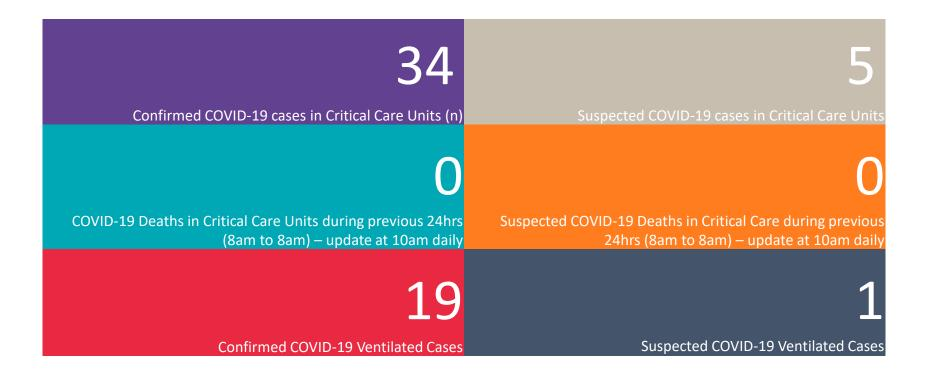
Occupied Critical Care Beds 255 (Including 34 COVID 19+ patients)

### Available Critical Care Beds 119\*

\*Due to the dynamic nature of reporting, available beds may differ depending on capacity and reserved status at individual sites for critical care beds

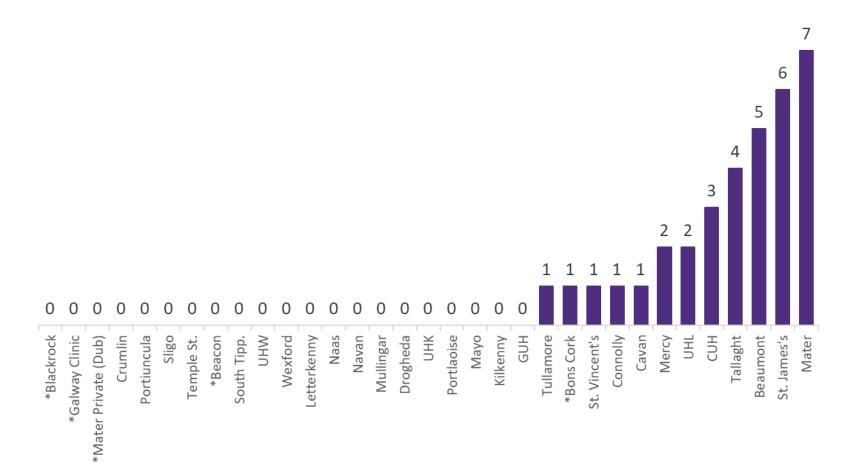


### Critical Care Summary as at 1830hrs, 8<sup>th</sup> June 2020

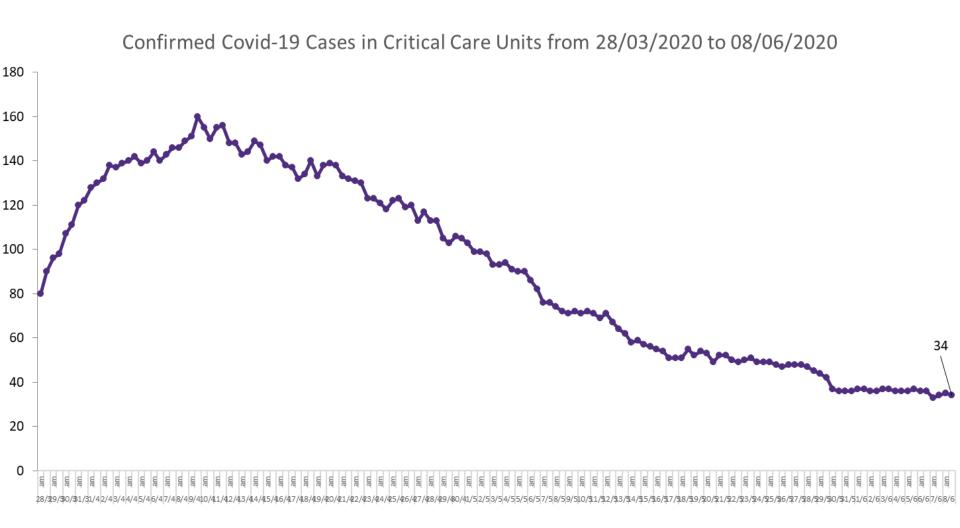


#### **Confirmed COVID-19 Cases in Critical Care Units**

Confirmed Covid-19 Cases in Critical Care Units (08/06/2020)



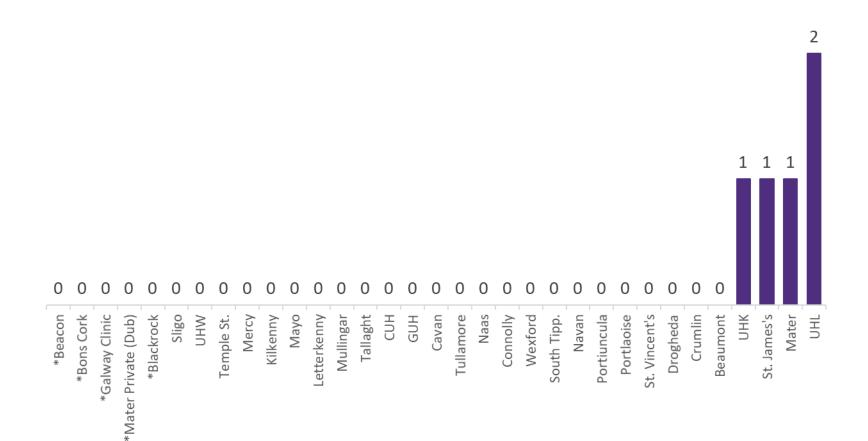
### **Confirmed COVID-19 Cases in Critical Care Units**



Source: ICU Bed Information System (National Office of Clinical Audit (NOCA))

### **Suspected COVID-19 Cases in Critical Care Units**

Suspected Covid-19 Cases in Critical Care Units (08/06/2020)



### **Suspected COVID-19 Cases in Critical Care Units**

