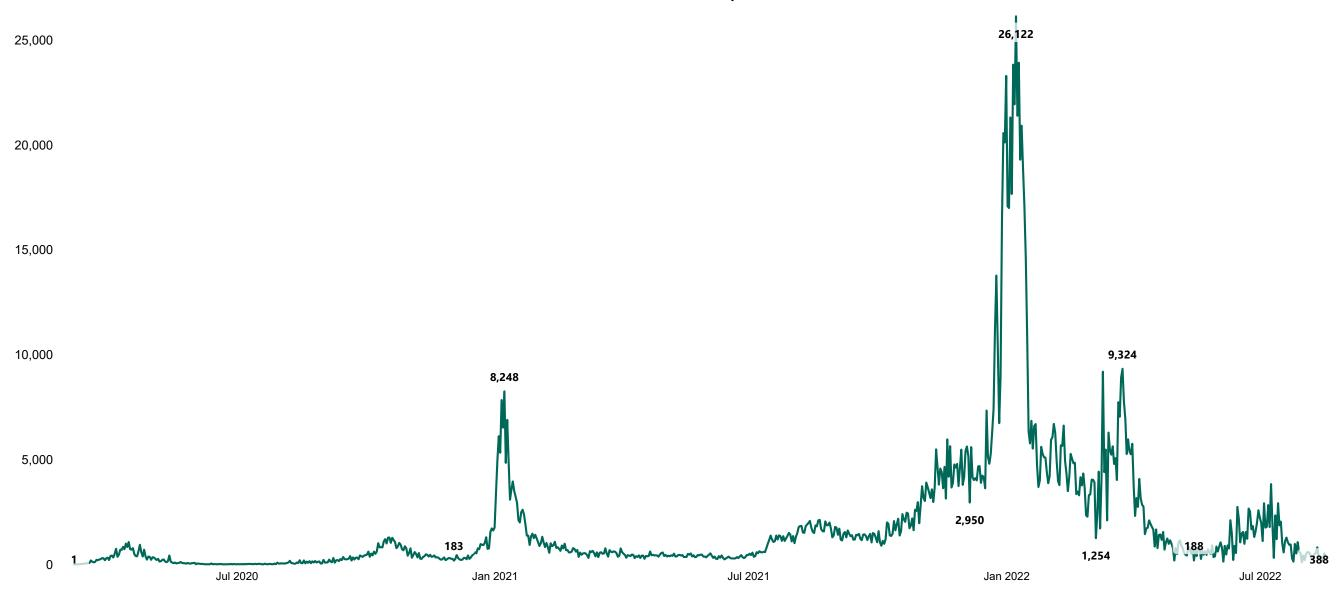
**COVID-19 Daily Operations Update Acute Hospitals** 

Performance Management and Improvement Unit

2000hrs Saturday 20th August 2022

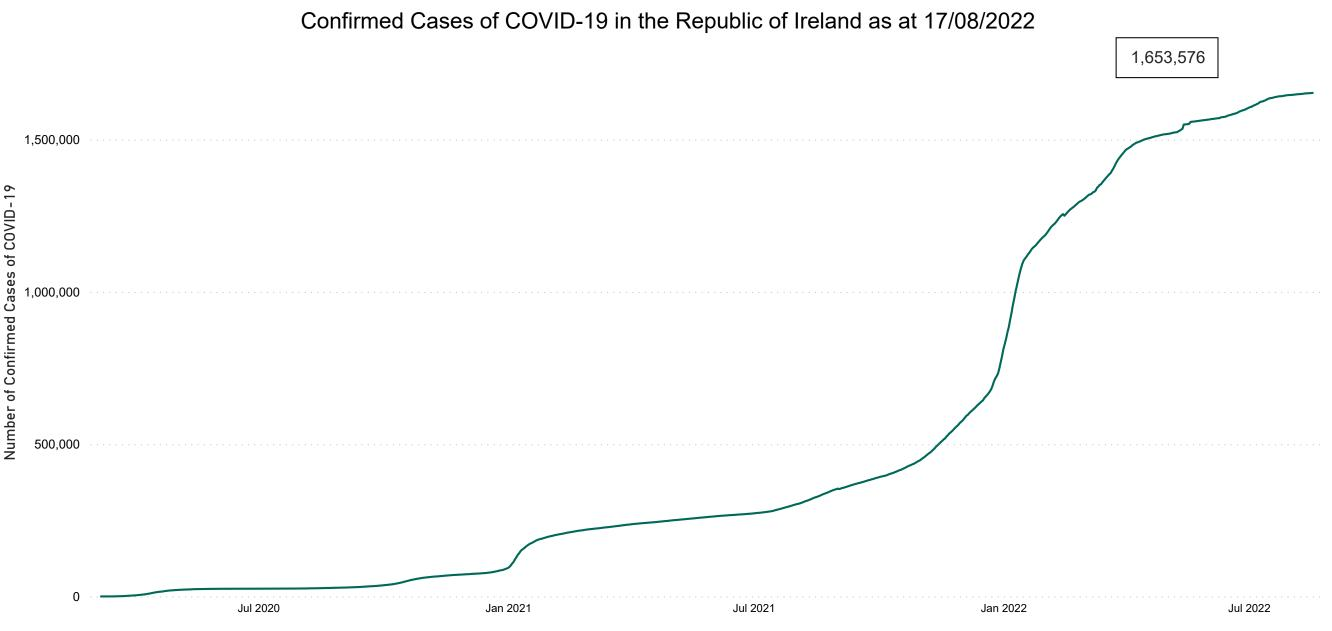
#### New Confirmed COVID-19 Cases in the Republic of Ireland as at 17/08/2022

New Confirmed COVID-19 Cases in the Republic of Ireland as at 17/08/2022



**Source:** Department of Health 2020, < https://www.gov.ie/en/news/7e0924-latest-updates-on-covid-19-coronavirus/> up to 05/09/21 and from <https://covid19ireland-geohive.hub.arcgis.com/> thereafter

### **Confirmed Cases of COVID-19 in the Republic of Ireland as at 17/08/2022**



**Source:** Department of Health 2020, < https://www.gov.ie/en/news/7e0924-latest-updates-on-covid-19-coronavirus/> up to 14/05/21 and from <https://covid19ireland-geohive.hub.arcgis.com/> thereafter

# Geographical Spread of COVID-19 Confirmed Cases and Suspected Cases across Acute Hospital Sites as at 20/08/2022 20:00



#### Total Confirmed COVID-19 Cases

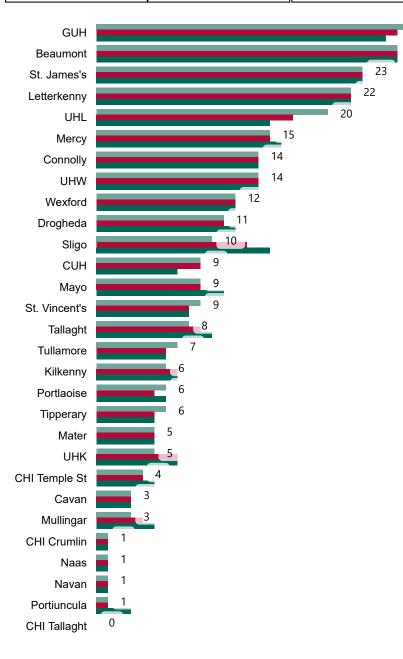
8am	2pm	8pm
285	278	278

27

26

Tullamore

0



#### Total Confirmed COVID-19 Cases (Past 24 Hours)

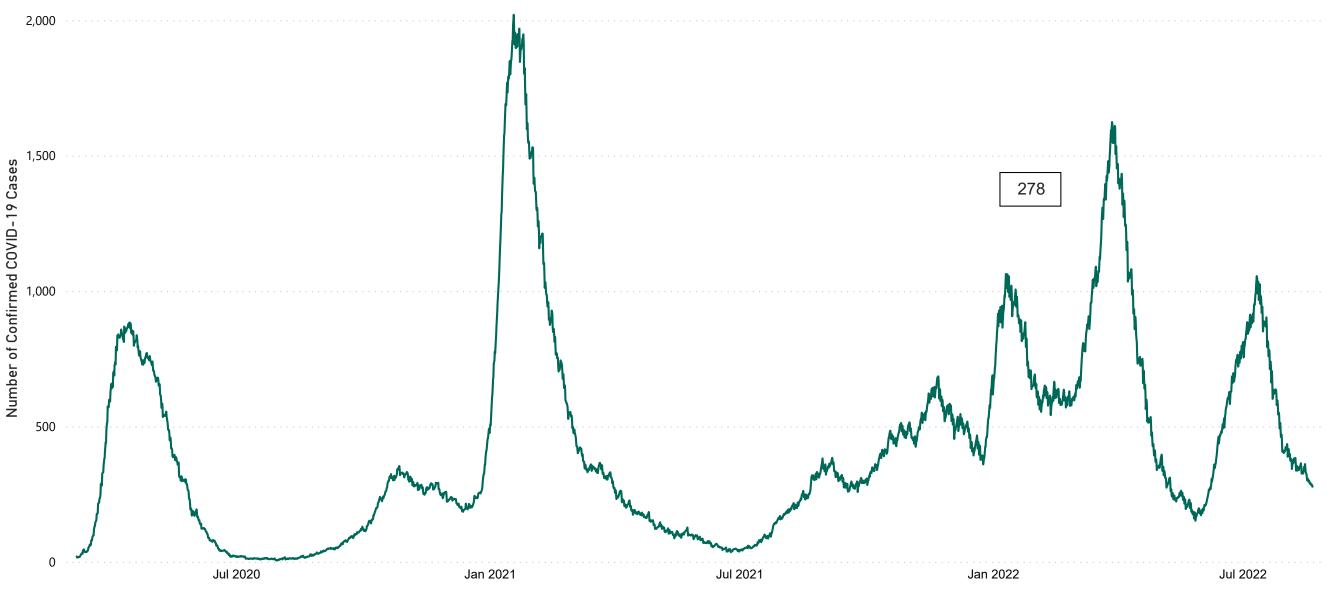
8am **46** Beaumont 6 GUH 5 UHK 4 Drogheda 3 Letterkenny 3 UHW 3 Connolly 2 Kilkenny 2 Mercy 2 Sligo 2 St. James's 2 Tallaght 2 Tipperary 2 Wexford 2 Cavan CHI Temple St CUH Mullingar St. Vincent's UHL 1 CHI Crumlin 0 CHI Tallaght 0 Mater 0 Mayo 0 Naas 0 Navan 0 Portiuncula 0 Portlaoise 0

#### Current Number of COVID-19 Suspected Cases

8am	1		2pm	8pm
70	)		63	49
St. James's				25
CHI Crumlin		4		
Tipperary	_	4		
UHL		3		
CHI Temple St	2			
Navan	2			
Sligo	2	-		
St. Vincent's	2			
Wexford	2	-		
Мауо	1			
Mullingar	1			
Naas	1			
Beaumont	0	_		
Cavan	0			
CHI Tallaght	0			
Connolly	0			
CUH	0			
Drogheda	0			
GUH	0			
Kilkenny	0			
Letterkenny	0			
Mater	0			
Mercy	0			
Portiuncula	0			
Portlaoise	0			
Tallaght	0			
Tullamore	0			
UHK	0			Daily Operations Update
UHW	0			Acute Hospitals   Page 4

# Number of Confirmed COVID-19 Cases Admitted across 29 acute sites (including CHI)

Number of Confirmed COVID-19 Cases Admitted on Site at 0800hrs, 1400hrs and 2000hrs



## Percentage Variance at <u>8am</u> of Confirmed COVID-19 cases Admitted Across 29 sites compared to the previous day

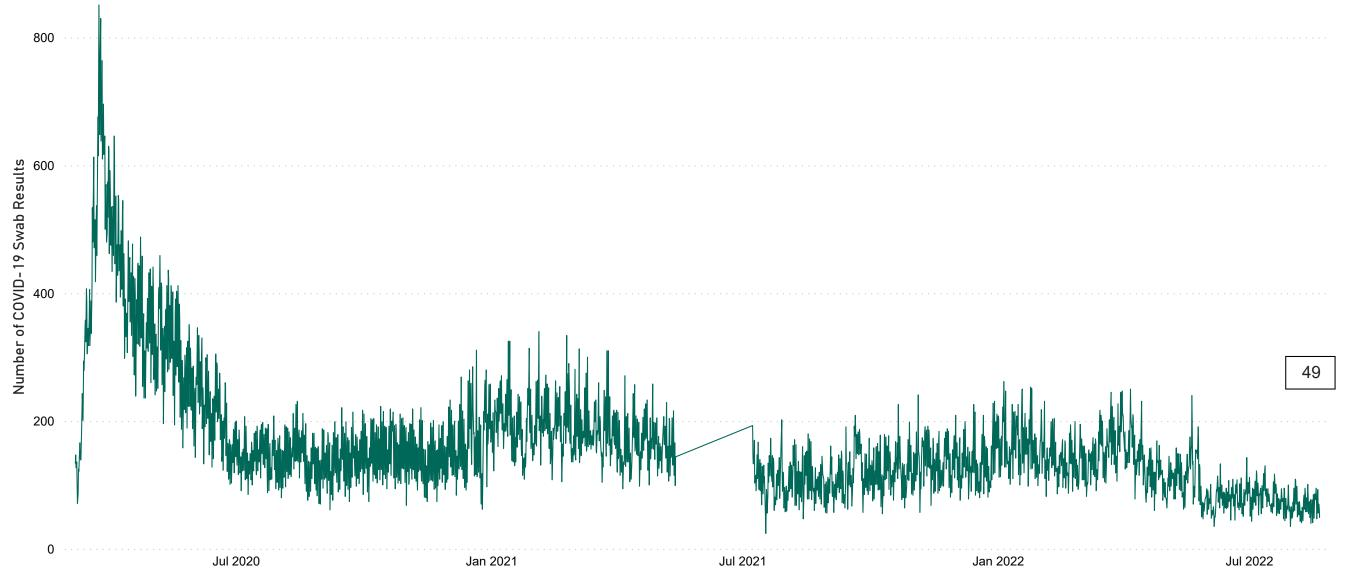
% Variance at 8am of confirmed COVID-19 cases admitted across 29 sites to the previous day

Jul 2020 Jan 2021 Jul 2021 Jan 2022 Jul 2022

-2.1%

# Number of Suspected COVID-19 Swab Results Awaited Across 29 acute sites as at 20/08/2022

Number of COVID-19 Swab Results Awaited at 0800hrs, 1400hrs and 2000hrs

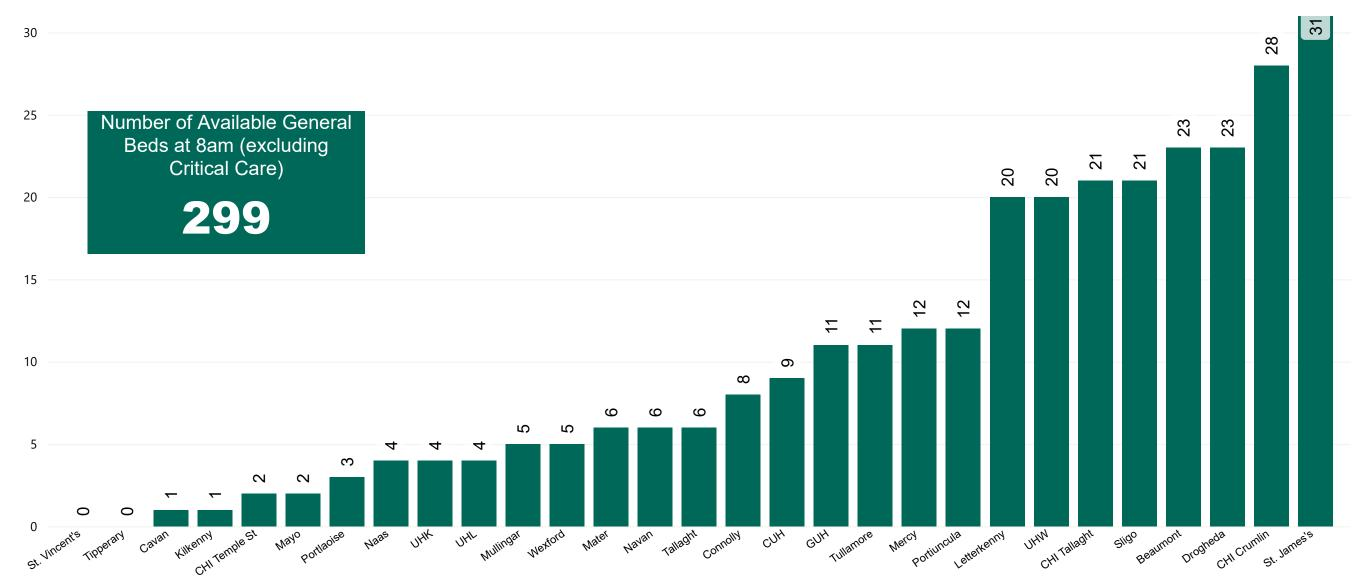


Source: SBAR Portal Note: There is no suspected C-19 data available from 14/05/2021 to 07/07/2021 due to the impacts of the cyber-attack.

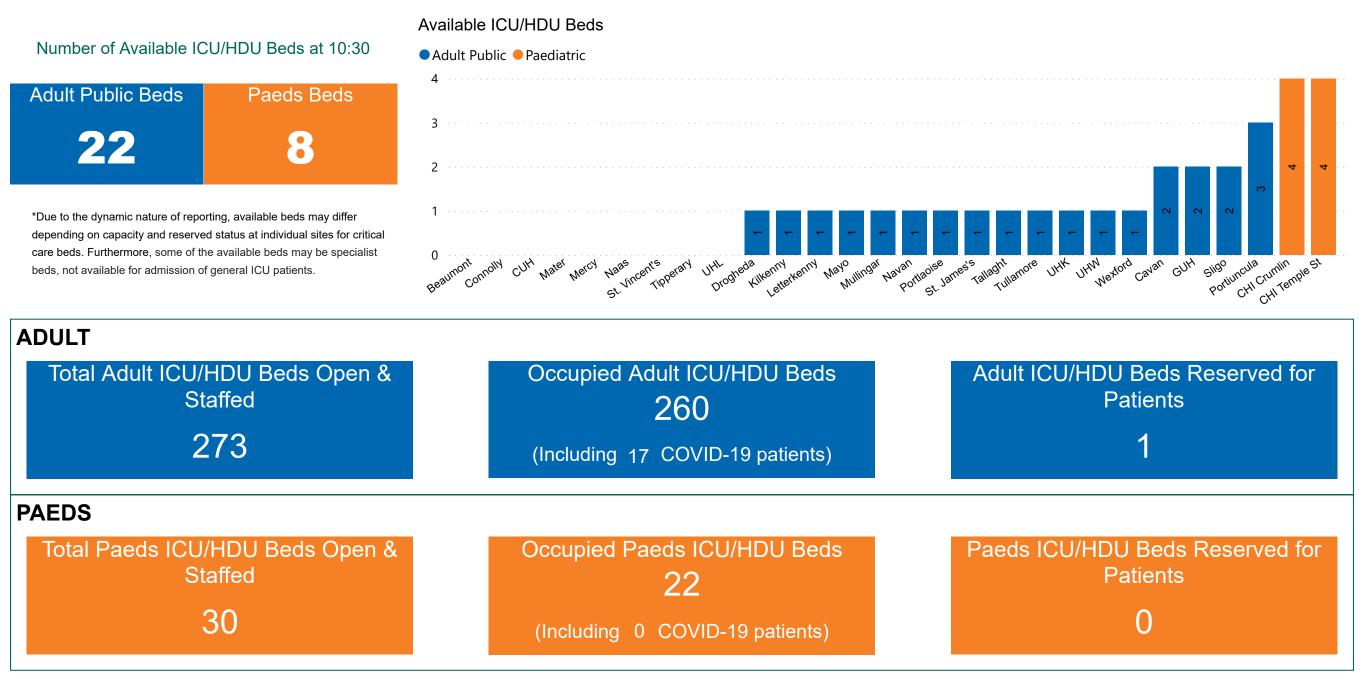
PMIU COVID-19 Daily Operations Update Acute Hospitals | Page 7

#### Number of Available General Beds on 20/08/2022

Number of Available General Beds



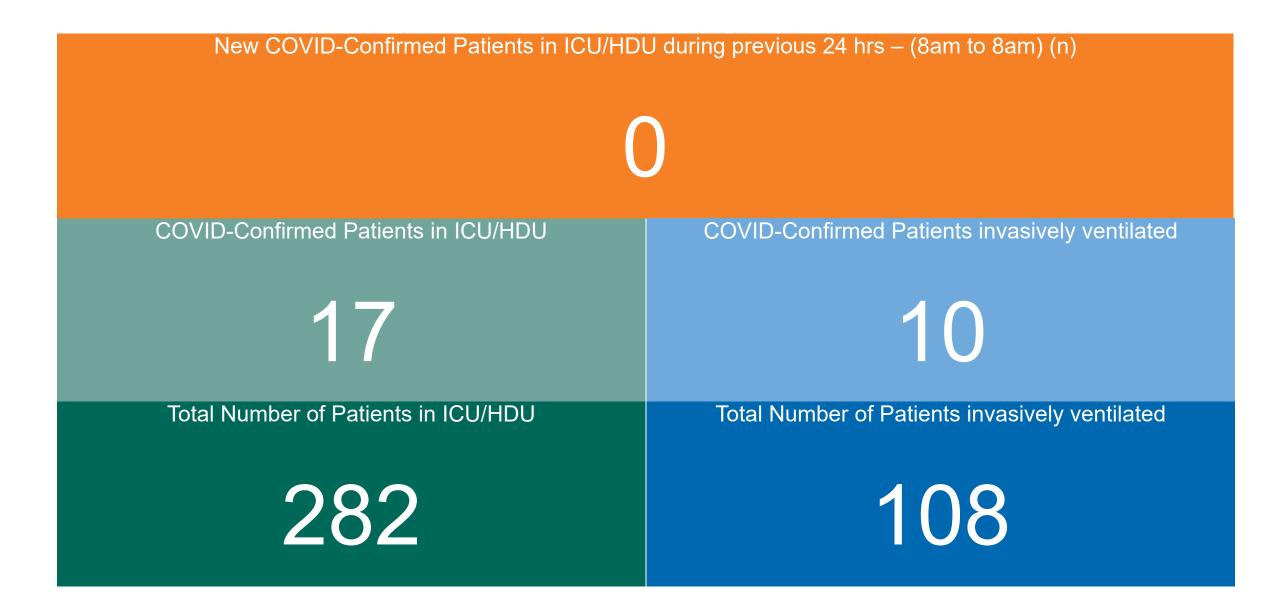
## Number of ICU/HDU Beds Available on 20/08/2022



Sources: (Critical Care Bed Vacancies) - ICU Bed Information System (National Office of Clinical Audit (NOCA))

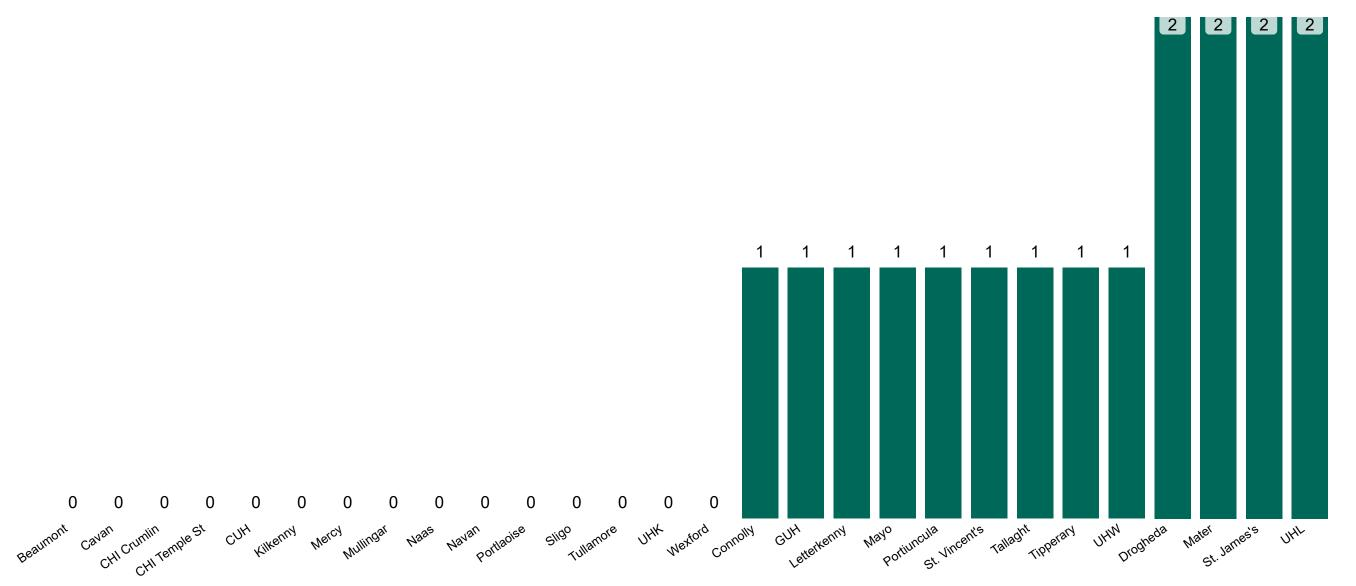
PMIU COVID-19 Daily Operations Update Acute Hospitals | Page 9

### ICU/HDU Summary as at 20/08/2022 10:30

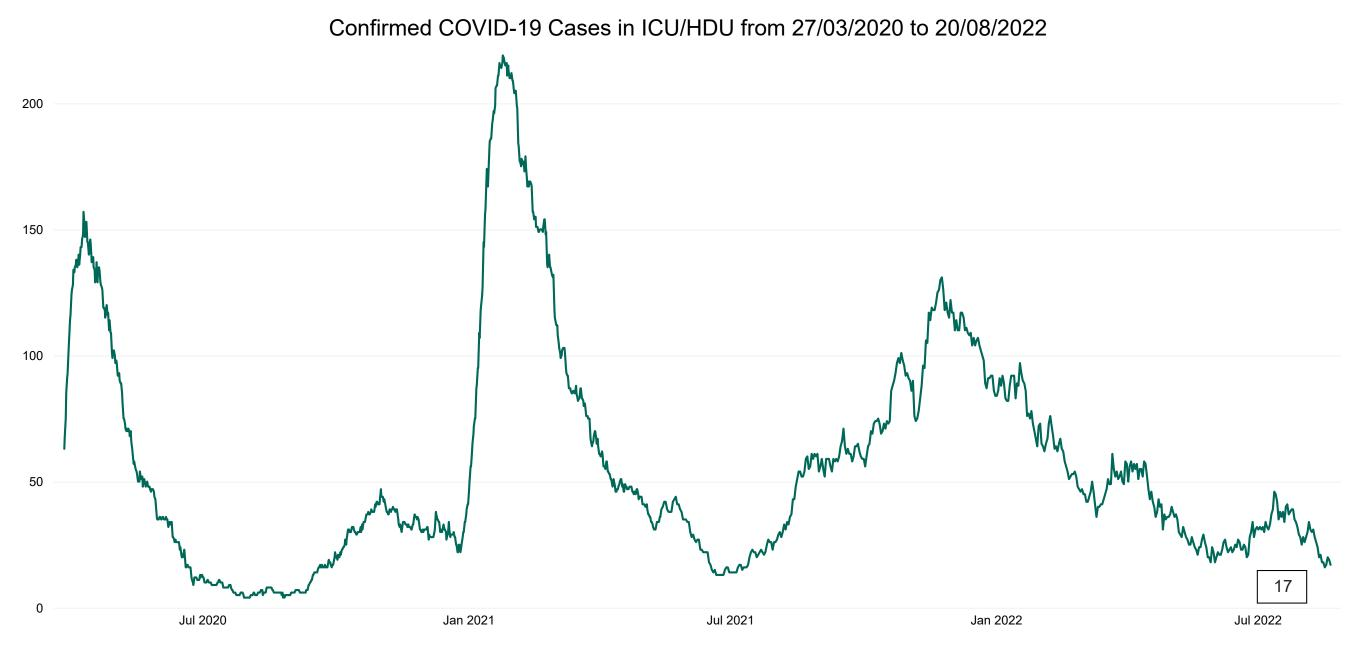


#### **Confirmed COVID-19 Cases in ICU/HDU**

Confirmed COVID-19 Cases in ICU/HDU 20/08/2022



### **Confirmed COVID-19 Cases in ICU/HDU**



# **DOCUMENT ENDS**