**COVID-19 Daily Operations Update Acute Hospitals** 

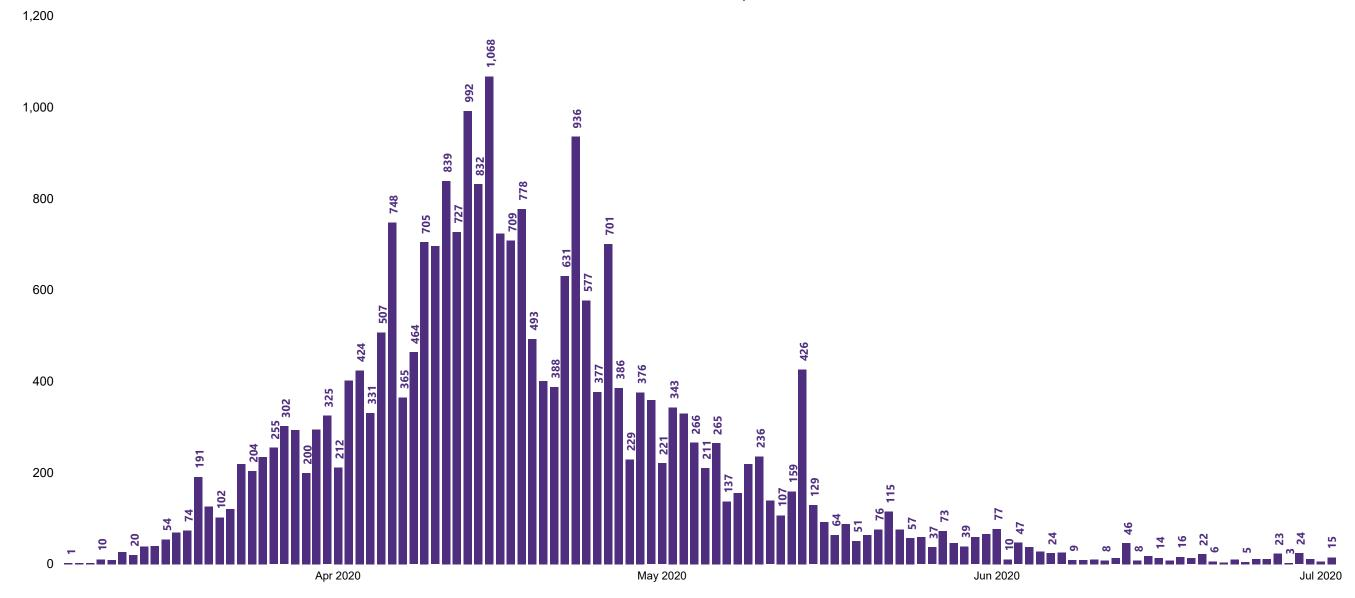
Performance Management and Improvement Unit

2000hrs Thursday 02 July 2020



### New Confirmed COVID-19 Cases in the Republic of Ireland as at 02/07/2020

New COVID-19 Cases in the Republic of Ireland as of 02/07/2020

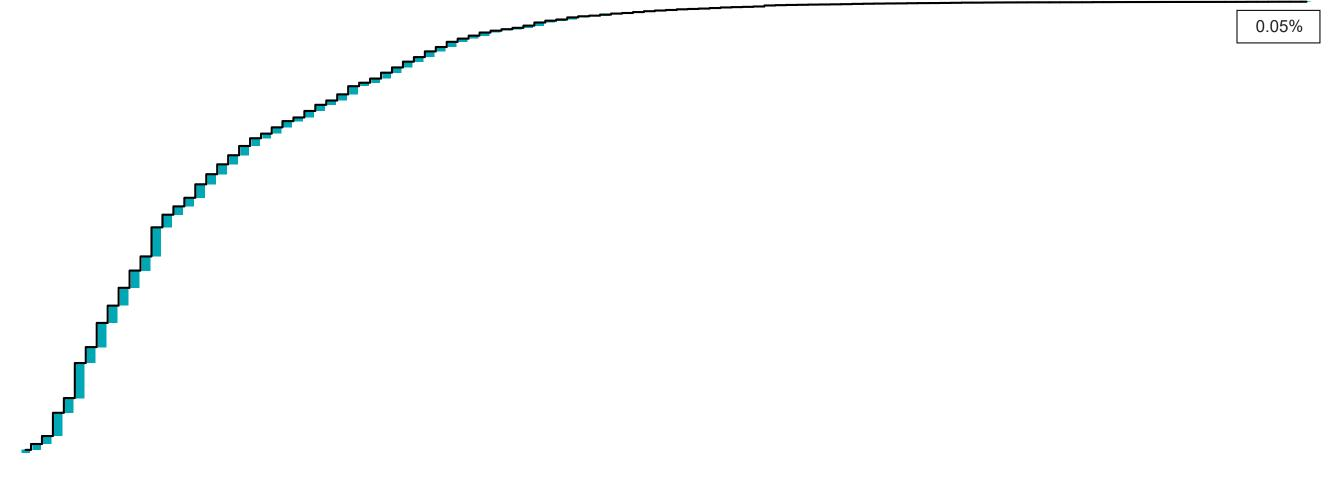


**Source:** Department of Health 2020, < https://www.gov.ie/en/news/7e0924-latest-updates-on-covid-19-coronavirus/>

Manual readjustment made on May 29th as HPSC data was modified and some cases de-notified

### Percentage Increase compared to the Previous Day as at 02/07/2020

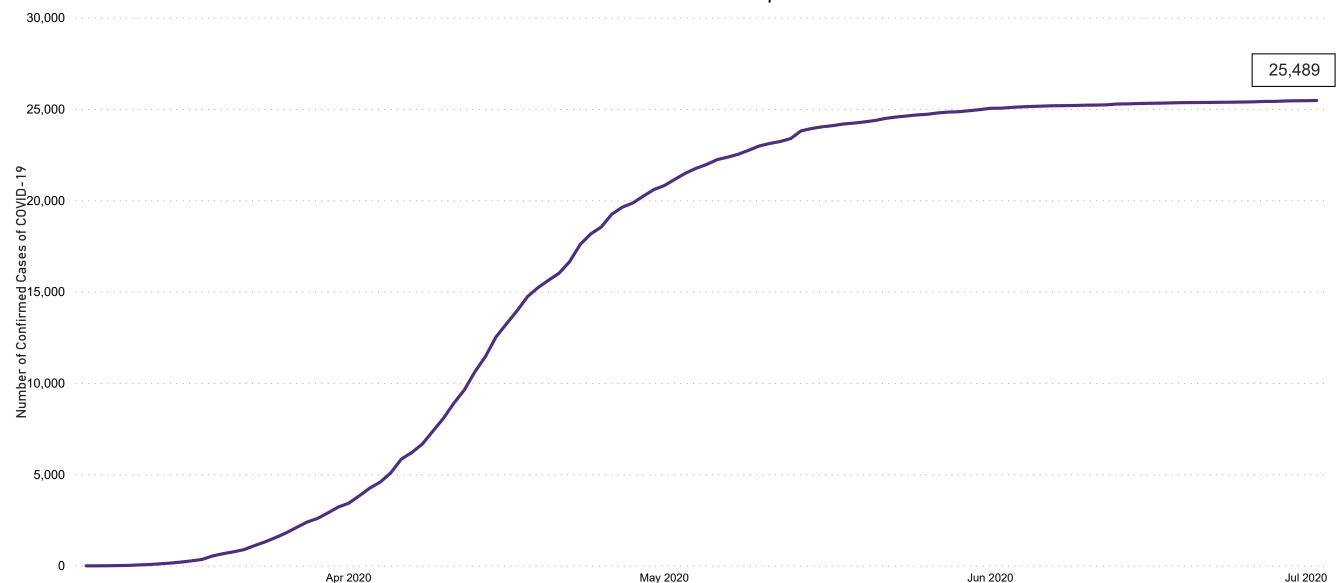
% Increase in total confirmed cases compared to the previous day since 06 March
\* Baseline is 13 cases at 05-March-2020



Apr 2020 May 2020 Jul 2020 Jul 2020

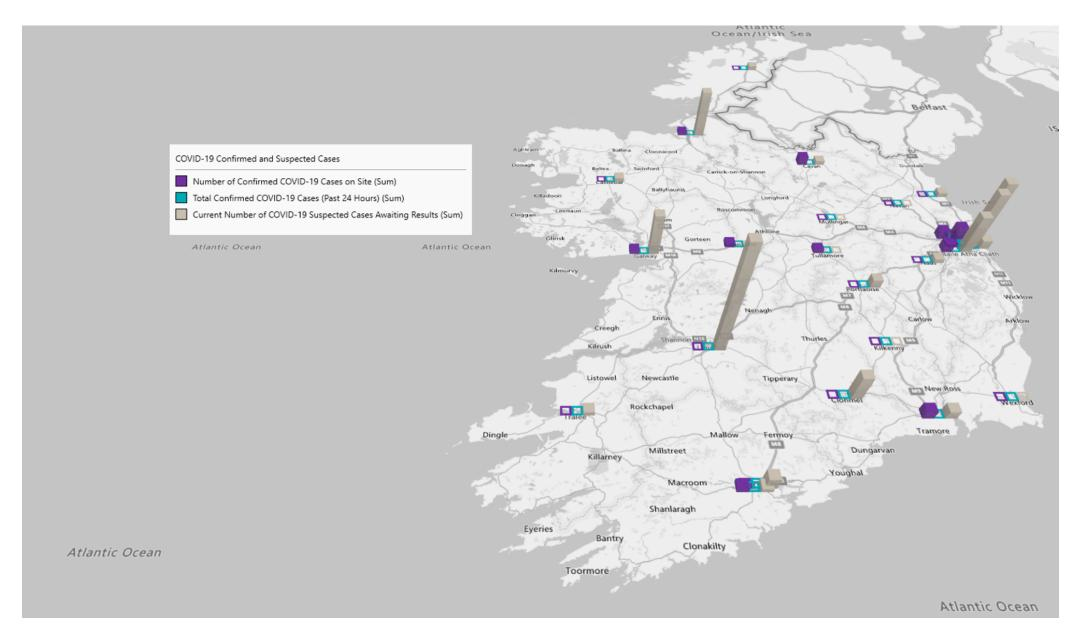
## Confirmed Cases of COVID-19 in the Republic of Ireland as at 02/07/2020

Confirmed Cases of COVID-19 in the Republic of Ireland as of 02/07/2020



**Source:** Department of Health 2020, < https://www.gov.ie/en/news/7e0924-latest-updates-on-covid-19-coronavirus/> Manual readjustment made on May 29th as HPSC data was modified and some cases de-notified.

## Geographical Spread of COVID-19 Confirmed Cases and Suspected Cases across Acute Hospital Sites as at 02/07/2020 20:00



#### Total Confirmed COVID-19 Cases

8am	2pm	8pm
18	20	20

Mater

Cavan

Connolly

Tallaght

CHI Crumlin

Portiuncula

Tullamore

CHI Tallaght

Drogheda

Kilkenny

Mayo

Mercy

Naas

Navan

Portlaoise

South Tipp

St. James's

St. Vincent's

UHK

UHL

Wexford 0

0

0

Mullingar

Letterkenny

CHI Temple St

UHW

CUH

GUH

Sligo

Beaumont

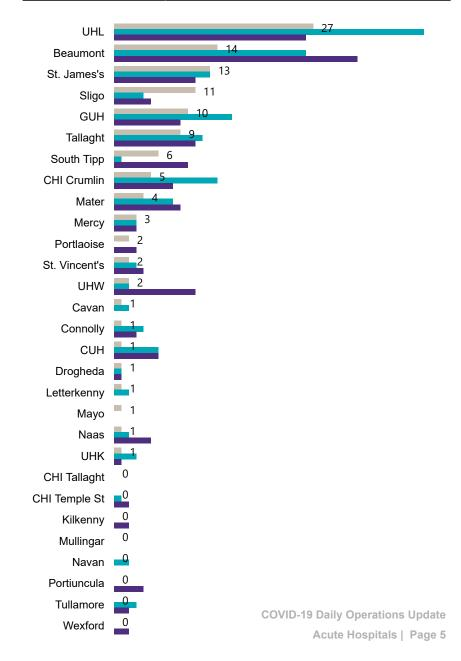
#### Total Confirmed COVID-19 Cases (Past 24 Hours)

8am	2pm	8pm
1	0	2



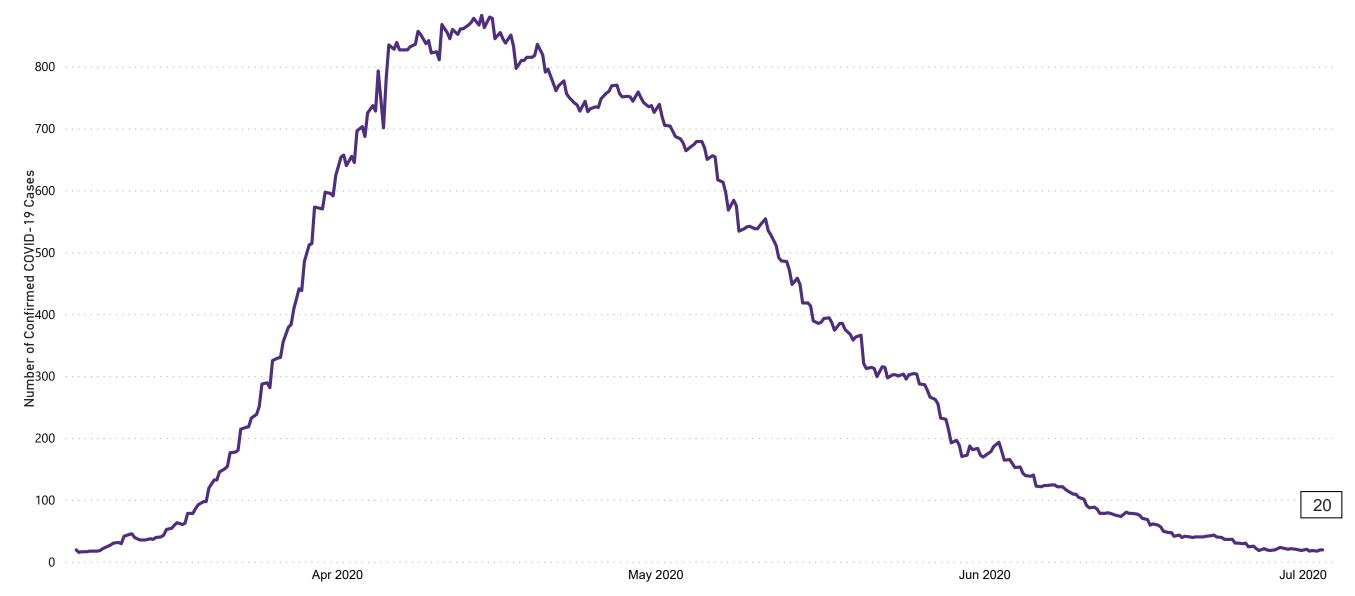
#### Current Number of COVID-19 Suspected Cases

8am	2pm	8pm
171	170	116



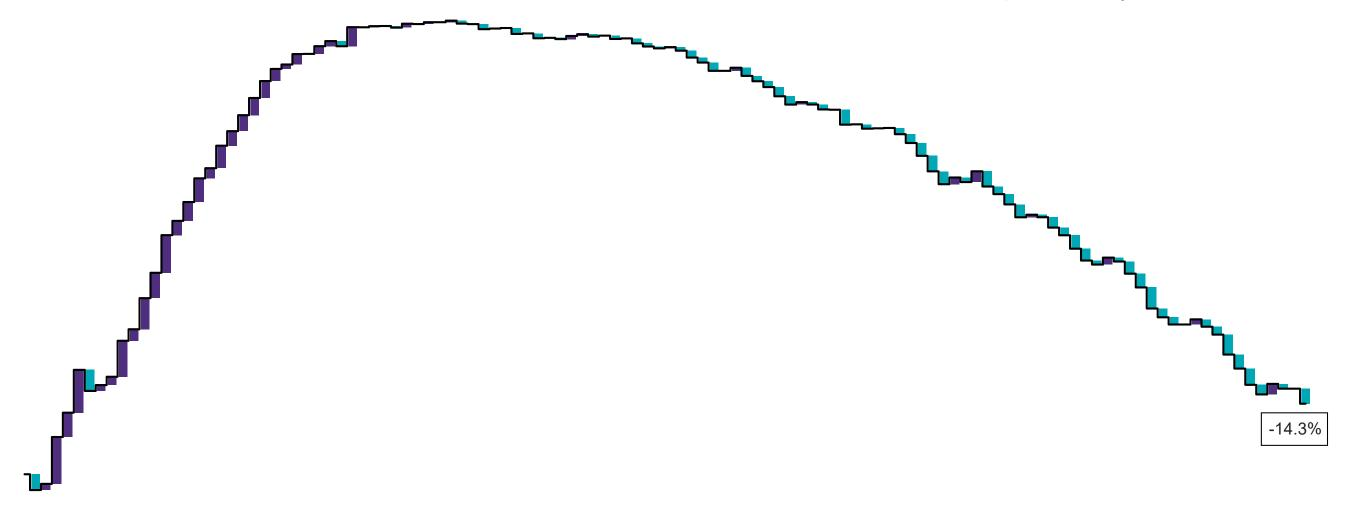
# Number of Confirmed COVID-19 Cases Admitted across 29 acute sites (including CHI)

Number of Confirmed COVID-19 Cases Admitted on Site at 0800hrs, 1400hrs and 2000hrs



## Percentage Variance at <u>8am</u> of Confirmed COVID-19 cases Admitted Across 29 sites compared to the previous day

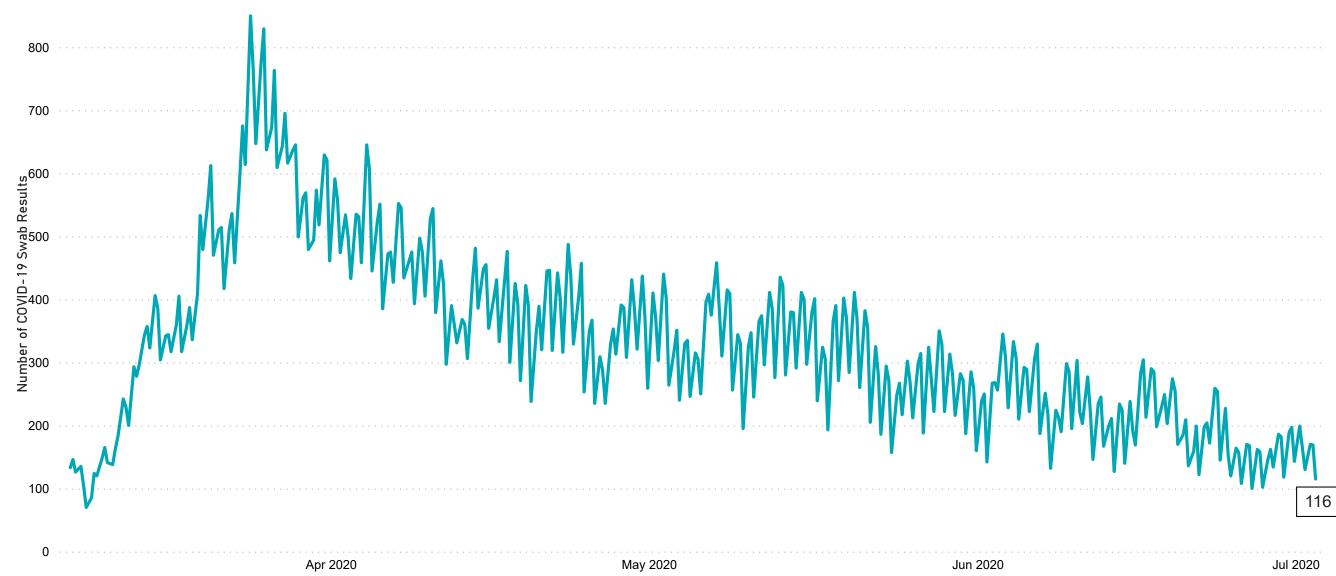
% Variance at 8am of confirmed COVID-19 cases admitted across 29 sites to the previous day



Apr 2020 May 2020 Jun 2020 Jun 2020 Jul 2020

## Number of Suspected COVID-19 Swab Results Awaited Across 29 acute sites as at 02/07/2020

Number of COVID-19 Swab Results Awaited at 0800hrs, 1400hrs and 2000hrs



### Number of Vacant Beds and Critical Beds Available on 02/07/2020

(Note HSE COVID-19 Surge plan includes significant additional Critical Care Beds in addition to those indicated below)

Total Critical Care Beds

425

Total Critical Care Beds Open & Staffed 342

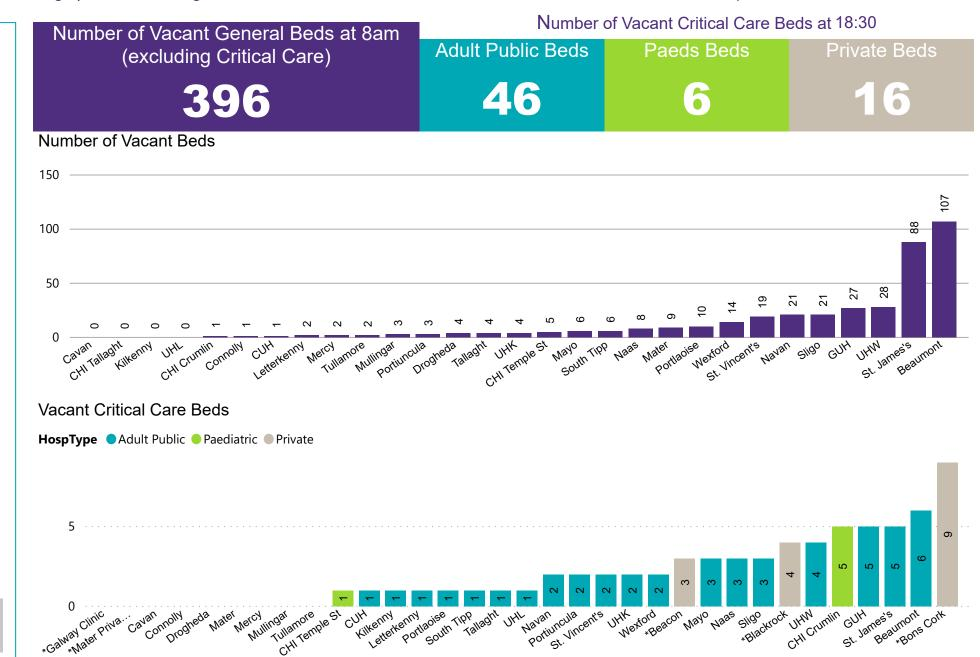
Occupied Critical Care Beds

263

(Including 10 COVID-19 patients)

Available Adult Public Critical
Care Beds
46 \*

\*Due to the dynamic nature of reporting, available beds may differ depending on capacity and reserved status at individual sites for critical care beds

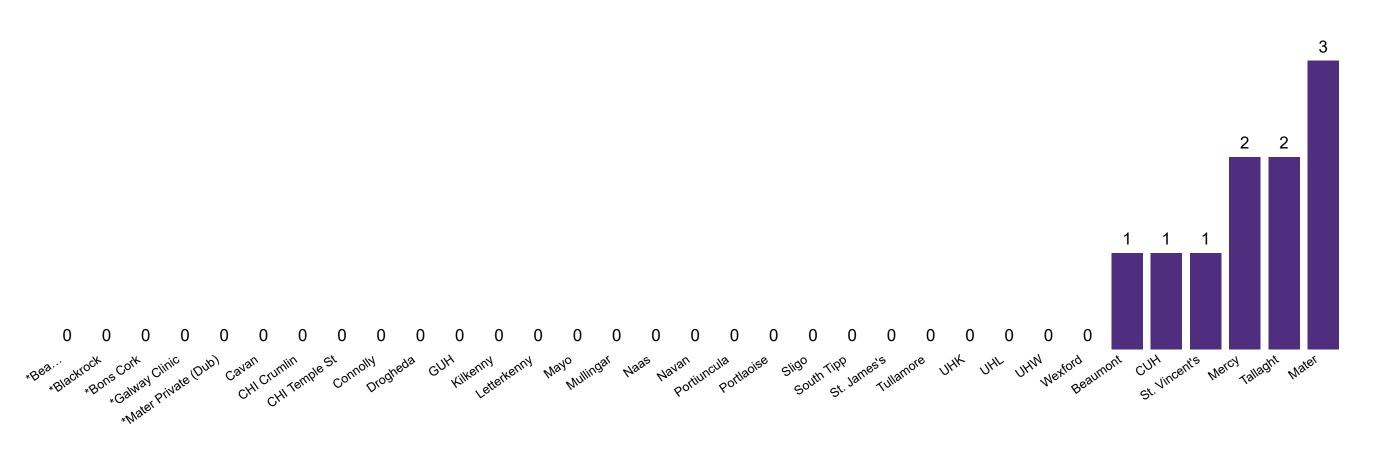


## **Critical Care Summary as at 02/07/2020 18:30**

Confirmed COVID-19 cases in Critical Care Units	Suspected COVID-19 cases in Critical Care Units
10	6
COVID-19 Deaths in Critical Care Units during previous 24hrs (8am to 8am) – update at 10am daily	Suspected COVID-19 Deaths in Critical Care during previous 24hrs (8am to 8am) – update at 10am daily
	0
Confirmed COVID-19 Ventilated cases	Suspected COVID-19 Ventilated cases
7	2

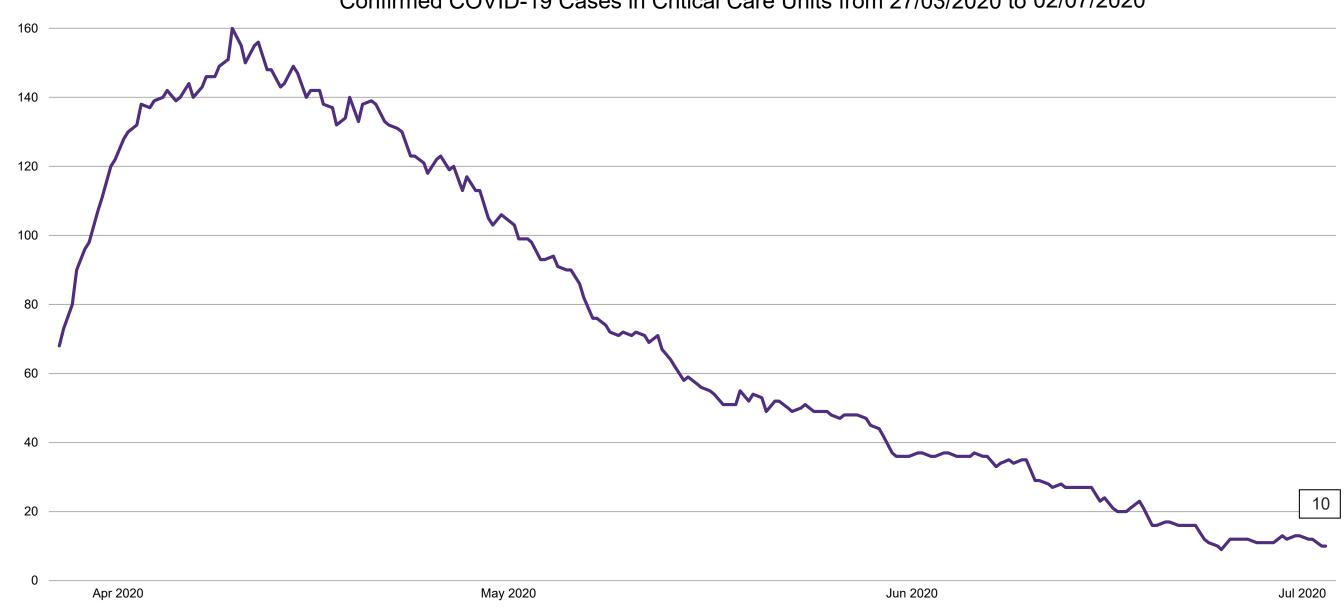
### **Confirmed COVID-19 Cases in Critical Care Units**

Confirmed COVID-19 Cases in Critical Care Units 02/07/2020



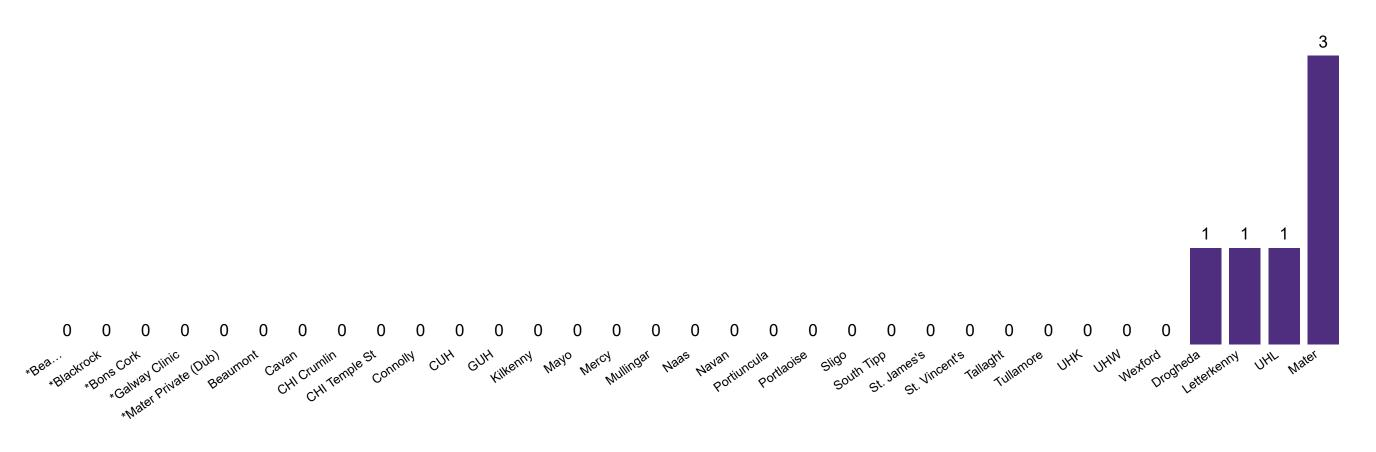
### **Confirmed COVID-19 Cases in Critical Care Units**





### **Suspected COVID-19 Cases in Critical Care Units**

Suspected COVID-19 Cases in Critical Care Units 02/07/2020



## **Suspected COVID-19 Cases in Critical Care Units**

Suspected COVID-19 Cases in Critical Care Units from 31/03/2020 to 02/07/2020

