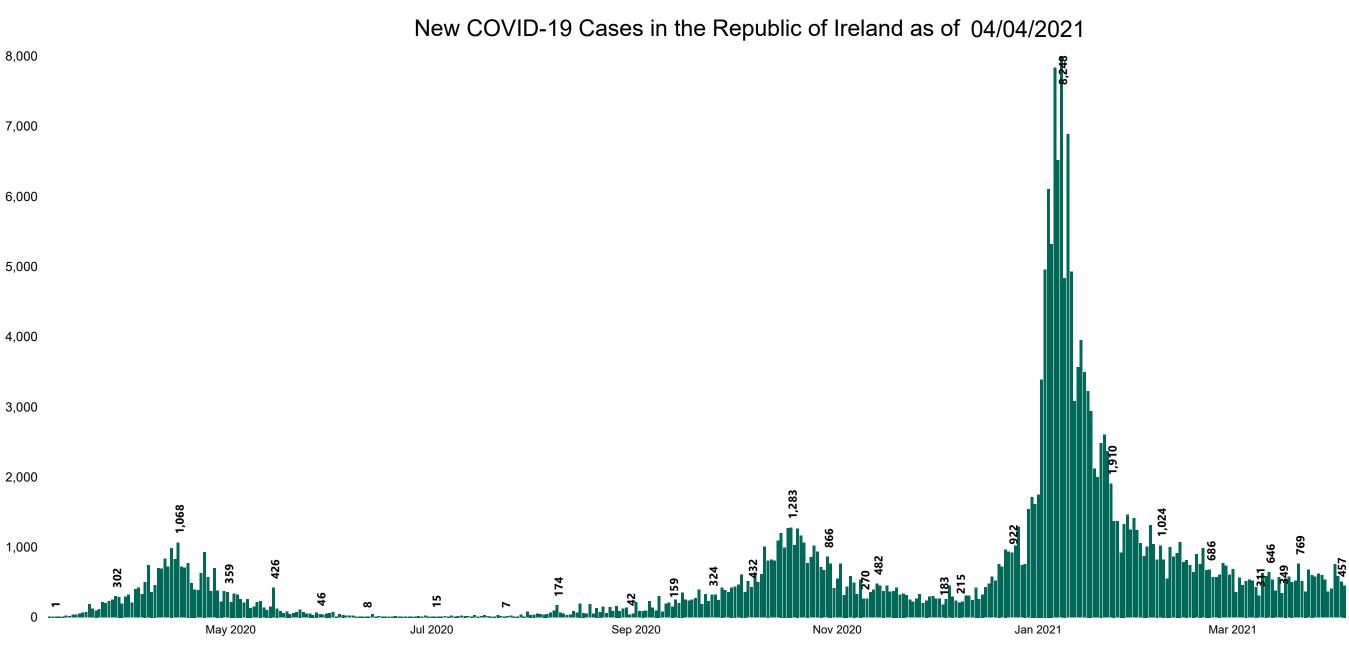
**COVID-19 Daily Operations Update Acute Hospitals** 

Performance Management and Improvement Unit

2000hrs Sunday 04th April 2021



## New Confirmed COVID-19 Cases in the Republic of Ireland as at 04/04/2021



Source: Department of Health 2020, < https://www.gov.ie/en/news/7e0924-latest-updates-on-covid-19-coronavirus/>

### Percentage Increase compared to the Previous Day as at 04/04/2021

% Increase in total confirmed cases compared to the previous day since 06 March \* Baseline is 13 cases at 05-March-2020

Sep 2020



Source: Department of Health 2020, < https://www.gov.ie/en/news/7e0924-latest-updates-on-covid-19-coronavirus/>

Jul 2020

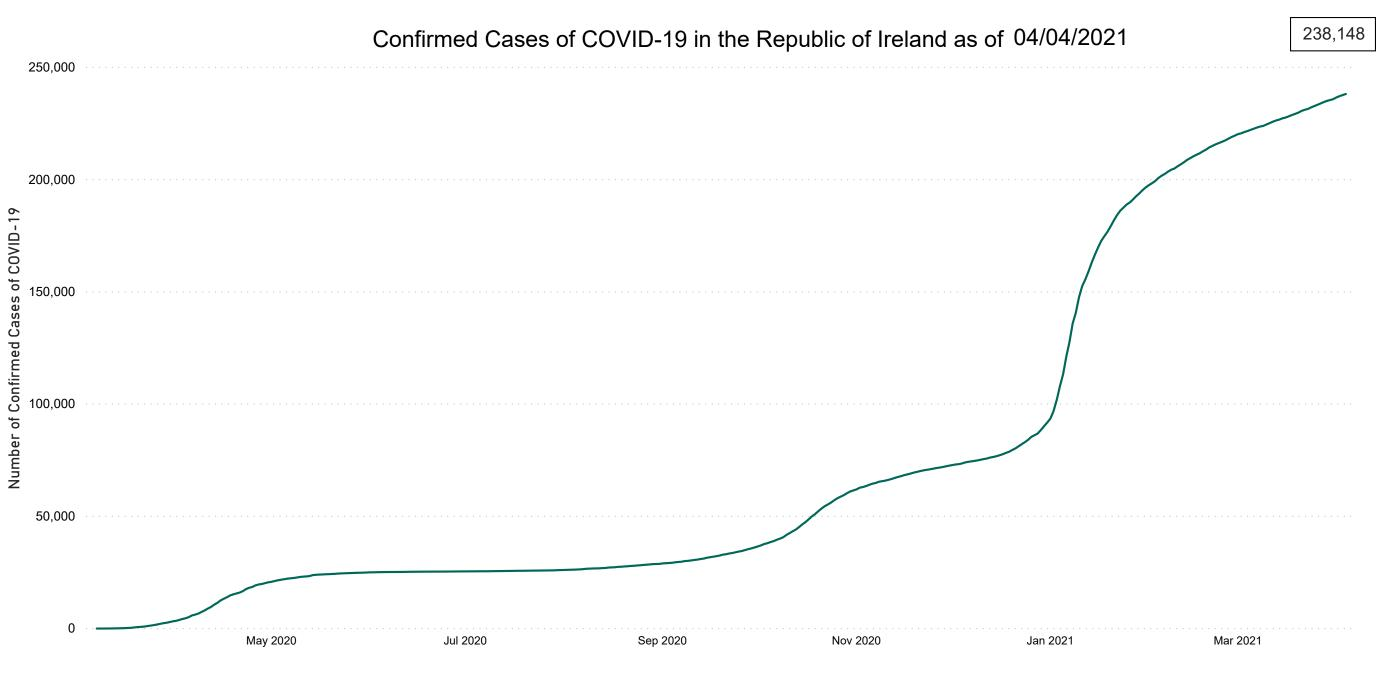
May 2020

Mar 2021

Jan 2021

Nov 2020

# Confirmed Cases of COVID-19 in the Republic of Ireland as at 04/04/2021



### Geographical Spread of COVID-19 Confirmed Cases and Suspected Cases across Acute Hospital Sites as at 04/04/2021 20:00



### Total Confirmed COVID-19 Cases

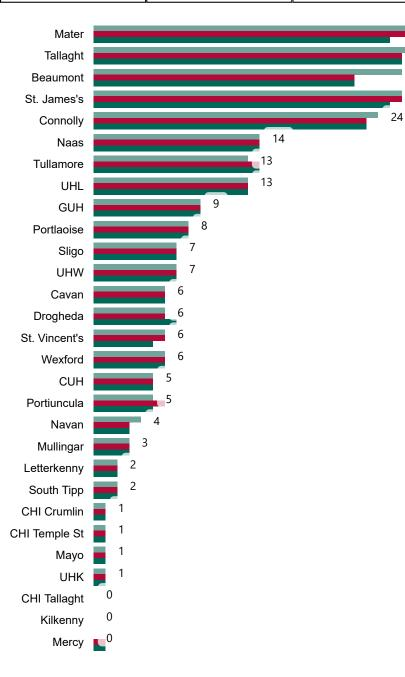
8am	2pm	8pm
242	246	250

27

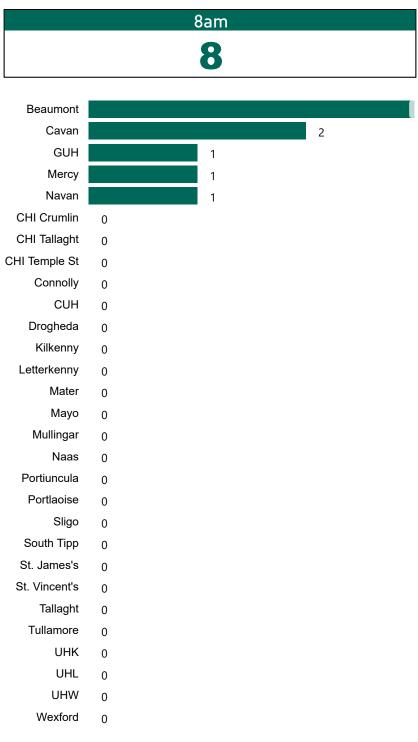
27

26

26



### Total Confirmed COVID-19 Cases (Past 24 Hours)



### Current Number of COVID-19 Suspected Cases

8am		2pm	8pm
15	6	135	120
St. James's			50
Beaumont		18	
CHI Crumlin	6		
Mullingar	5		
St. Vincent's	5		
UHW	5		
Sligo	4		
Tallaght	4		
Naas	3		
UHK	3		
Cavan	2		
GUH	2		
Мауо	2		
South Tipp	2		
UHL	2	_	
CHI Tallaght	1		
Connolly	1		
Drogheda	1		
Kilkenny	1		
Mater	1		
Portiuncula	1		
Wexford	1		
CHI Temple St	0		
CUH	0		
Letterkenny	0		
Mercy	0		
Navan	0		
Portlaoise	0		9 Daily Operations Unda
			M LEADY LIDORATIONS LIDOA

0

Tullamore

PMIU COVID-19 Daily Operations Update Acute Hospitals | Page 5

# Number of Confirmed COVID-19 Cases Admitted across 29 acute sites (including CHI)

Number of Confirmed COVID-19 Cases Admitted on Site at 0800hrs, 1400hrs and 2000hrs 2000 1500 Number of Confirmed COVID-19 Cases 1000 500 250 0 May 2020 Jul 2020 Sep 2020 Mar 2021 Nov 2020 Jan 2021

PMIU COVID-19 Daily Operations Update Acute Hospitals | Page 6

# Percentage Variance at <u>8am</u> of Confirmed COVID-19 cases Admitted Across 29 sites compared to the previous day

% Variance at 8am of confirmed COVID-19 cases admitted across 29 sites to the previous day

May 2020

Jul 2020

Sep 2020

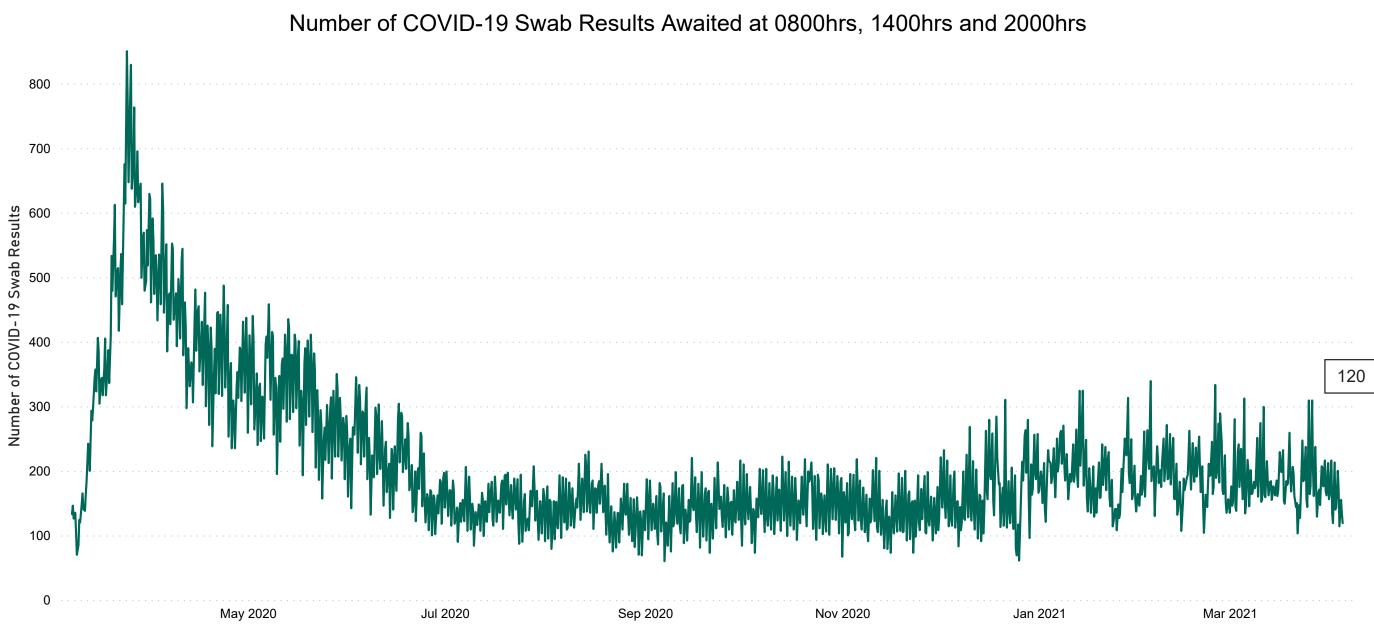
Nov 2020

Jan 2021

Mar 2021

0.0%

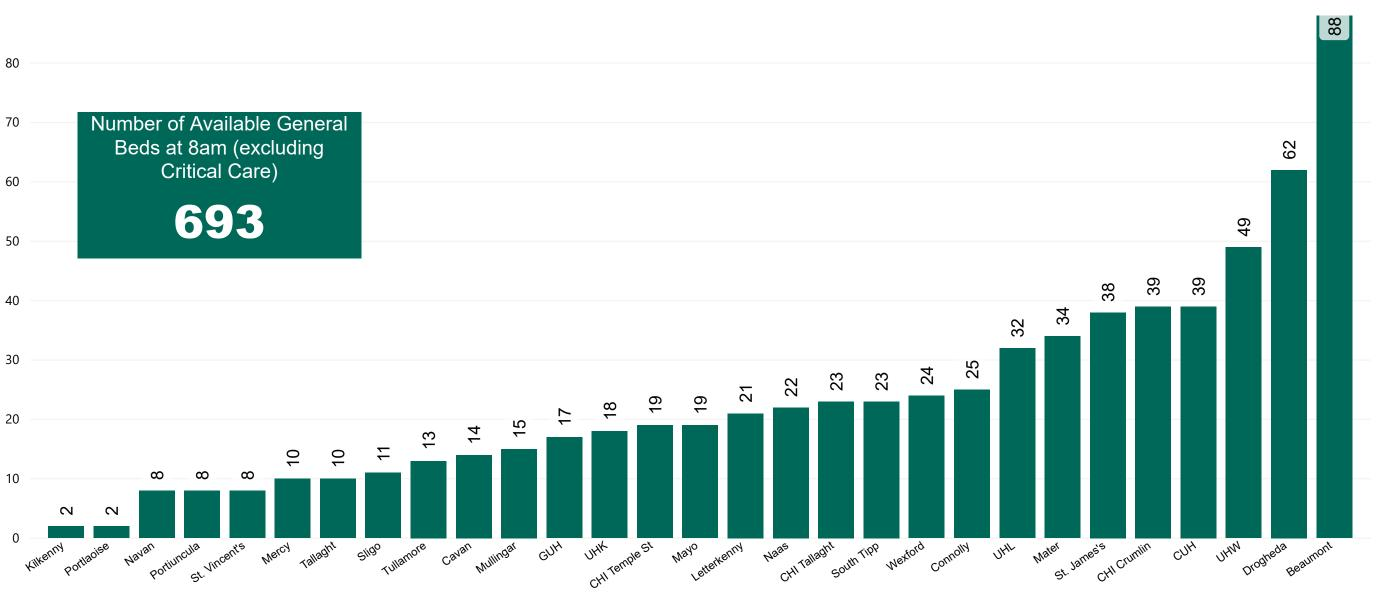
# Number of Suspected COVID-19 Swab Results Awaited Across 29 acute sites as at 04/04/2021



PMIU COVID-19 Daily Operations Update Acute Hospitals | Page 8

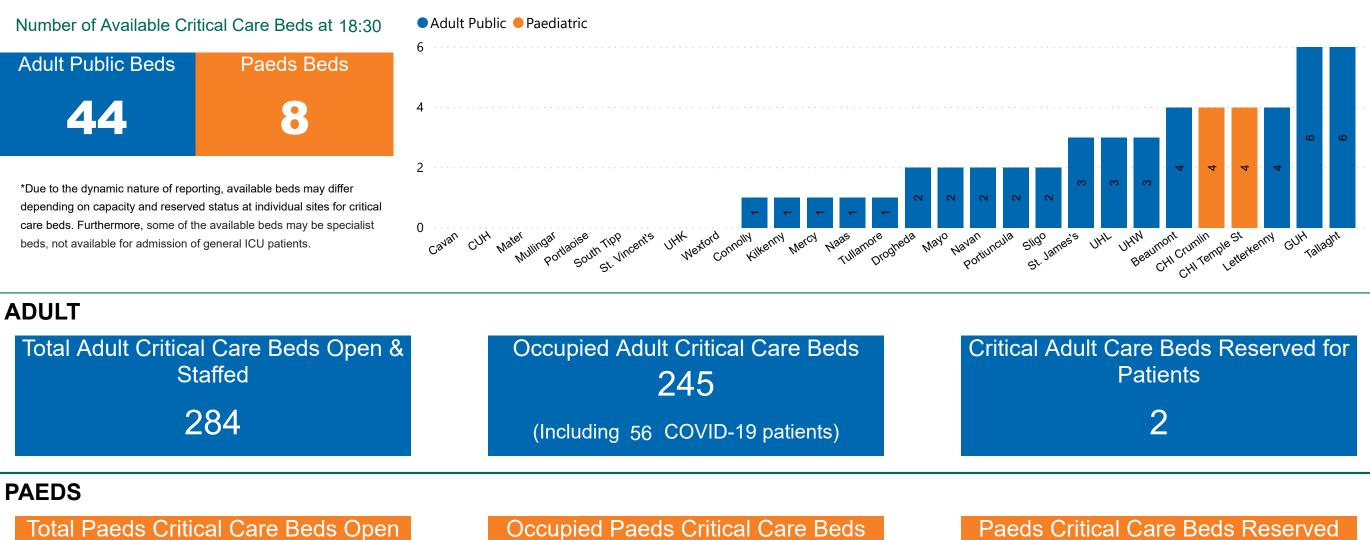
### Number of Available General Beds on 04/04/2021

Number of Available General Beds



## Number of Critical Beds Available on 04/04/2021

Available Critical Care Beds



22

(Including 0 COVID-19 patients)

Sources: (Critical Care Bed Vacancies) - ICU Bed Information System (National Office of Clinical Audit (NOCA))

& Staffed

30

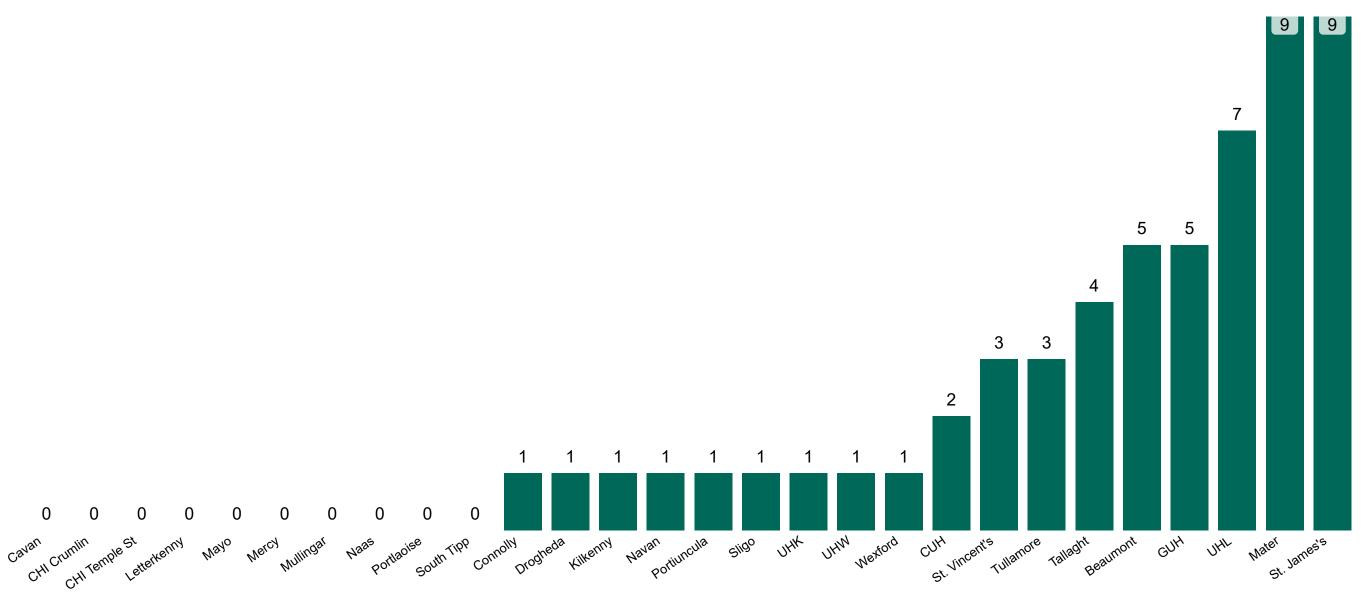
for Patients

# **Critical Care Summary as at 04/04/2021 18:30**

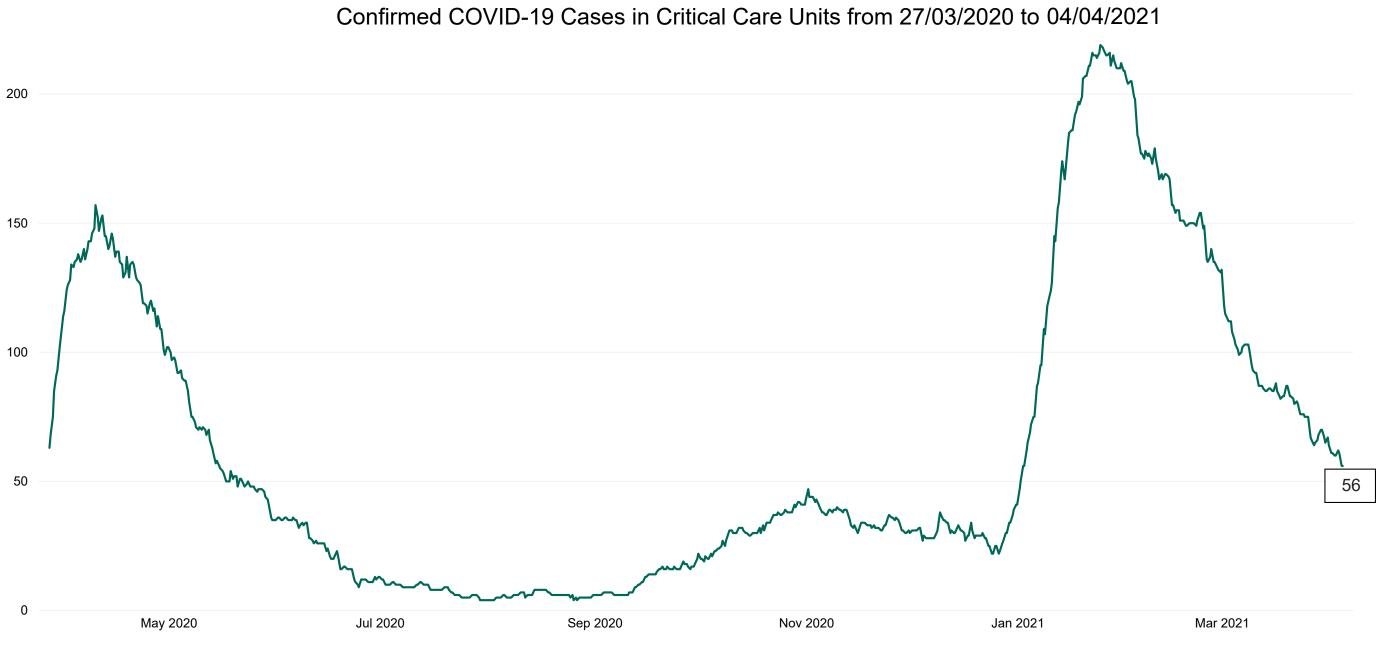
Confirmed COVID-19 cases in Critical Care Units	Suspected COVID-19 cases in Critical Care Units	
56	6	
COVID-19 Deaths in Critical Care Units during previous 24hrs (8am to 8am) – update at 10am daily	Suspected COVID-19 Deaths in Critical Care during previous 24hrs (8am to 8am) – update at 10am daily	
2	0	
Confirmed COVID-19 Ventilated cases	Suspected COVID-19 Ventilated cases	
37	2	

### **Confirmed COVID-19 Cases in Critical Care Units**

Confirmed COVID-19 Cases in Critical Care Units 04/04/2021

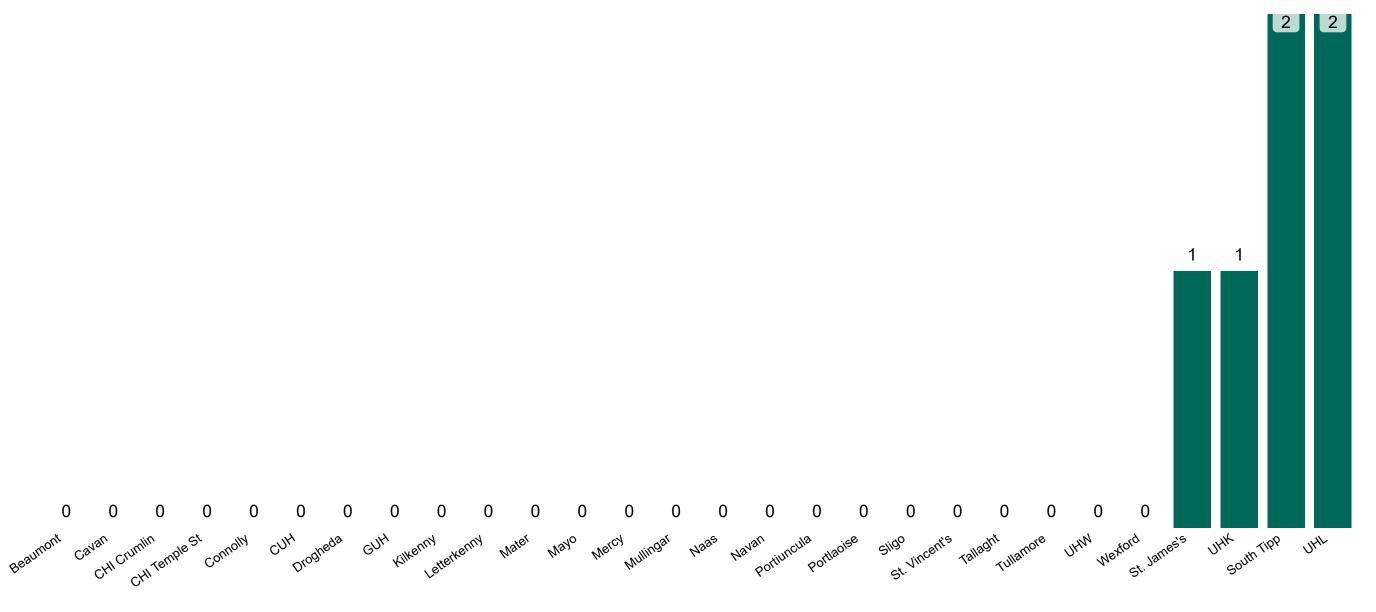


## **Confirmed COVID-19 Cases in Critical Care Units**



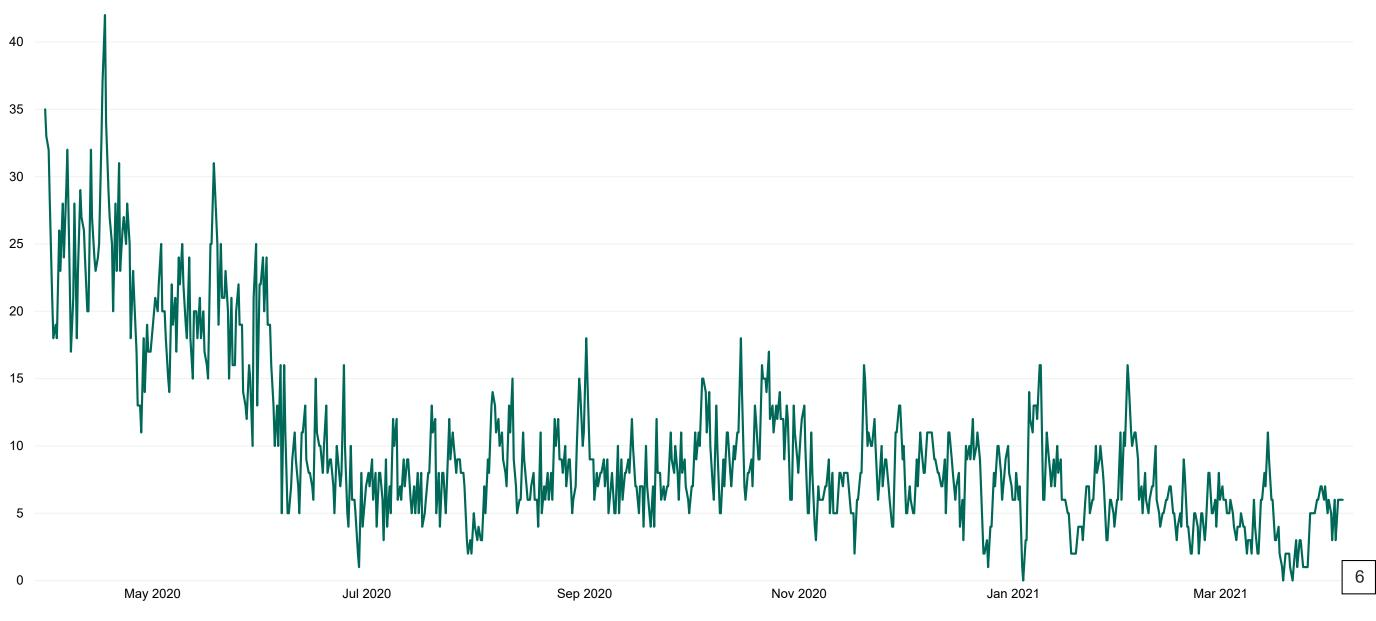
### **Suspected COVID-19 Cases in Critical Care Units**

Suspected COVID-19 Cases in Critical Care Units 04/04/2021



## **Suspected COVID-19 Cases in Critical Care Units**

Suspected COVID-19 Cases in Critical Care Units from 31/03/2020 to 04/04/2021



# **DOCUMENT ENDS**