# **COVID-19 Daily Operations Update Acute Hospitals**

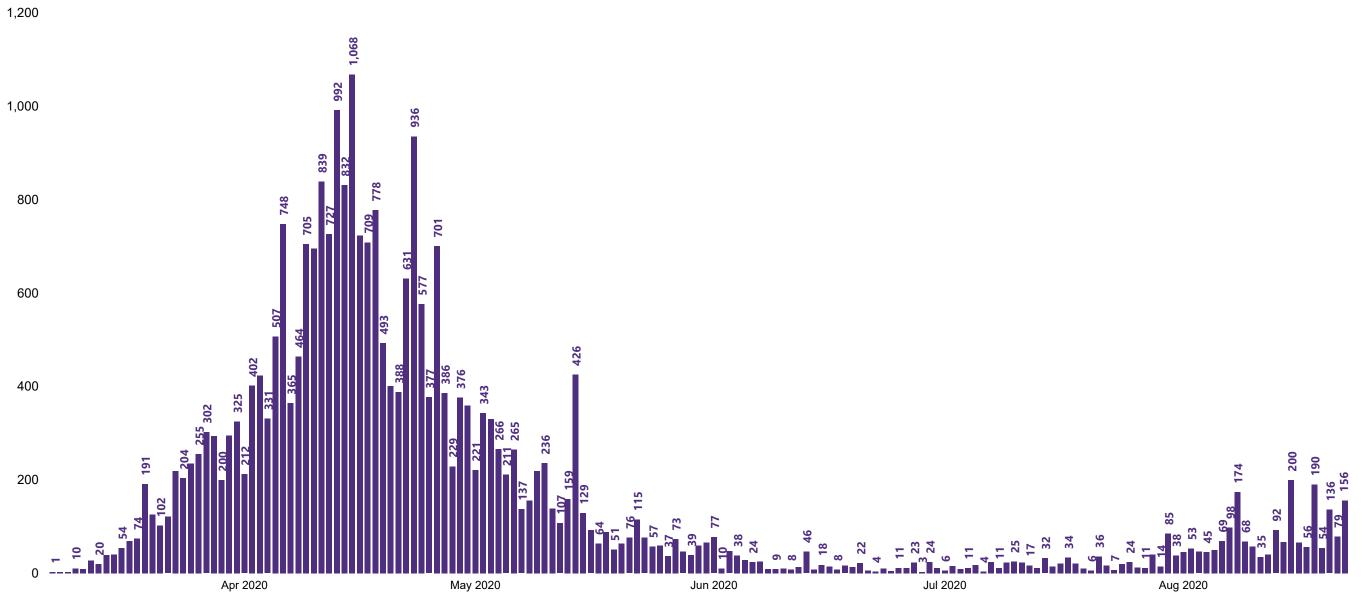
Performance Management and Improvement Unit

2000hrs Saturday 22nd August 2020



## New Confirmed COVID-19 Cases in the Republic of Ireland as at 22/08/2020

New COVID-19 Cases in the Republic of Ireland as of 22/08/2020



## Percentage Increase compared to the Previous Day as at 22/08/2020

% Increase in total confirmed cases compared to the previous day since 06 March
\* Baseline is 13 cases at 05-March-2020





Jun 2020

Jul 2020

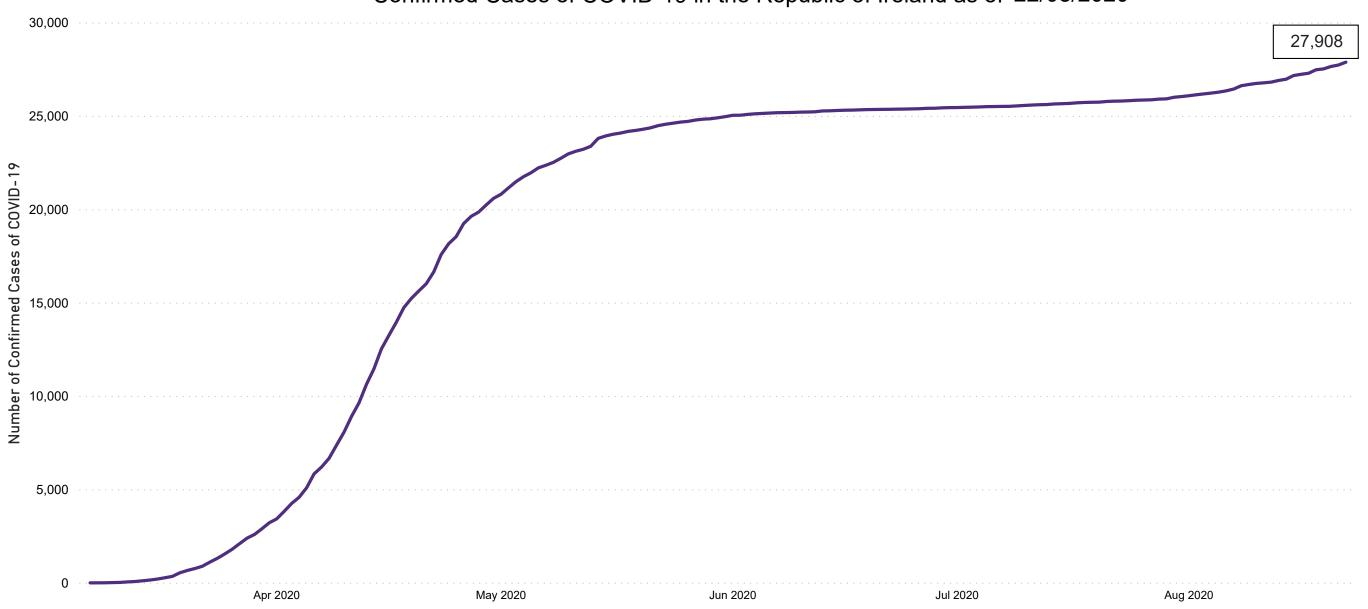
Apr 2020

May 2020

Aug 2020

## Confirmed Cases of COVID-19 in the Republic of Ireland as at 22/08/2020

Confirmed Cases of COVID-19 in the Republic of Ireland as of 22/08/2020



# Geographical Spread of COVID-19 Confirmed Cases and Suspected Cases across Acute Hospital Sites as at 22/08/2020 20:00



#### Total Confirmed COVID-19 Cases

| 8am | 2pm | 8pm |
|-----|-----|-----|
| 20  | 20  | 20  |

#### Tallaght UHL Connolly Beaumont Drogheda GUH Letterkenny Mater Mullingar Naas South Tipp St. Vincent's Tullamore 0 Cavan 0 CHI Crumlin 0 CHI Temple St 0 CUH 0 Kilkenny Mayo Mercy 0 Navan Portiuncula 0 Portlaoise 0 Sligo 0 St. James's UHK

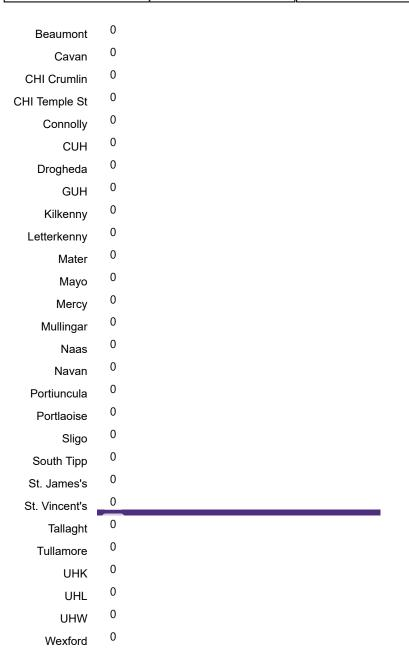
0

UHW

Wexford

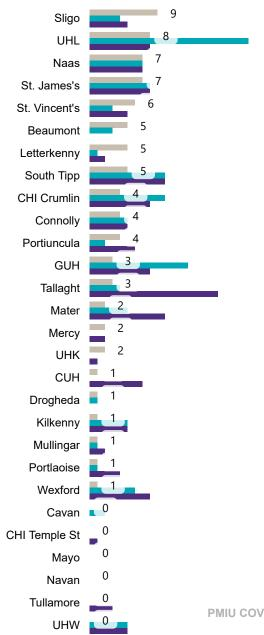
### Total Confirmed COVID-19 Cases (Past 24 Hours)

| 8am | 2pm | 8pm |
|-----|-----|-----|
| 1   | 0   | 0   |



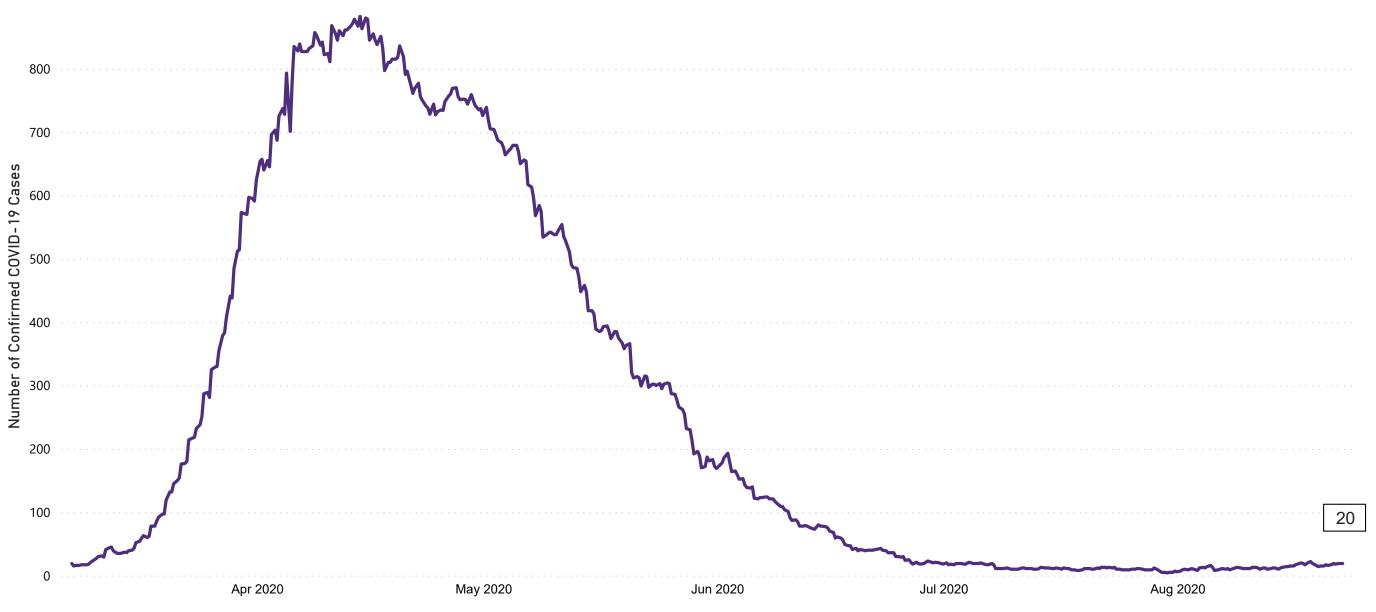
#### Current Number of COVID-19 Suspected Cases

| 8am | 2pm | 8pm |
|-----|-----|-----|
| 137 | 117 | 82  |




# Number of Confirmed COVID-19 Cases Admitted across 29 acute sites (including CHI)

Number of Confirmed COVID-19 Cases Admitted on Site at 0800hrs, 1400hrs and 2000hrs



# Percentage Variance at <u>8am</u> of Confirmed COVID-19 cases Admitted Across 29 sites compared to the previous day

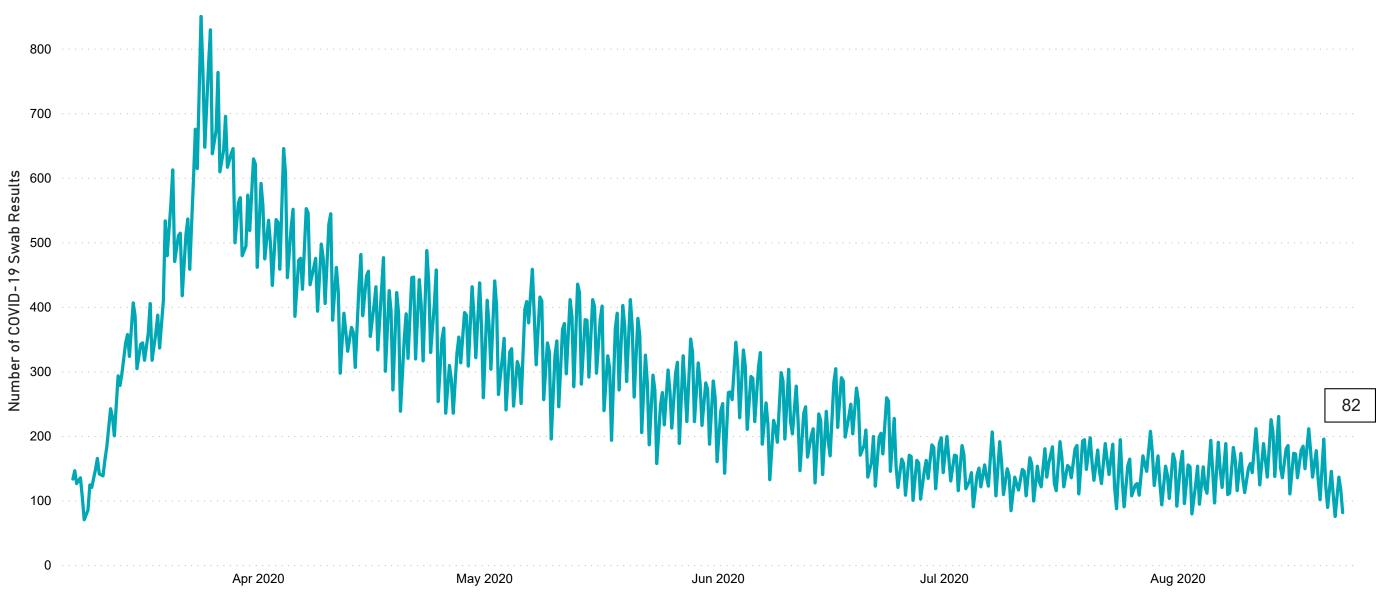
% Variance at 8am of confirmed COVID-19 cases admitted across 29 sites to the previous day



Apr 2020 May 2020 Jun 2020 Jul 2020 Aug 2020

# Number of Suspected COVID-19 Swab Results Awaited Across 29 acute sites as at 22/08/2020

Number of COVID-19 Swab Results Awaited at 0800hrs, 1400hrs and 2000hrs



### Number of Vacant Beds and Critical Beds Available on 22/08/2020

(Note HSE COVID-19 Surge plan includes significant additional Critical Care Beds in addition to those indicated below)

Total Critical Care Beds

428

Total Critical Care Beds Open & Staffed 353

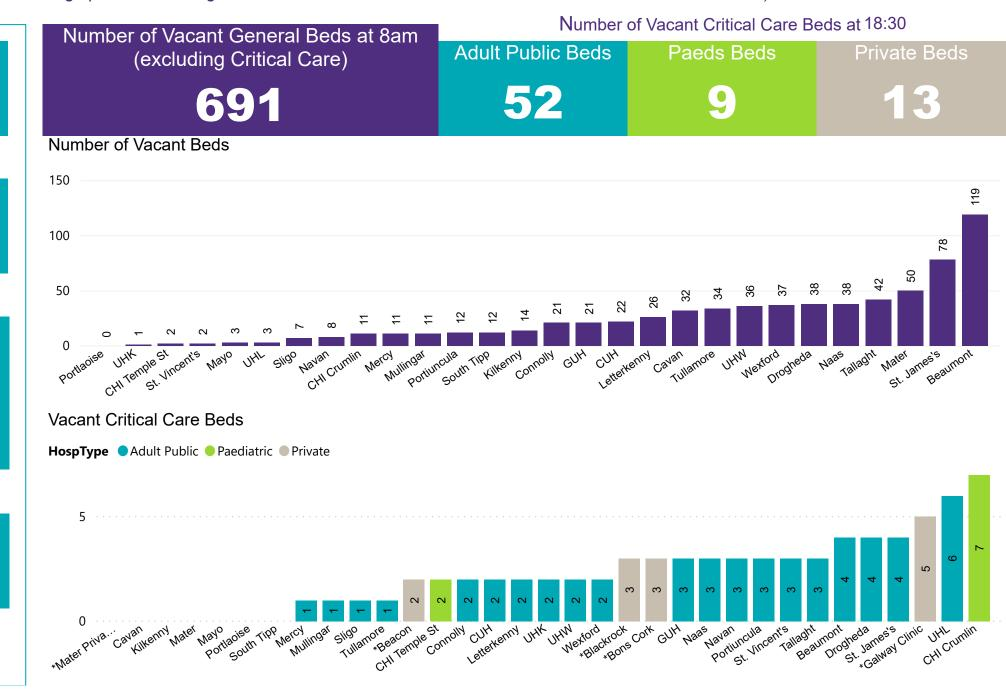
Occupied Critical Care Beds

278

(Including 6 COVID-19 patients)

Available Adult Public Critical
Care Beds
52 \*

\*Due to the dynamic nature of reporting, available beds may differ depending on capacity and reserved status at individual sites for critical care beds

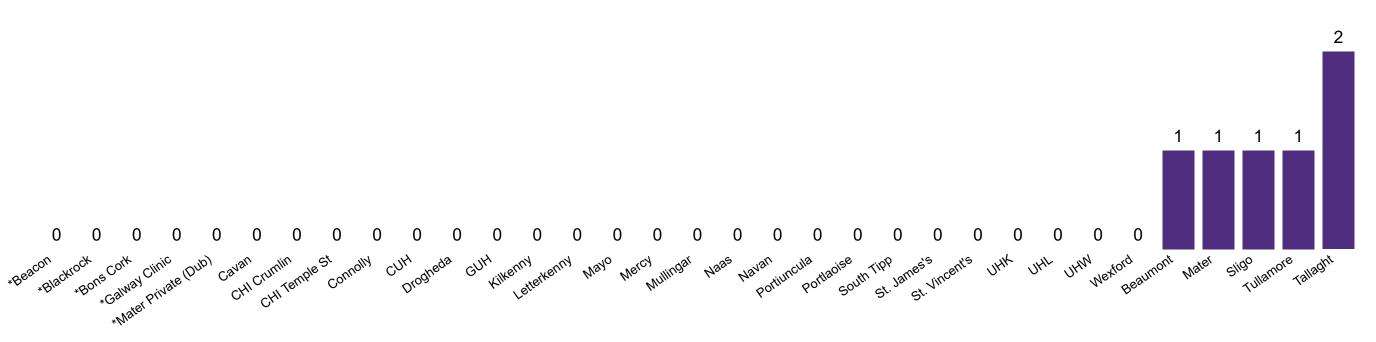


# **Critical Care Summary as at 22/08/2020 18:30**

| Confirmed COVID-19 cases in Critical Care Units  | Suspected COVID-19 cases in Critical Care Units  |
|--|--|
| 6  | 6  |
| COVID-19 Deaths in Critical Care Units during previous 24hrs (8am to 8am) – update at 10am daily | Suspected COVID-19 Deaths in Critical Care during previous 24hrs (8am to 8am) – update at 10am daily |
|  |  |
| Confirmed COVID-19 Ventilated cases  | Suspected COVID-19 Ventilated cases  |
| 3  | 3  |

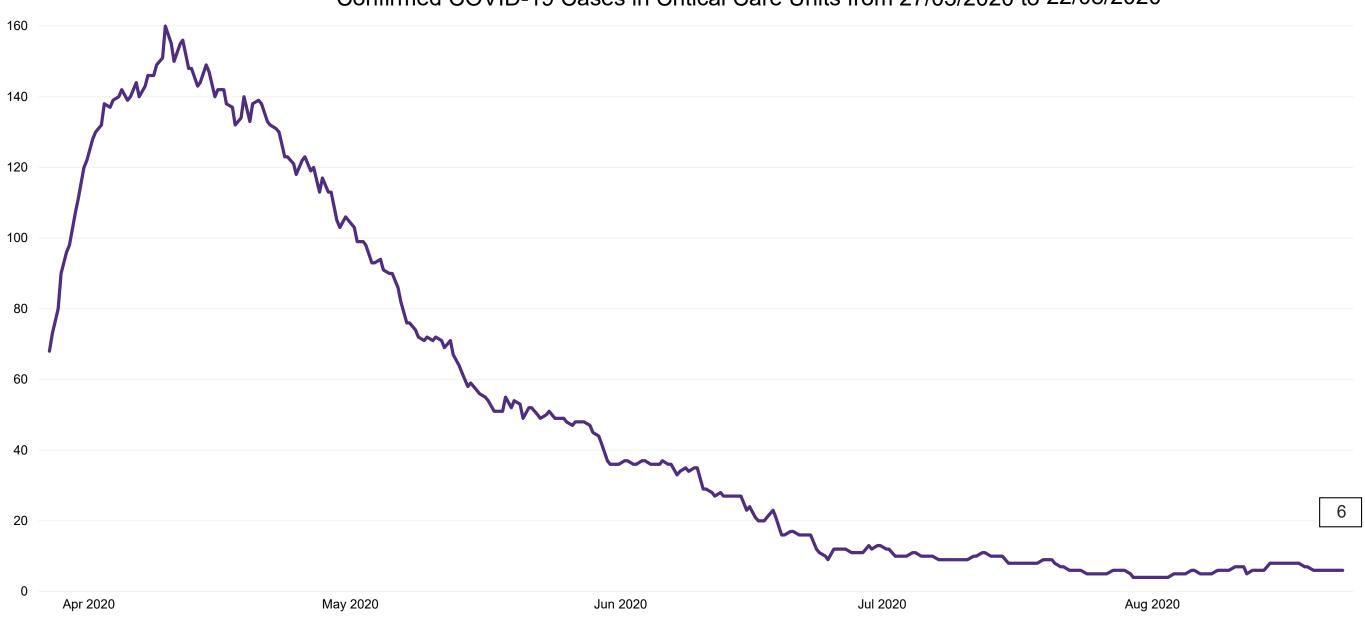
### **Confirmed COVID-19 Cases in Critical Care Units**

Confirmed COVID-19 Cases in Critical Care Units 22/08/2020



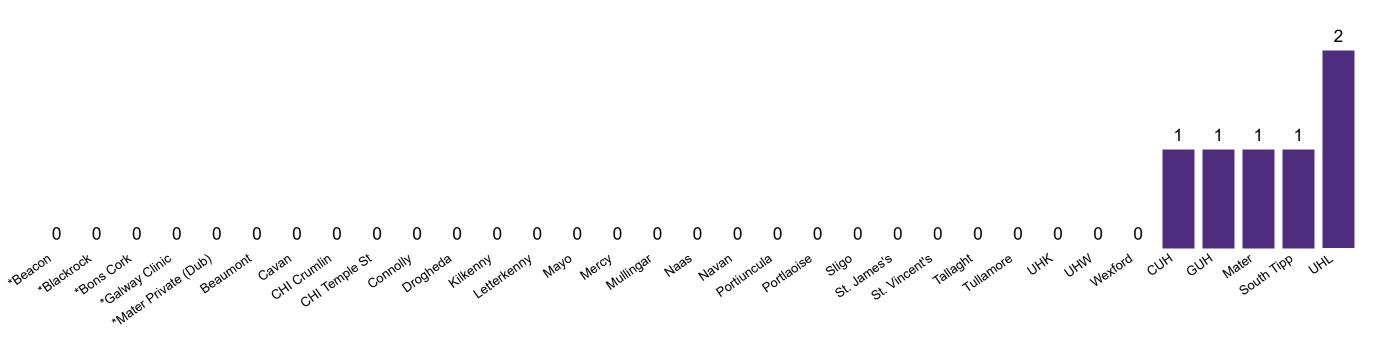
### **Confirmed COVID-19 Cases in Critical Care Units**

Confirmed COVID-19 Cases in Critical Care Units from 27/03/2020 to 22/08/2020



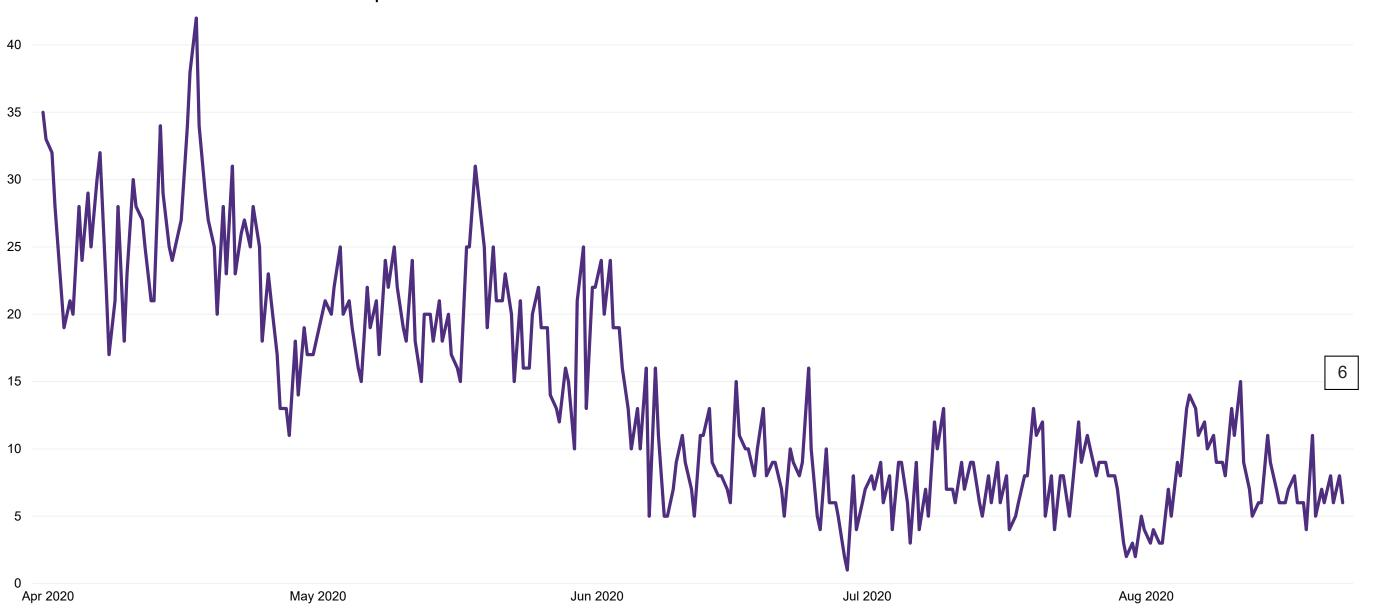
## **Suspected COVID-19 Cases in Critical Care Units**

Suspected COVID-19 Cases in Critical Care Units 22/08/2020



## **Suspected COVID-19 Cases in Critical Care Units**

Suspected COVID-19 Cases in Critical Care Units from 31/03/2020 to 22/08/2020



# DOCUMENT ENDS

