COVID-19 Daily Operations Update Acute Hospitals

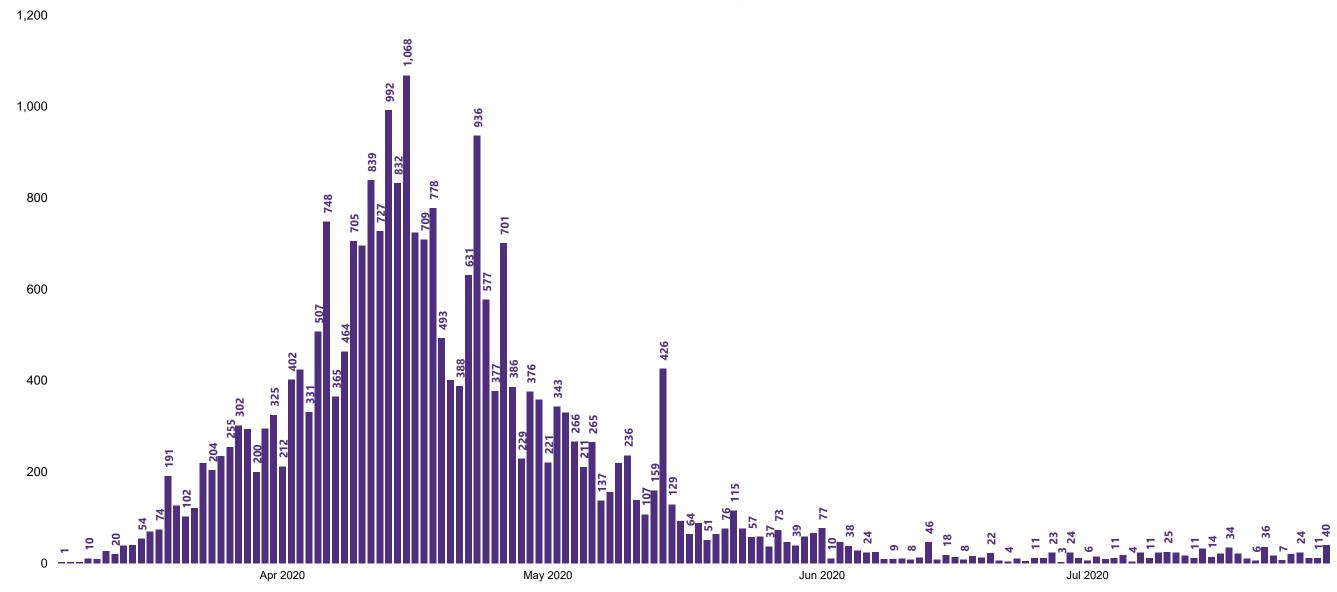
Performance Management and Improvement Unit

2000hrs Tuesday 28th July 2020



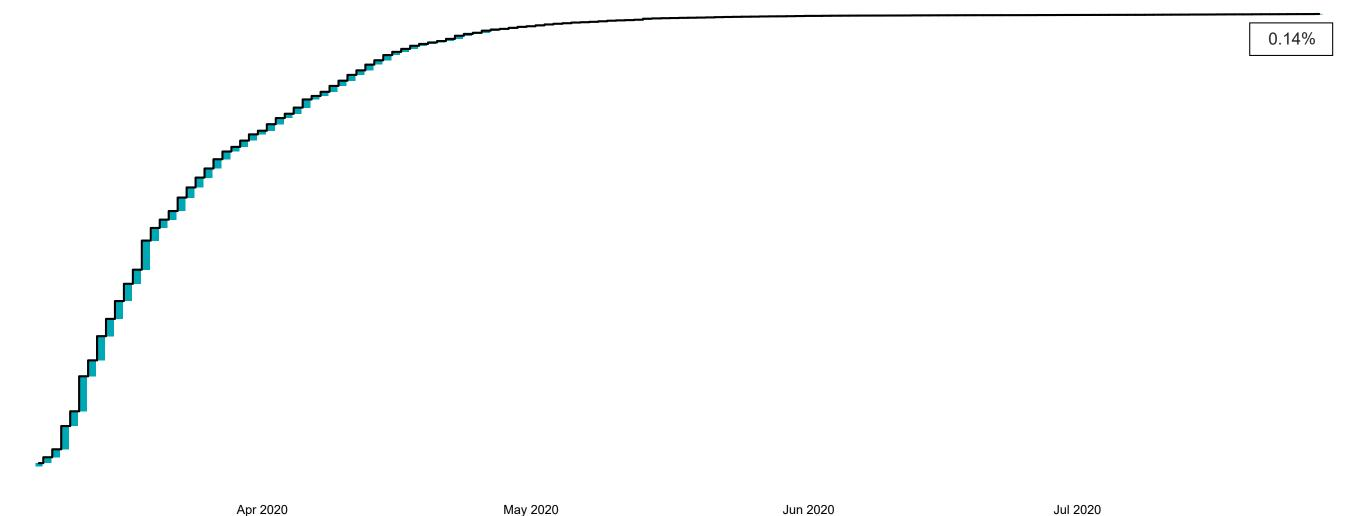
New Confirmed COVID-19 Cases in the Republic of Ireland as at 28/07/2020

New COVID-19 Cases in the Republic of Ireland as of 28/07/2020



Percentage Increase compared to the Previous Day as at 28/07/2020

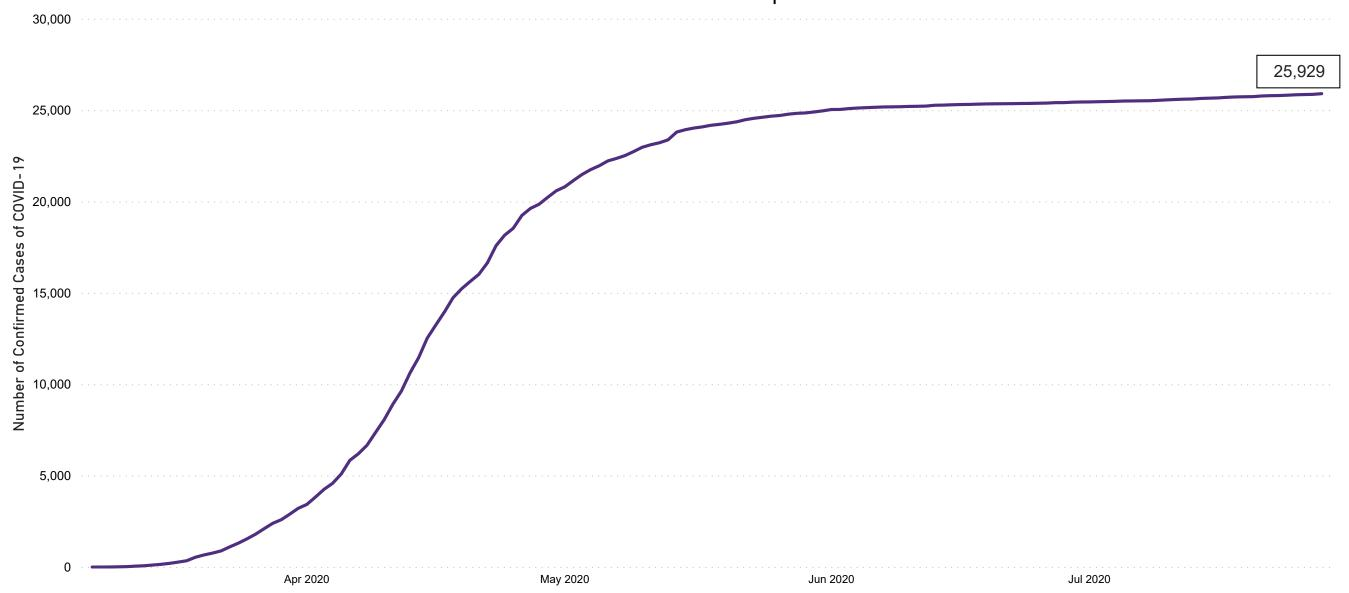
% Increase in total confirmed cases compared to the previous day since 06 March
* Baseline is 13 cases at 05-March-2020



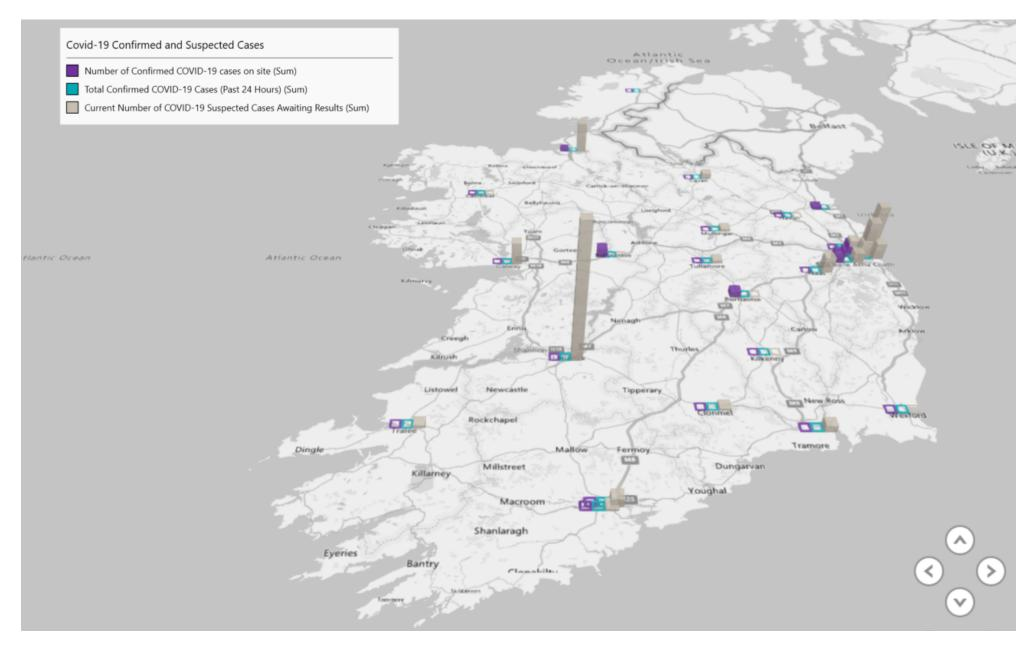
Source: Department of Health 2020, < https://www.gov.ie/en/news/7e0924-latest-updates-on-covid-19-coronavirus/>

Confirmed Cases of COVID-19 in the Republic of Ireland as at 28/07/2020

Confirmed Cases of COVID-19 in the Republic of Ireland as of 28/07/2020



Geographical Spread of COVID-19 Confirmed Cases and Suspected Cases across Acute Hospital Sites as at 28/07/2020 20:00



Total Confirmed COVID-19 Cases

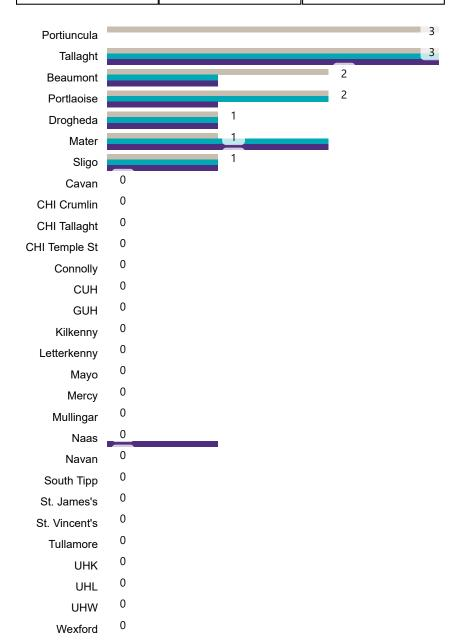
| 8am | 2pm | 8pm |
|-----|-----|-----|
| 10 | 10 | 13 |

Total Confirmed COVID-19 Cases (Past 24 Hours)

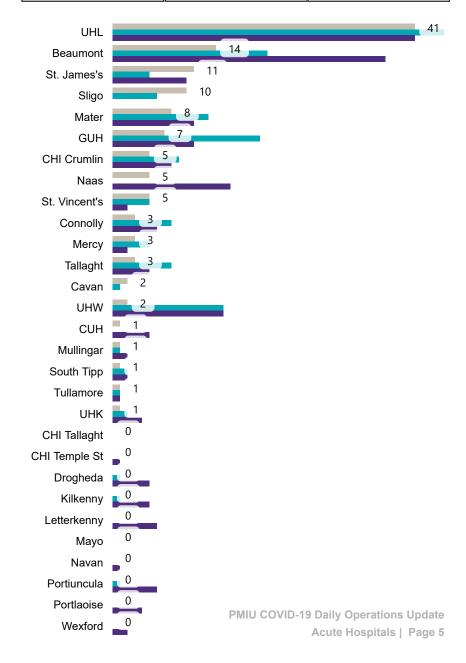
| 8am | 2pm | 8pm |
|-----|-----|-----|
| 1 | 1 | 1 |

Current Number of COVID-19 Suspected Cases

| 8am | 2pm | 8pm |
|-----|-----|-----|
| 208 | 175 | 124 |

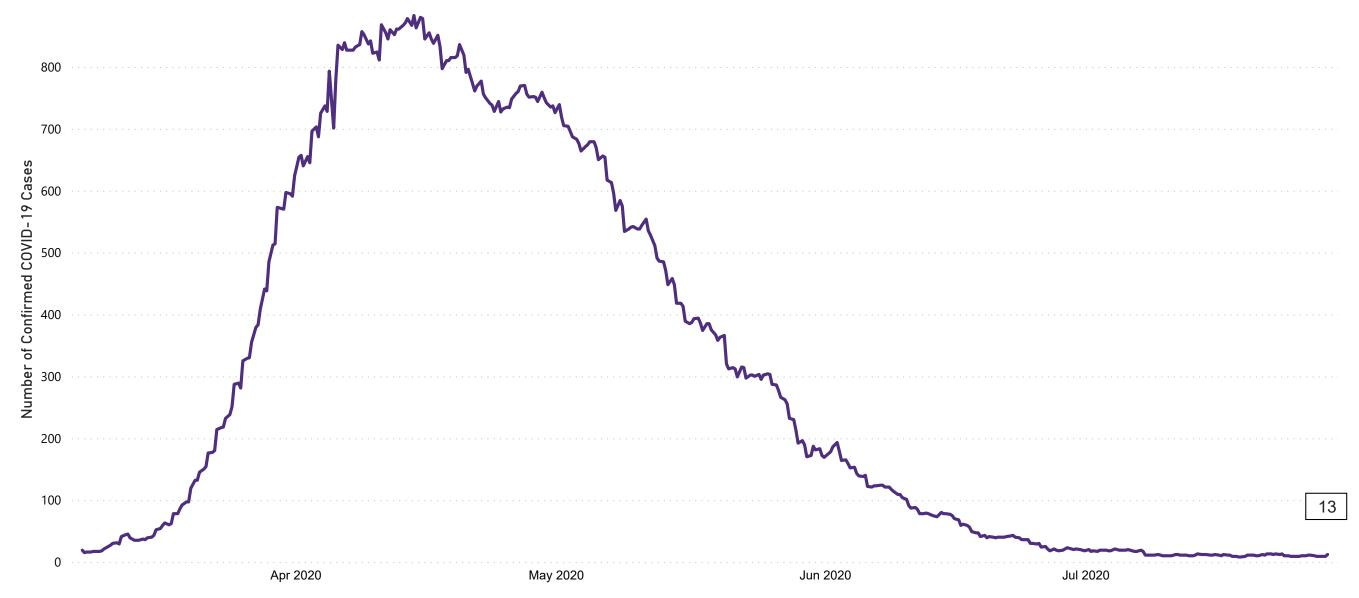


| Beaumont | |
|-------------------|---|
| Cavan | 0 |
| CHI Crumlin | 0 |
| CHI Tallaght | 0 |
| CHI Temple St | 0 |
| Connolly | 0 |
| CUH | 0 |
| Drogheda | 0 |
| GUH | 0 |
| Kilkenny | 0 |
| Letterkenny | 0 |
| Mater | 0 |
| Mayo | 0 |
| Mercy | 0 |
| _ | 0 |
| Mullingar Naas | 0 |
| | 0 |
| Navan | 0 |
| Portiuncula | 0 |
| Portlaoise | 0 |
| Sligo | |
| South Tipp | 0 |
| St. James's | 0 |
| St. Vincent's | 0 |
| Tallaght | 0 |
| Tullamore | 0 |
| UHK | 0 |
| UHL | 0 |
| UHW | 0 |
| Wexford | 0 |




Number of Confirmed COVID-19 Cases Admitted across 29 acute sites (including CHI)

Number of Confirmed COVID-19 Cases Admitted on Site at 0800hrs, 1400hrs and 2000hrs



Percentage Variance at <u>8am</u> of Confirmed COVID-19 cases Admitted Across 29 sites compared to the previous day

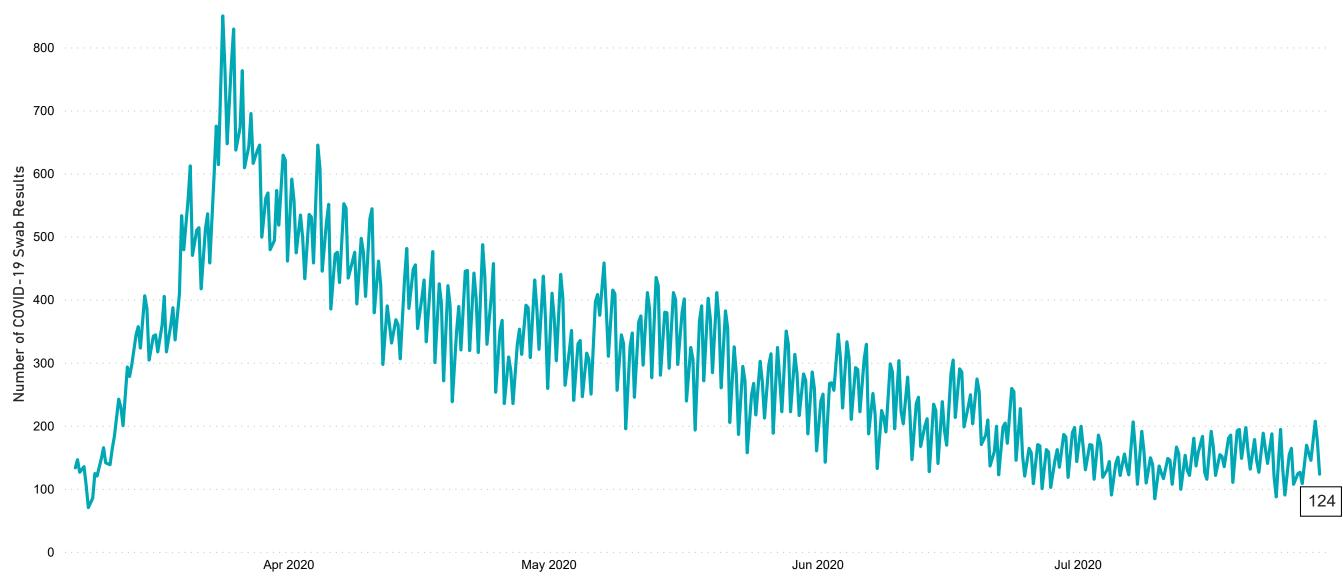
% Variance at 8am of confirmed COVID-19 cases admitted across 29 sites to the previous day



Apr 2020 May 2020 Jun 2020 Jul 2020

Number of Suspected COVID-19 Swab Results Awaited Across 29 acute sites as at 28/07/2020

Number of COVID-19 Swab Results Awaited at 0800hrs, 1400hrs and 2000hrs



Number of Vacant Beds and Critical Beds Available on 28/07/2020

(Note HSE COVID-19 Surge plan includes significant additional Critical Care Beds in addition to those indicated below)

Total Critical Care Beds

424

Total Critical Care Beds Open & Staffed 361

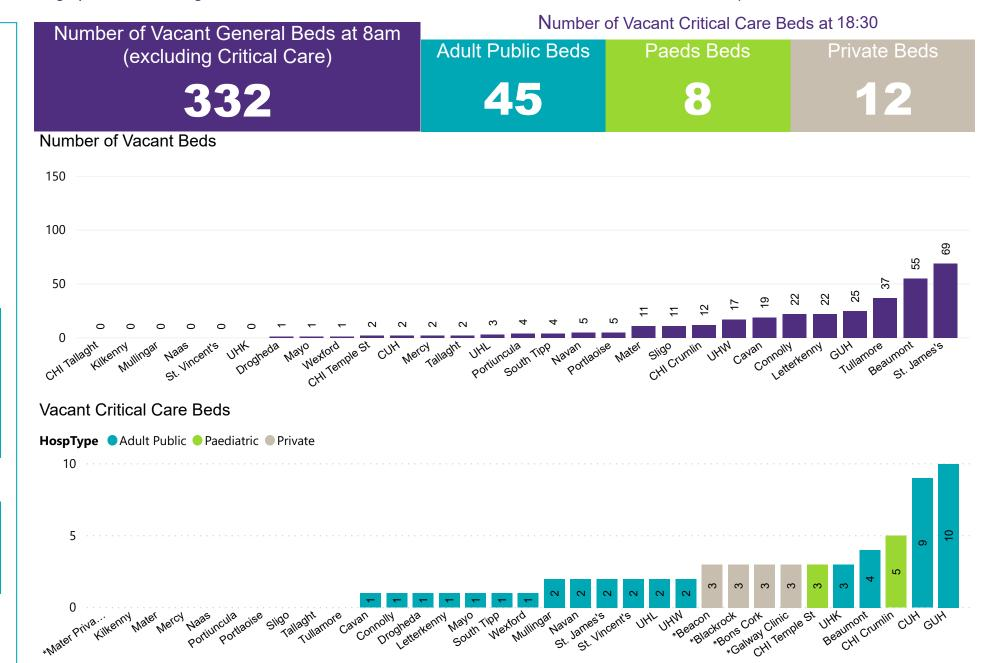
Occupied Critical Care Beds

285

(Including 6 COVID-19 patients)

Available Adult Public Critical
Care Beds
45 *

*Due to the dynamic nature of reporting, available beds may differ depending on capacity and reserved status at individual sites for critical care beds

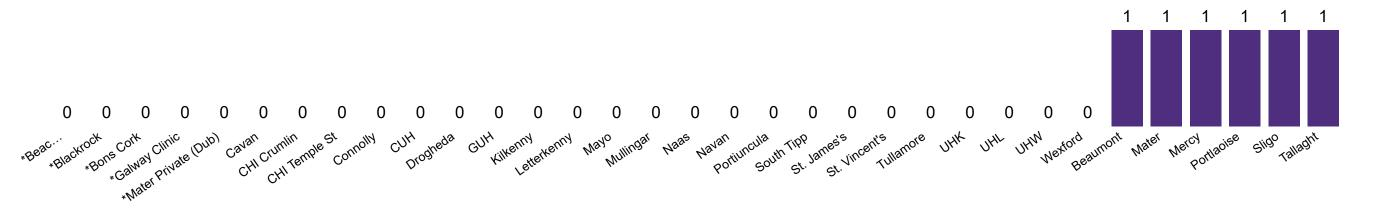


Critical Care Summary as at 28/07/2020 18:30

| Confirmed COVID-19 cases in Critical Care Units 6 | Suspected COVID-19 cases in Critical Care Units 7 |
|--|--|
| COVID-19 Deaths in Critical Care Units during previous 24hrs (8am to 8am) – update at 10am daily | Suspected COVID-19 Deaths in Critical Care during previous 24hrs (8am to 8am) – update at 10am daily |
| Confirmed COVID-19 Ventilated cases 3 | Suspected COVID-19 Ventilated cases 2 |

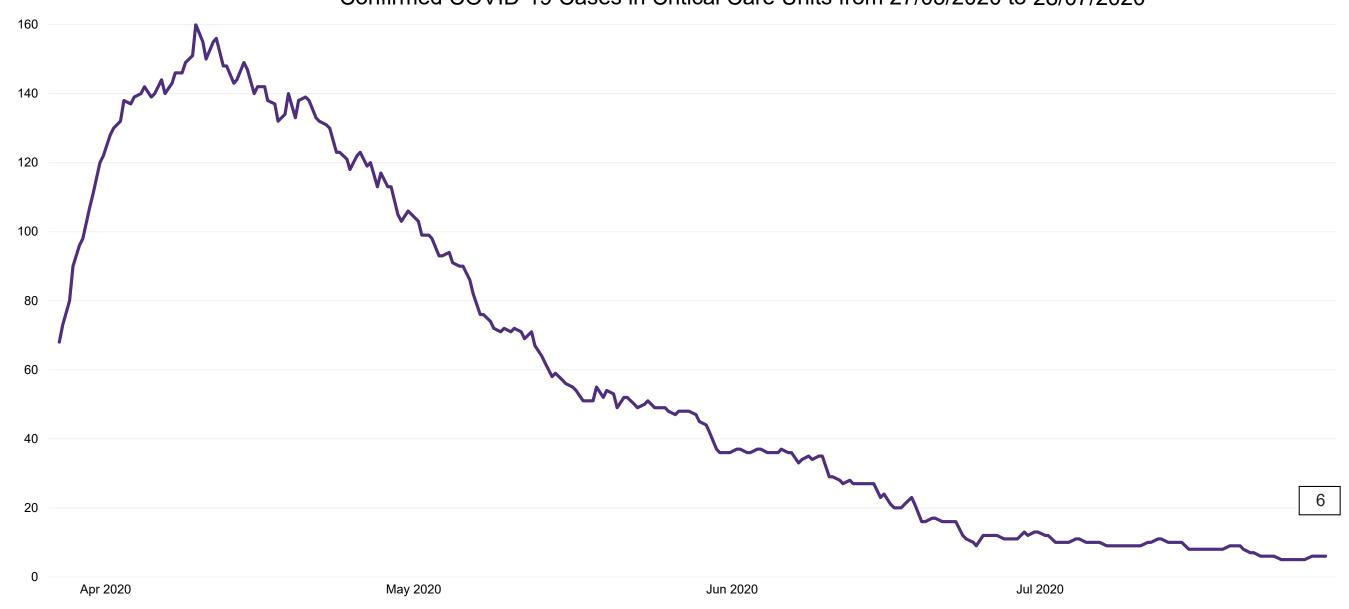
Confirmed COVID-19 Cases in Critical Care Units

Confirmed COVID-19 Cases in Critical Care Units 28/07/2020



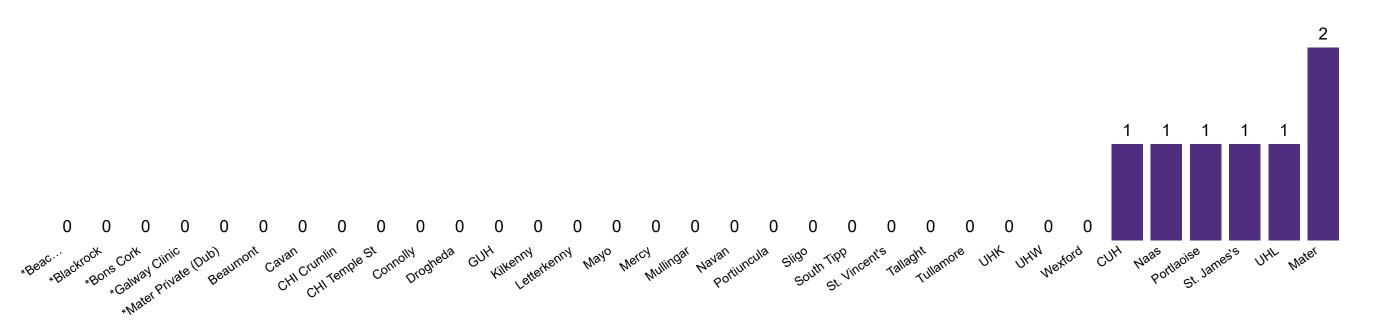
Confirmed COVID-19 Cases in Critical Care Units

Confirmed COVID-19 Cases in Critical Care Units from 27/03/2020 to 28/07/2020



Suspected COVID-19 Cases in Critical Care Units

Suspected COVID-19 Cases in Critical Care Units 28/07/2020



Suspected COVID-19 Cases in Critical Care Units

Suspected COVID-19 Cases in Critical Care Units from 31/03/2020 to 28/07/2020

