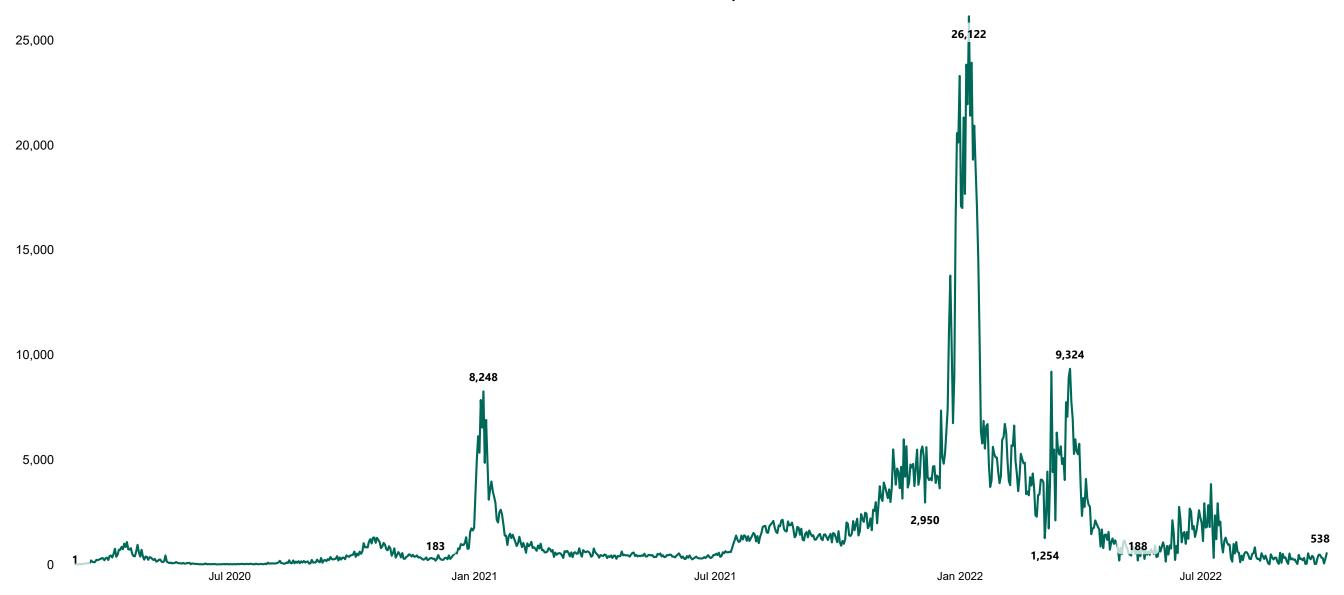
COVID-19 Daily Operations Update Acute Hospitals

Performance Management and Improvement Unit

2000hrs Friday 07th October 2022

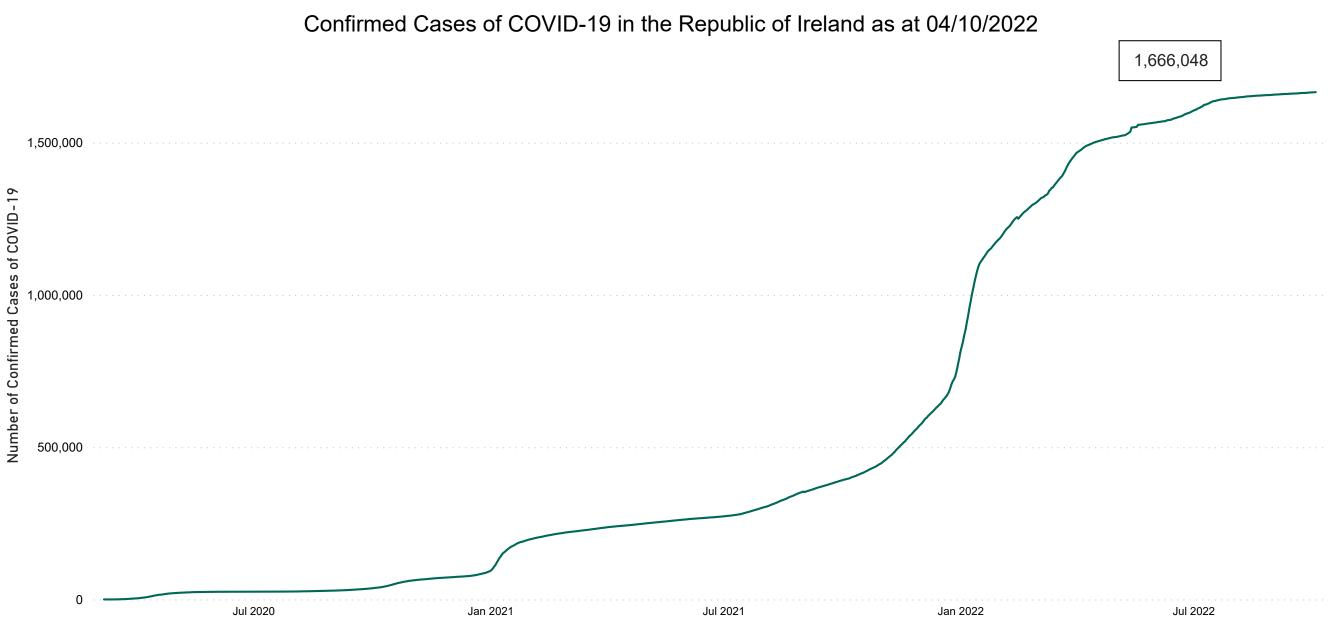
New Confirmed COVID-19 Cases in the Republic of Ireland as at 04/10/2022

New Confirmed COVID-19 Cases in the Republic of Ireland as at 04/10/2022



Source: Department of Health 2020, < https://www.gov.ie/en/news/7e0924-latest-updates-on-covid-19-coronavirus/> up to 05/09/21 and from <https://covid19ireland-geohive.hub.arcgis.com/> thereafter

Confirmed Cases of COVID-19 in the Republic of Ireland as at 04/10/2022



Source: Department of Health 2020, < https://www.gov.ie/en/news/7e0924-latest-updates-on-covid-19-coronavirus/> up to 14/05/21 and from <https://covid19ireland-geohive.hub.arcgis.com/> thereafter

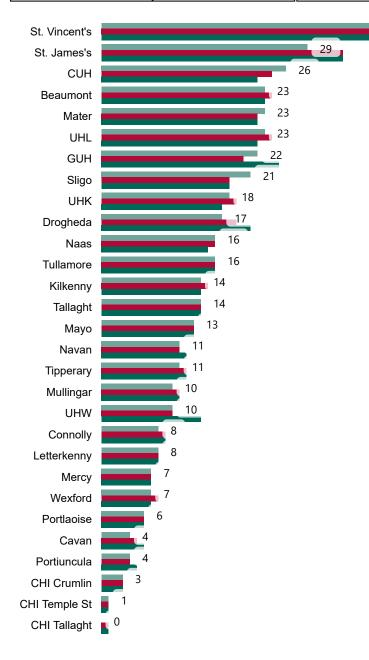
Geographical Spread of COVID-19 Confirmed Cases and Suspected Cases across Acute Hospital Sites as at 07/10/2022 20:00



Total Confirmed COVID-19 Cases

| 8am | 2pm | 8pm |
|-----|-----|-----|
| 421 | 418 | 407 |

42



Total Confirmed COVID-19 Cases (Past 24 Hours)

6

8am 60 Drogheda Sligo 5 St. James's 5 Beaumont 3 Cavan 3 Connolly 3 GUH 3 Mater 3 UHK 3 UHL 3 Letterkenny 2 Mullingar 2 Naas 2 Portlaoise 2 Tipperary 2 Tullamore 2 UHW 2 Wexford 2 CHI Crumlin CUH Kilkenny Mayo Mercy Portiuncula St. Vincent's CHI Tallaght 0 CHI Temple St 0 Navan 0

Tallaght

0

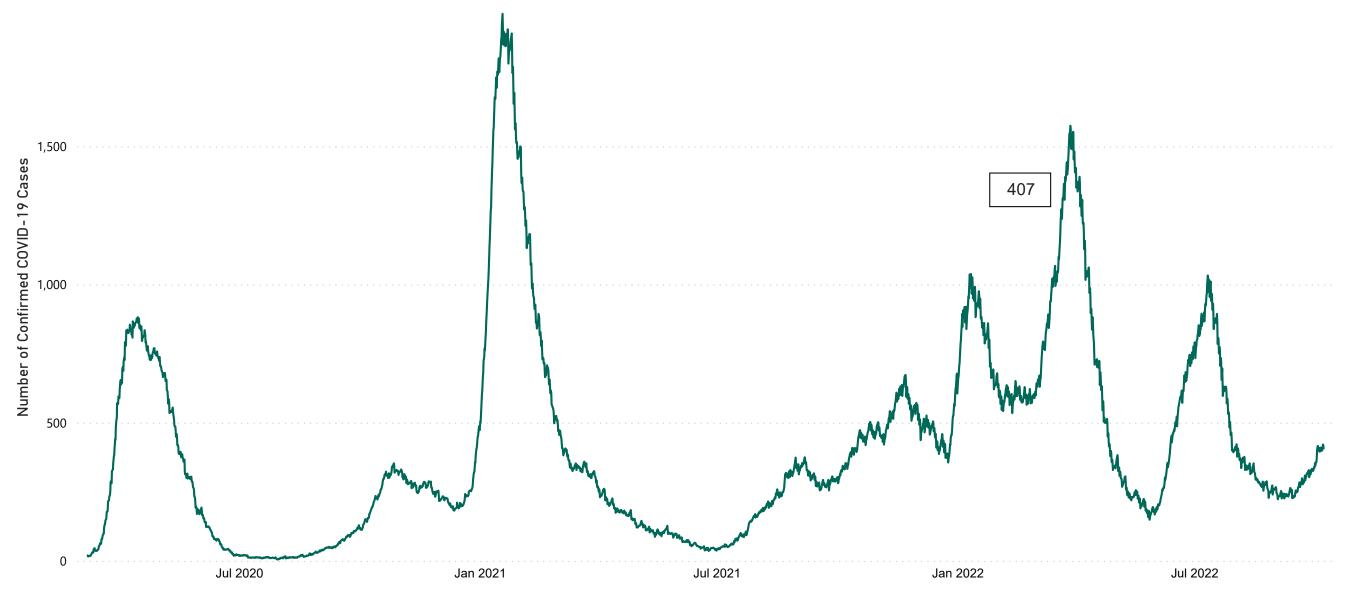
| Current Number of COVID-19 Suspected Cases | | | | | |
|--|----------|----|--------------|---------------------------|--|
| 8am | h | | 2pm | 8pm | |
| 10 | 9 | | 85 | 66 | |
| St. James's | | | 23 | | |
| CHI Crumlin | _ | 10 | | | |
| GUH | | 9 | | | |
| St. Vincent's | 5 | i | | | |
| CHI Tallaght | 3 | | | | |
| Naas | 3 | | | | |
| CUH | 2 | | | | |
| Portiuncula | 2 | | | | |
| UHK | 2 | | | | |
| UHL | 2 | | | | |
| CHI Temple St | 1 | | | | |
| Mercy | 1 | | | | |
| Mullingar | 1 | | | | |
| Tipperary | 1 | | | | |
| Wexford | | | | | |
| Beaumont | 0 | | | | |
| Cavan | 0 | | | | |
| Connolly | 0 | | | | |
| Drogheda | 0 | | | | |
| Kilkenny | 0 | | | | |
| Letterkenny | 0 | | | | |
| Mater | 0 | | | | |
| Мауо | 0 | | | | |
| Navan | 0 | | | | |
| Portlaoise | 0 | | | | |
| Sligo | 0 | | | | |
| Tallaght | 0 | | | | |
| Tullamore | 0 | | PMIU COVID-1 | 9 Daily Operations Update | |
| | 0 | | | | |

0

UHW

Number of Confirmed COVID-19 Cases Admitted across 29 acute sites (including CHI)

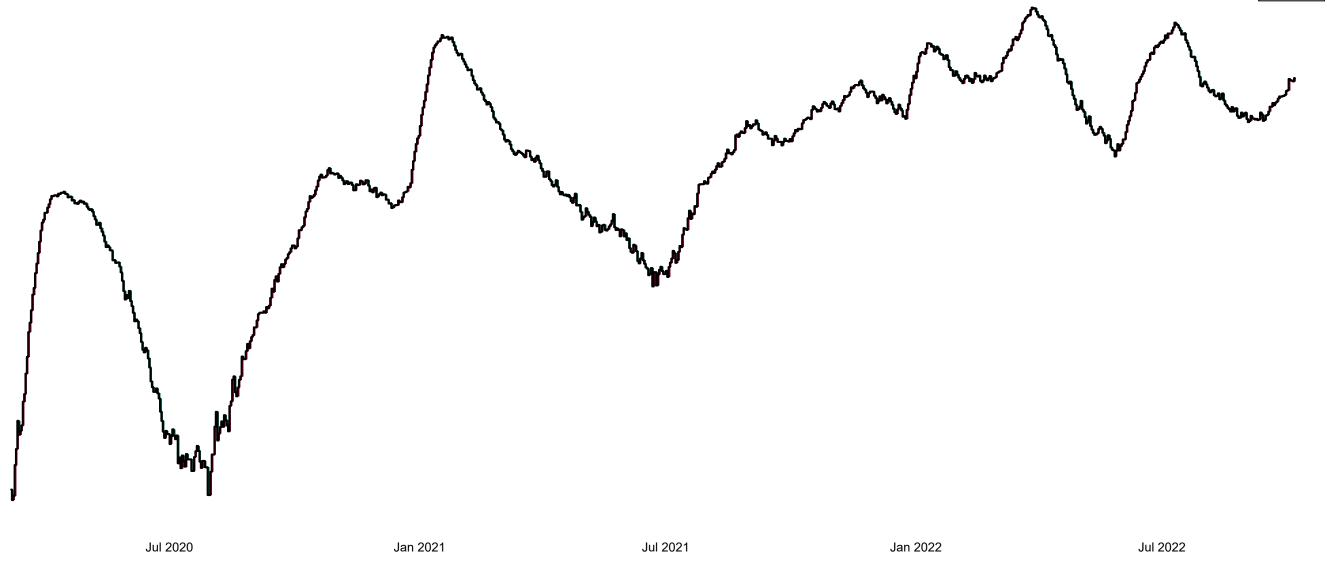
Number of Confirmed COVID-19 Cases Admitted on Site at 0800hrs, 1400hrs and 2000hrs



PMIU COVID-19 Daily Operations Update Acute Hospitals | Page 5

Percentage Variance at <u>8am</u> of Confirmed COVID-19 cases Admitted Across 29 sites compared to the previous day

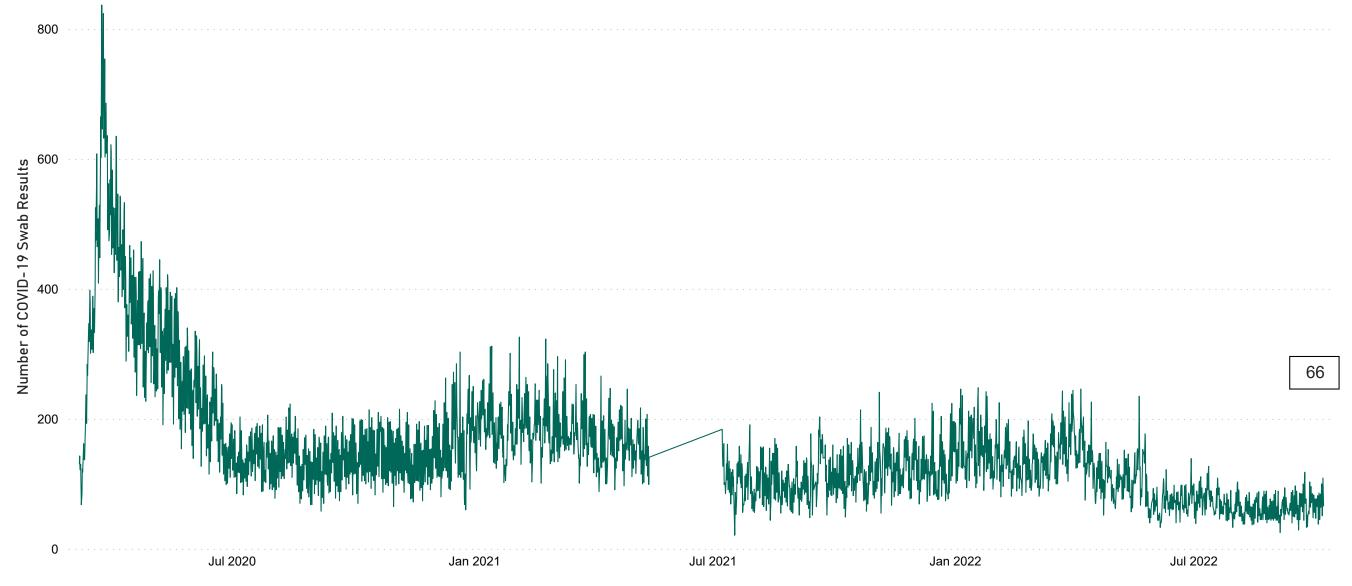
% Variance at 8am of confirmed COVID-19 cases admitted across 29 sites to the previous day



4.7%

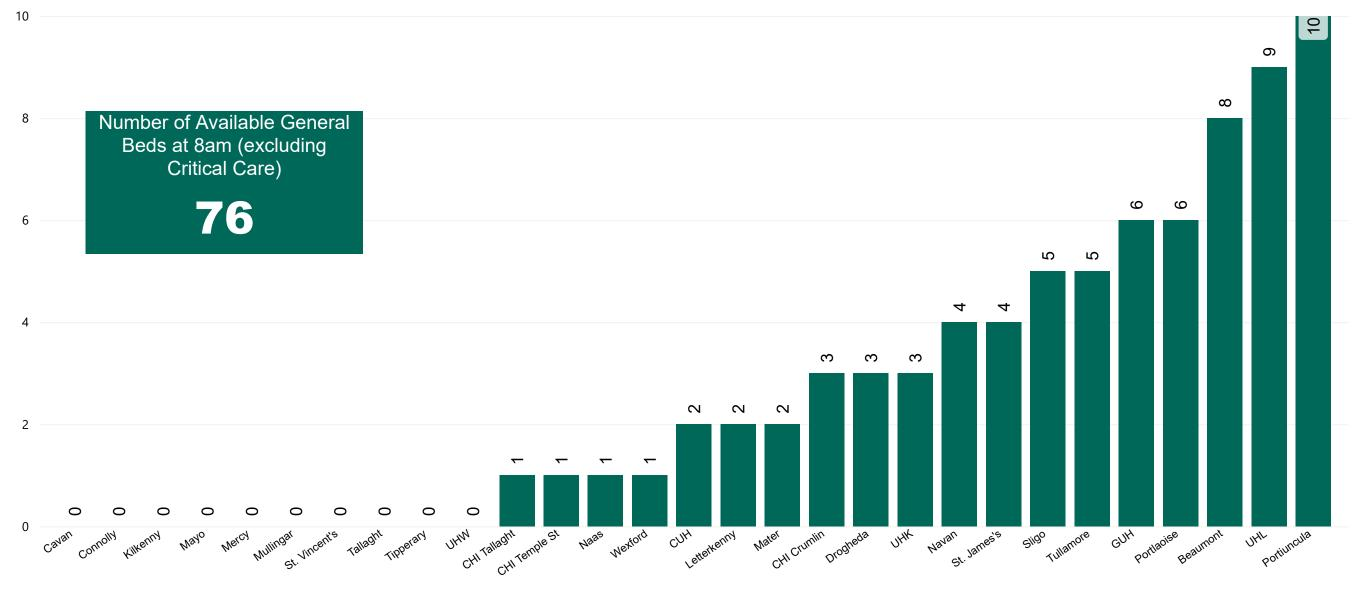
Number of Suspected COVID-19 Swab Results Awaited Across 29 acute sites as at 07/10/2022

Number of COVID-19 Swab Results Awaited at 0800hrs, 1400hrs and 2000hrs

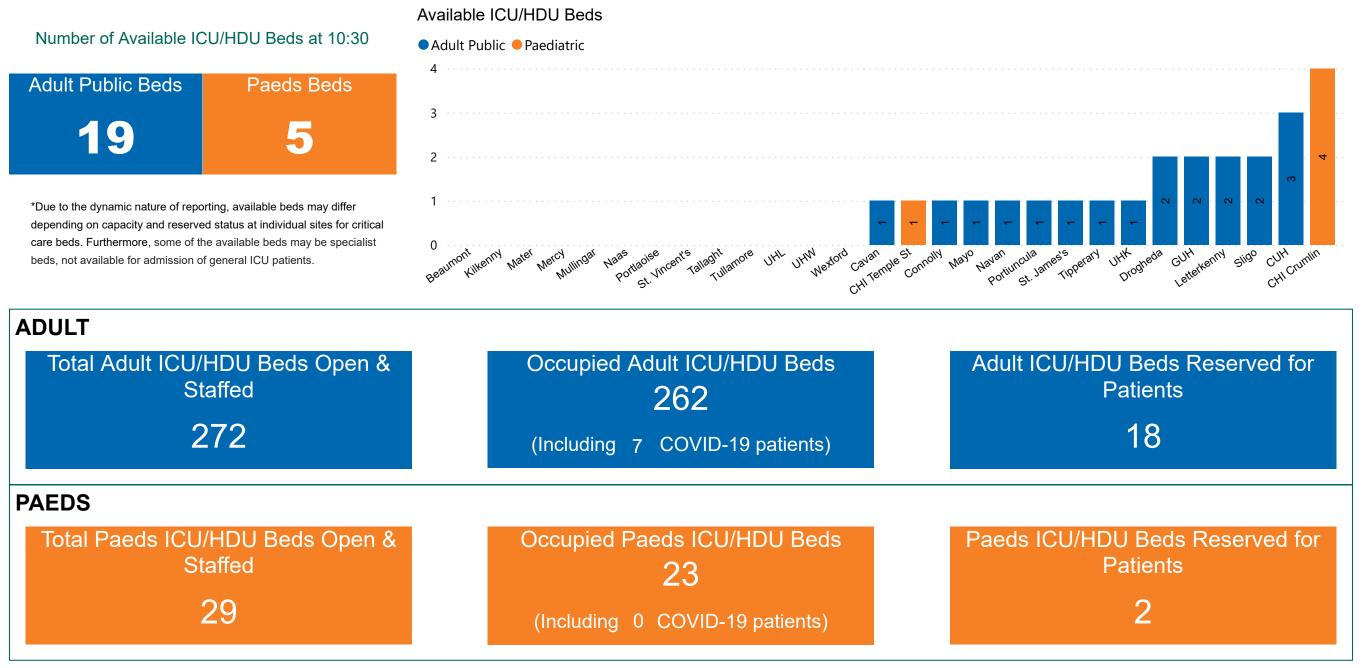


Number of Available General Beds on 07/10/2022

Number of Available General Beds



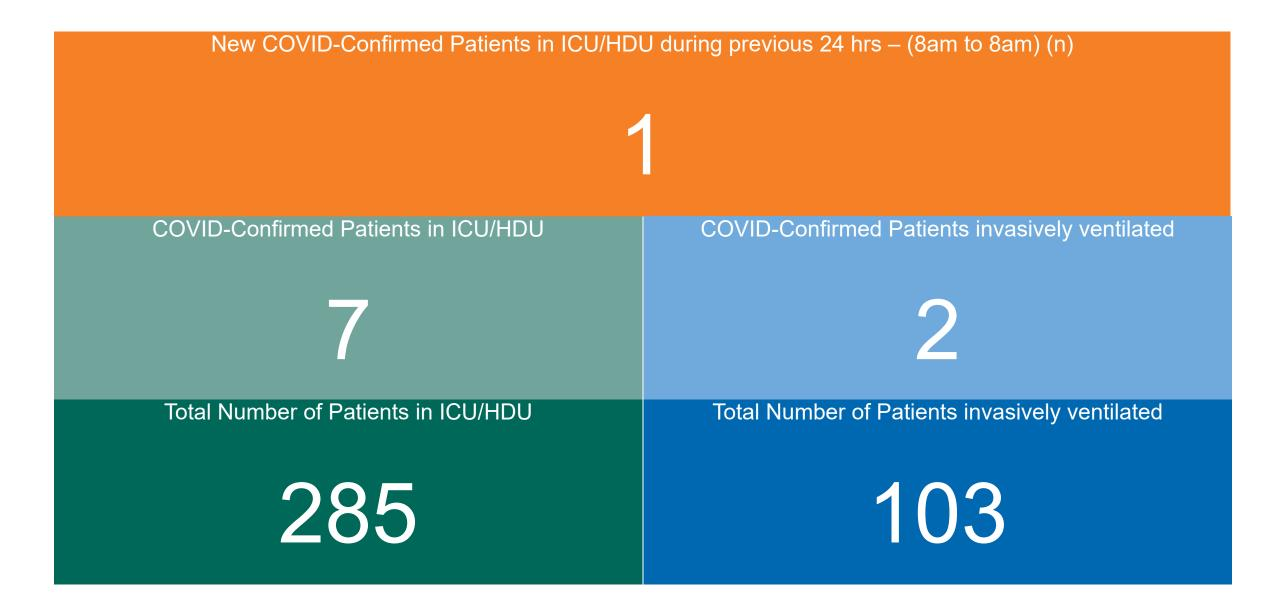
Number of ICU/HDU Beds Available on 07/10/2022



Sources: (Critical Care Bed Vacancies) - ICU Bed Information System (National Office of Clinical Audit (NOCA))

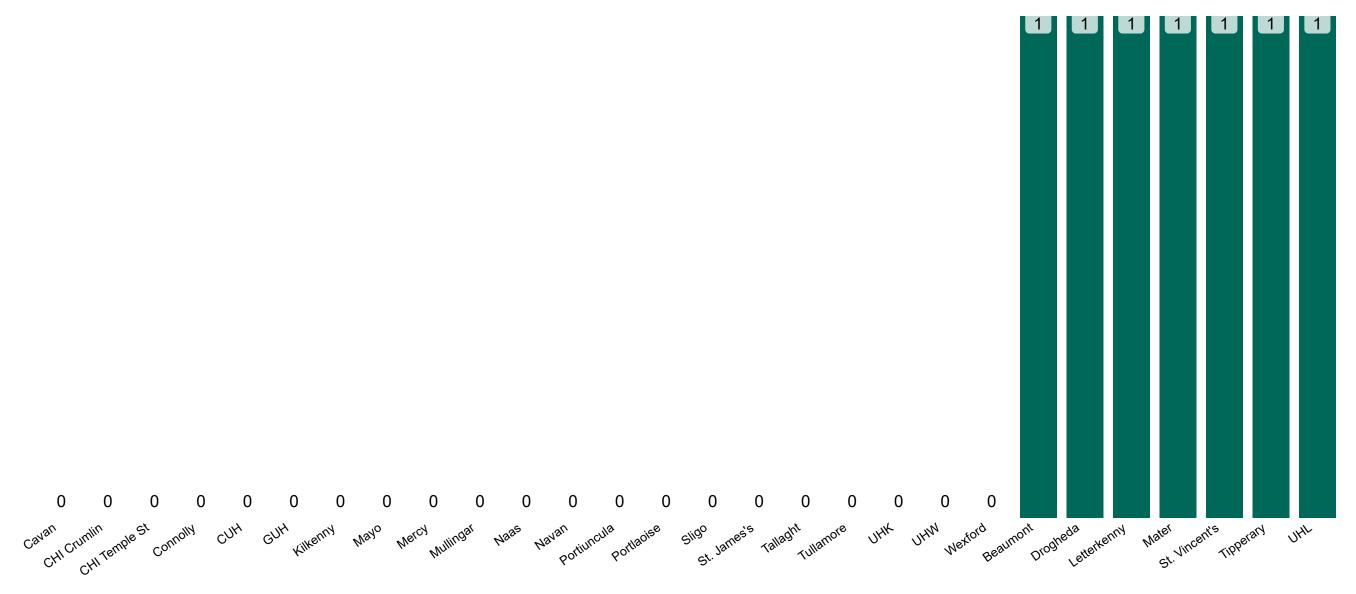
PMIU COVID-19 Daily Operations Update Acute Hospitals | Page 9

ICU/HDU Summary as at 07/10/2022 10:30

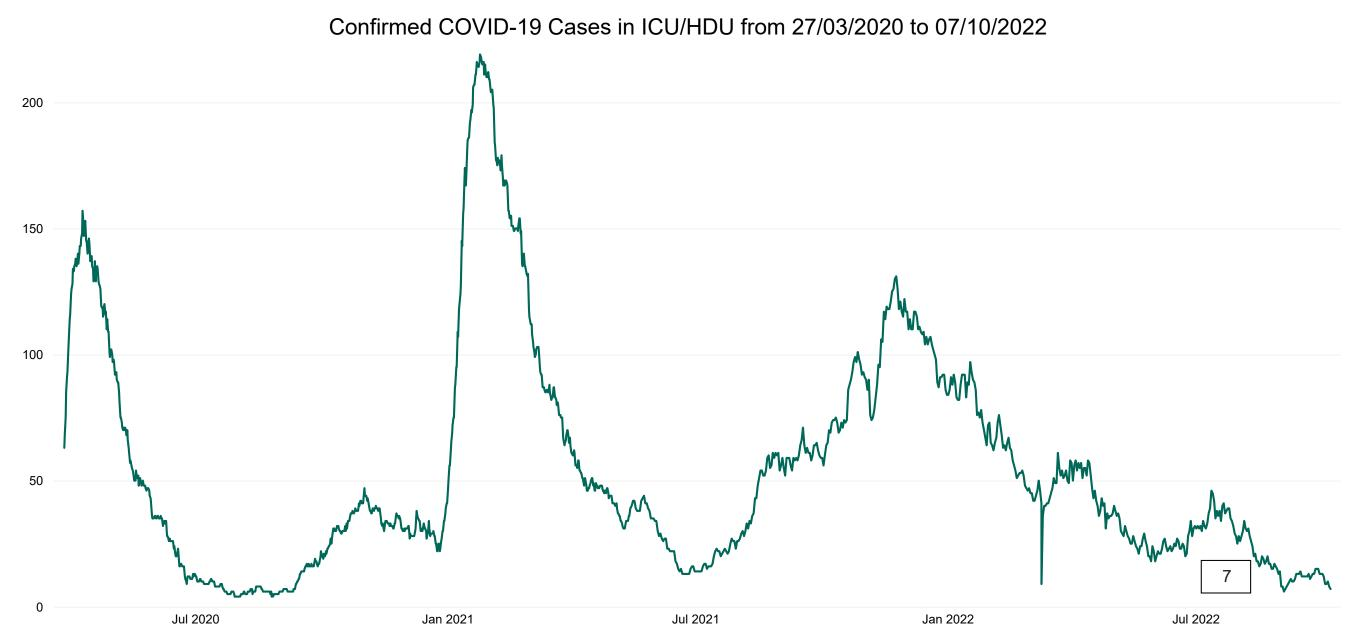


Confirmed COVID-19 Cases in ICU/HDU

Confirmed COVID-19 Cases in ICU/HDU 07/10/2022



Confirmed COVID-19 Cases in ICU/HDU



Source: ICU Bed Information System (National office of Clinical Audit (NOCA))

PMIU COVID-19 Daily Operations Update Acute Hospitals | Page 12

DOCUMENT ENDS