COVID-19 Daily Operations Update Acute Hospitals

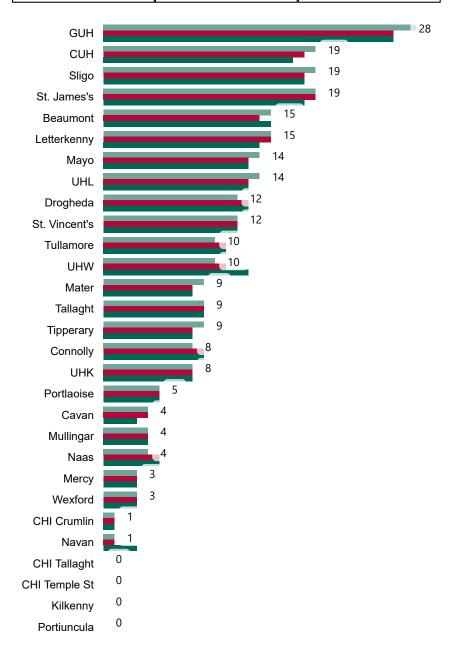
Performance Management and Improvement Unit

2000hrs Sunday 28th May 2023



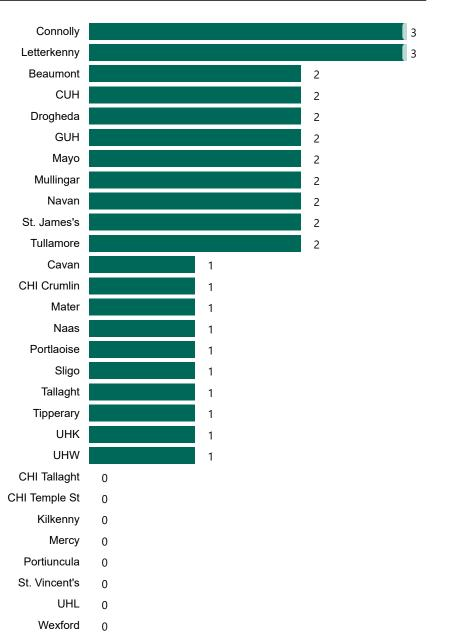
Total Confirmed COVID-19 Cases

8am	2pm	8pm
252	251	255



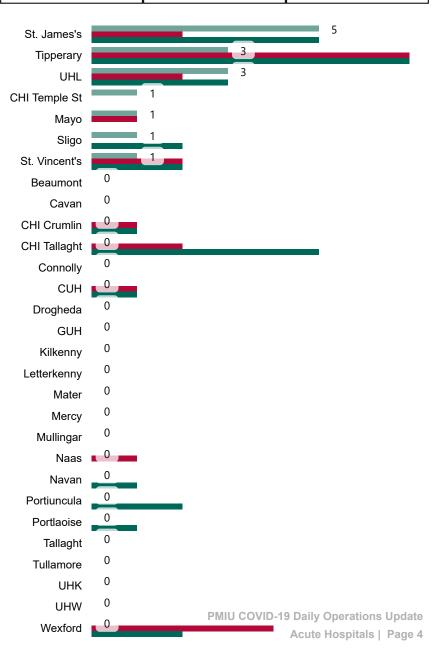
Total Confirmed COVID-19 Cases (Past 24 Hours)





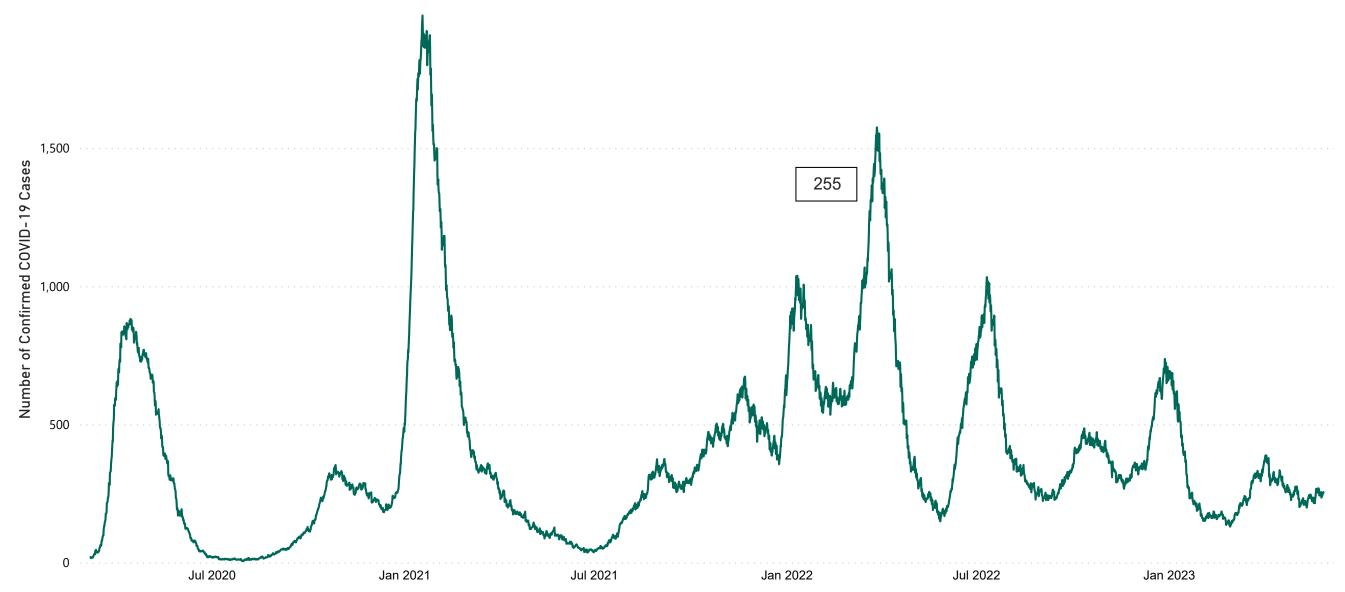
Current Number of COVID-19 Suspected Cases

8am	2pm	8pm
32	23	15



Number of Confirmed COVID-19 Cases Admitted across 29 acute sites (including CHI)

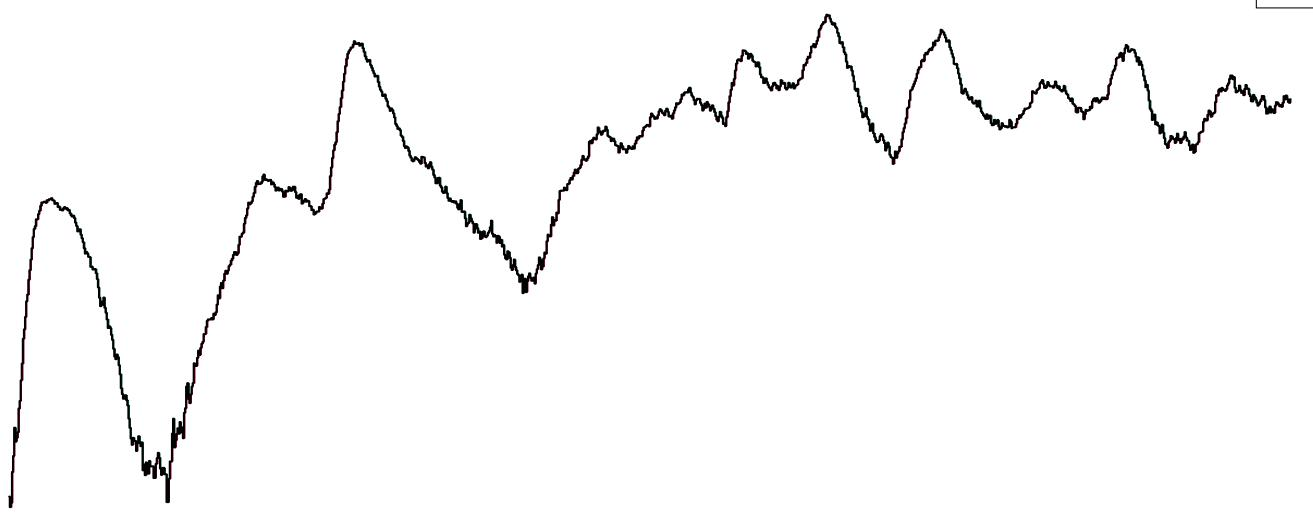
Number of Confirmed COVID-19 Cases Admitted on Site at 0800hrs, 1400hrs and 2000hrs



Percentage Variance at <u>8am</u> of Confirmed COVID-19 cases Admitted Across 29 sites compared to the previous day



5.0%



Jan 2022

Jul 2022

Jul 2021

Source: SBAR Portal

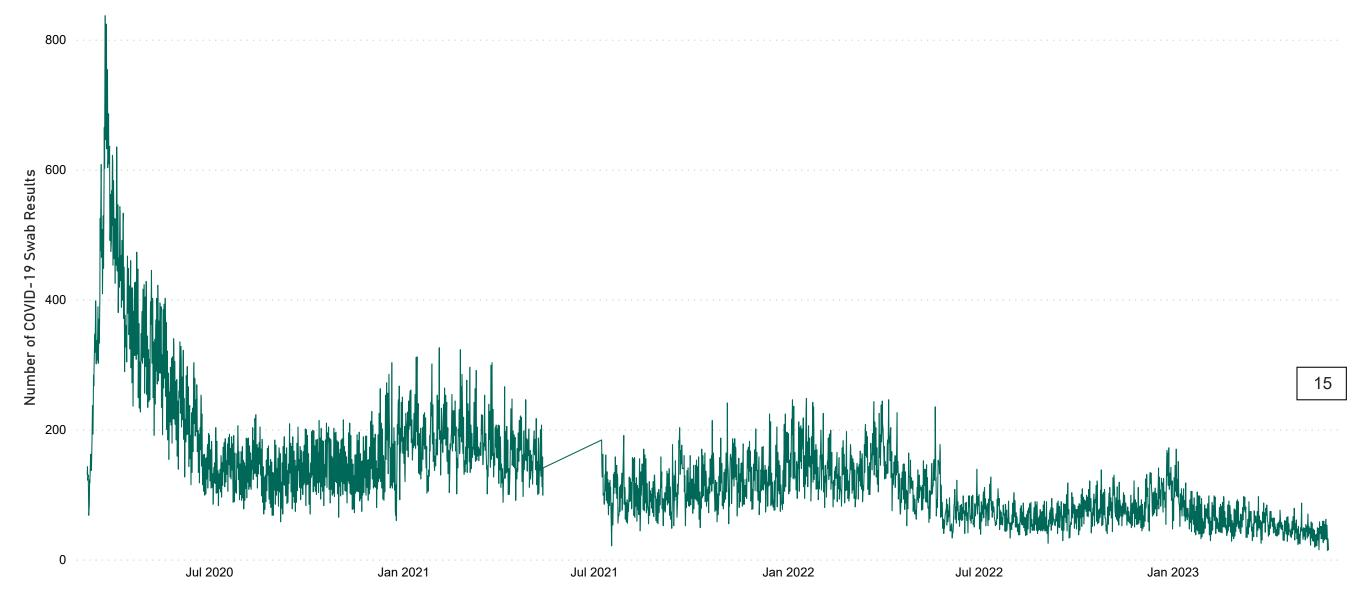
Jul 2020

Jan 2021

Jan 2023

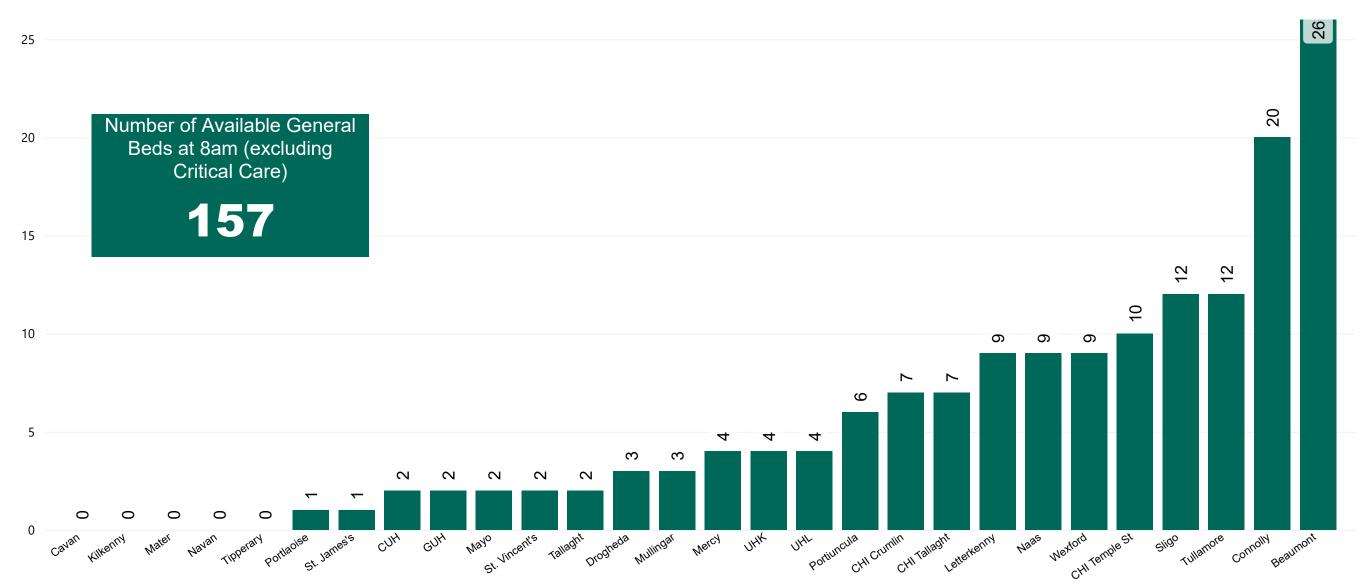
Number of Suspected COVID-19 Swab Results Awaited Across 29 acute sites as at 28/05/2023

Number of COVID-19 Swab Results Awaited at 0800hrs, 1400hrs and 2000hrs



Number of Available General Beds on 28/05/2023

Number of Available General Beds



Number of ICU/HDU Beds Available on 28/05/2023

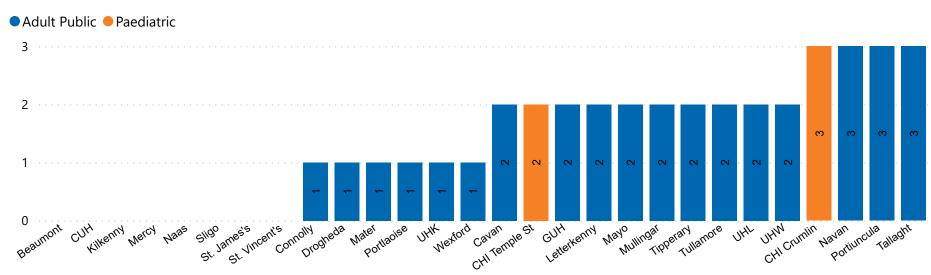
Number of Available ICU/HDU Beds at 10:30

Adult Public Beds Paeds Beds

5

*Due to the dynamic nature of reporting, available beds may differ depending on capacity and reserved status at individual sites for critical care beds. Furthermore, some of the available beds may be specialist beds, not available for admission of general ICU patients.





ADULT

Total Adult ICU/HDU Beds Open & Staffed

285

Occupied Adult ICU/HDU Beds 260

(Including 7 COVID-19 patients)

Adult ICU/HDU Beds Reserved for Patients

2

PAEDS

Total Paeds ICU/HDU Beds Open & Staffed

30

Occupied Paeds ICU/HDU Beds

25

(Including 0 COVID-19 patients)

Paeds ICU/HDU Beds Reserved for Patients

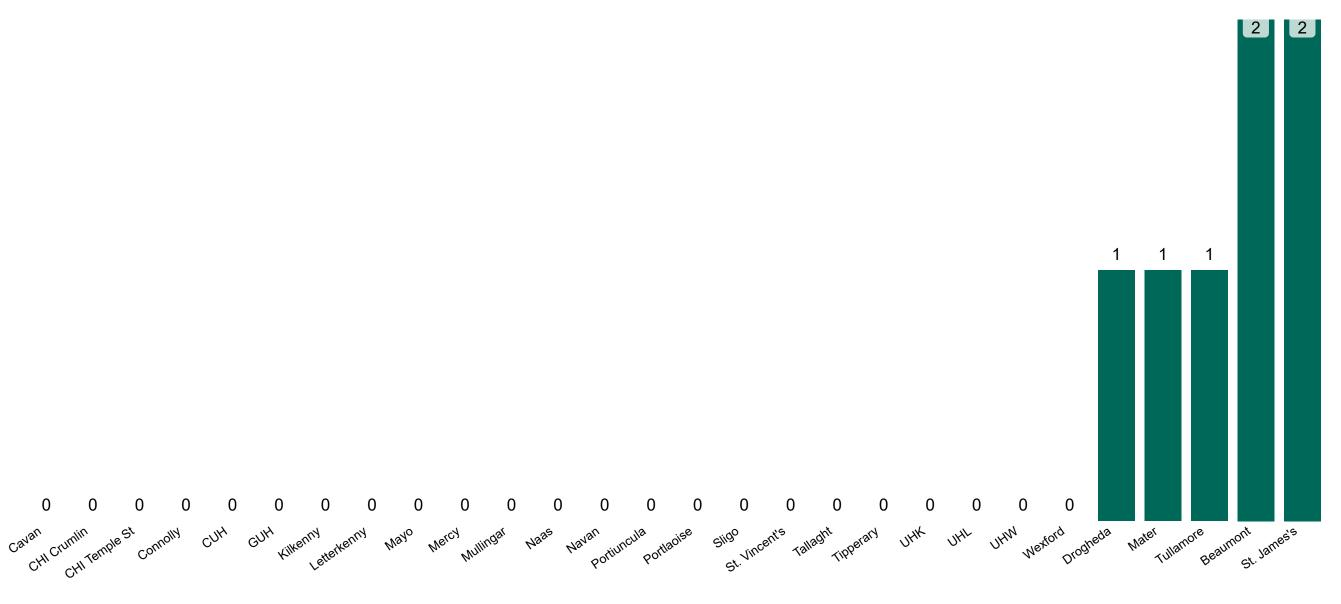
1

ICU/HDU Summary as at 28/05/2023 10:30

New COVID-Confirmed Patients in ICU/HDU during previous 24 hrs – (8am to 8am) (n) COVID-Confirmed Patients invasively ventilated COVID-Confirmed Patients in ICU/HDU Total Number of Patients invasively ventilated Total Number of Patients in ICU/HDU 116 285

Confirmed COVID-19 Cases in ICU/HDU

Confirmed COVID-19 Cases in ICU/HDU 28/05/2023



Confirmed COVID-19 Cases in ICU/HDU

Confirmed COVID-19 Cases in ICU/HDU from 27/03/2020 to 28/05/2023



DOCUMENT ENDS

