

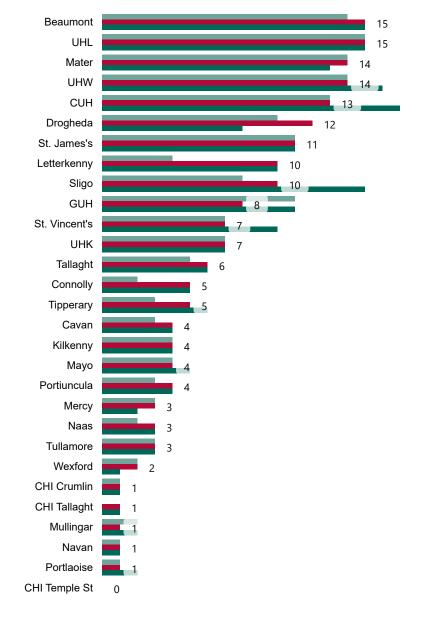
**COVID-19 Daily Operations Update Acute Hospitals** 

Performance Management and Improvement Unit

2000hrs Tuesday 06th June 2023

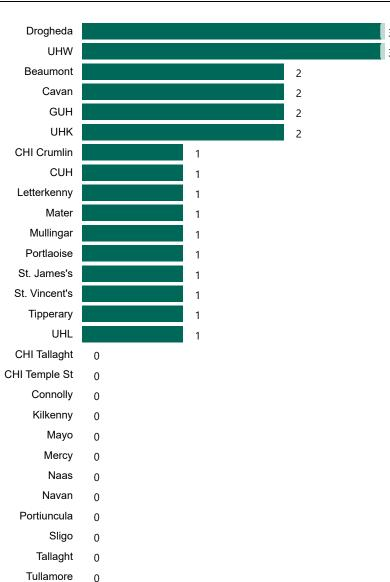
#### Total Confirmed COVID-19 Cases

| 8am | 2pm | 8pm |
|-----|-----|-----|
| 198 | 184 | 167 |



#### Total Confirmed COVID-19 Cases (Past 24 Hours)



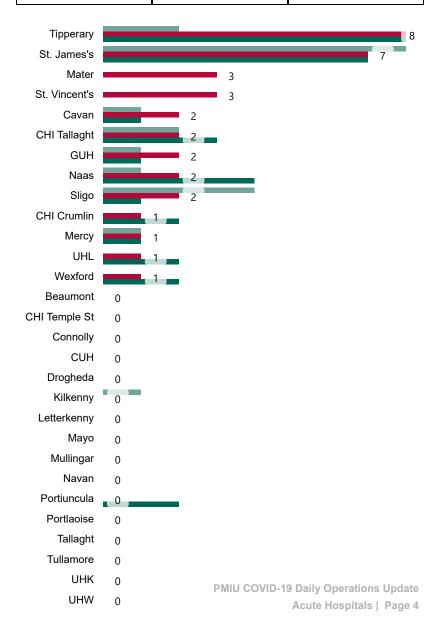


Wexford

0

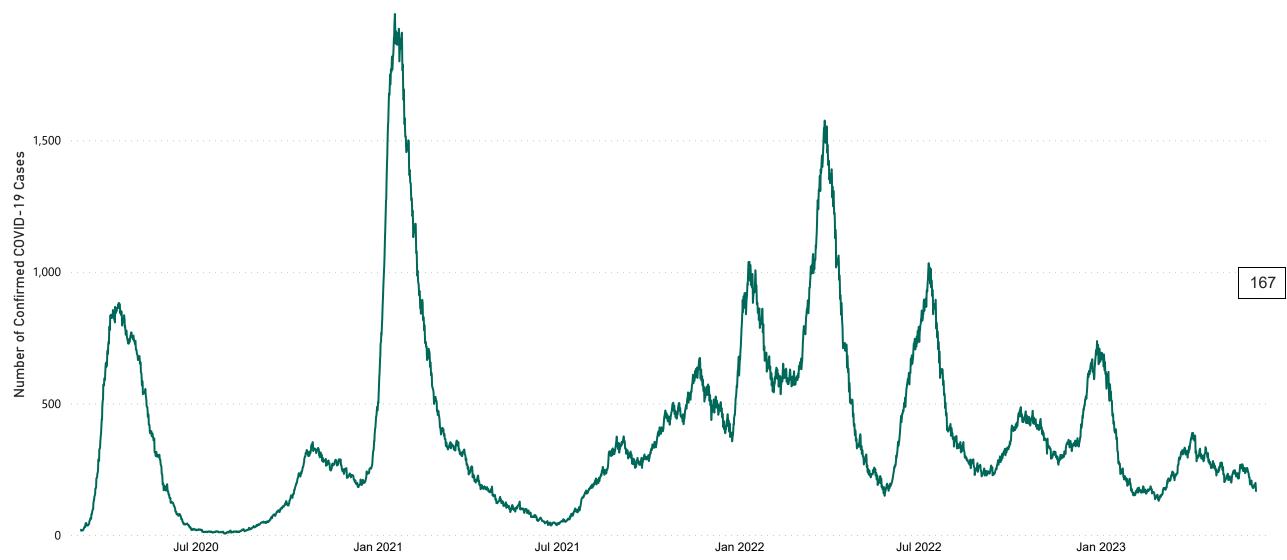
#### Current Number of COVID-19 Suspected Cases

| 8am | 2pm | 8pm |
|-----|-----|-----|
| 34  | 35  | 21  |



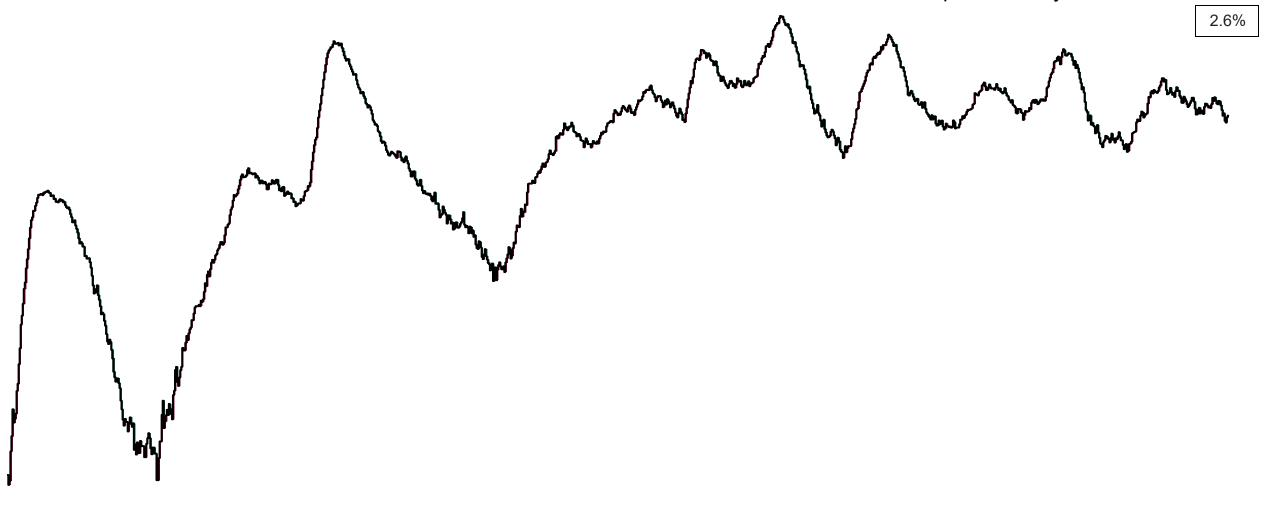
# Number of Confirmed COVID-19 Cases Admitted across 29 acute sites (including CHI)

Number of Confirmed COVID-19 Cases Admitted on Site at 0800hrs, 1400hrs and 2000hrs



# Percentage Variance at <u>8am</u> of Confirmed COVID-19 cases Admitted Across 29 sites compared to the previous day

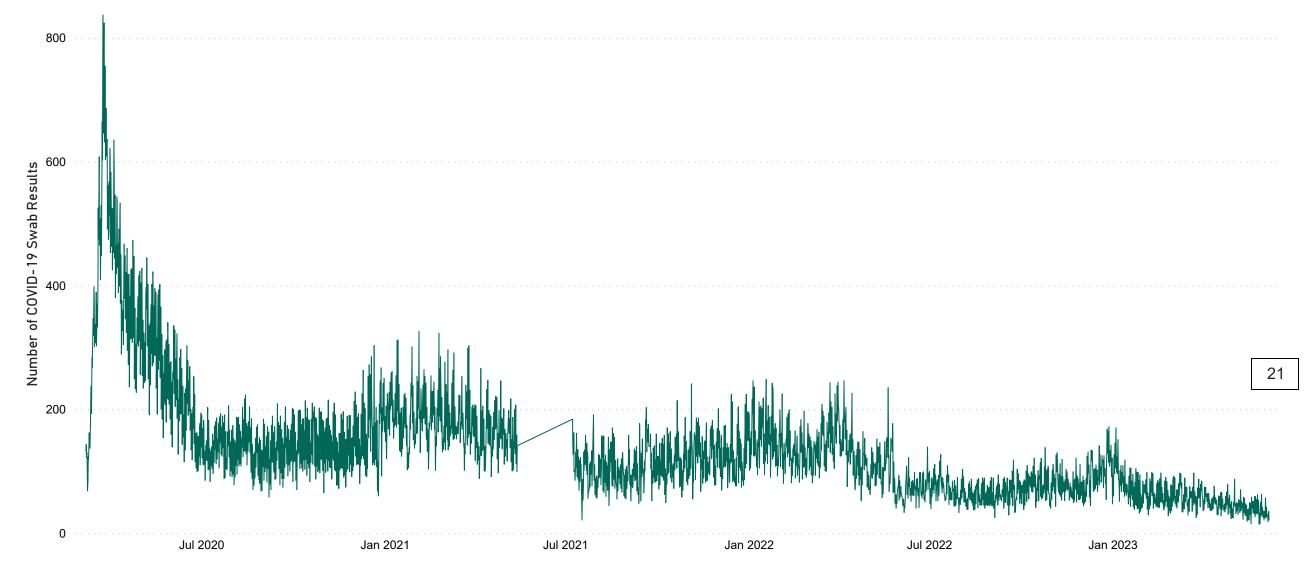
% Variance at 8am of confirmed COVID-19 cases admitted across 29 sites to the previous day



 Jul 2020
 Jan 2021
 Jul 2021
 Jan 2022
 Jul 2022
 Jan 2023

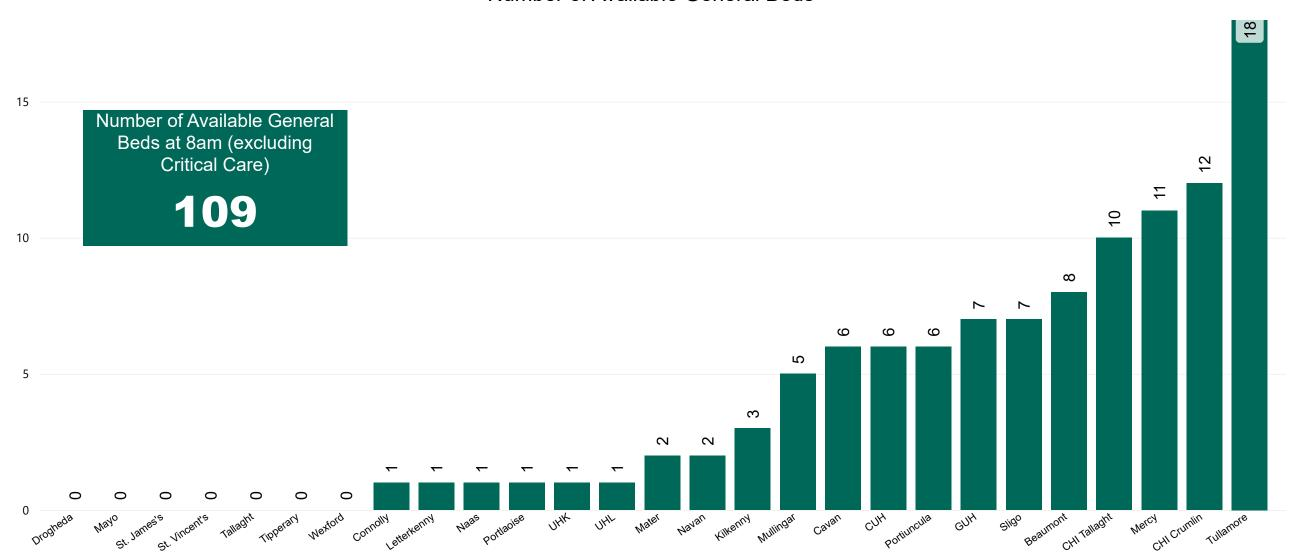
## Number of Suspected COVID-19 Swab Results Awaited Across 29 acute sites as at 06/06/2023

Number of COVID-19 Swab Results Awaited at 0800hrs, 1400hrs and 2000hrs



### Number of Available General Beds on 06/06/2023

#### Number of Available General Beds



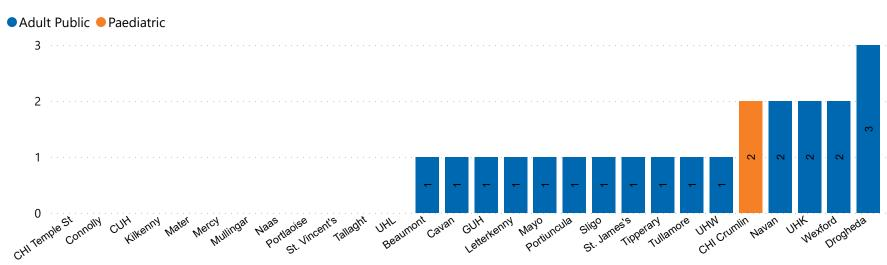
### Number of ICU/HDU Beds Available on 06/06/2023

Number of Available ICU/HDU Beds at 10:30

Adult Public Beds Paeds Beds
20
2

\*Due to the dynamic nature of reporting, available beds may differ depending on capacity and reserved status at individual sites for critical care beds. Furthermore, some of the available beds may be specialist beds, not available for admission of general ICU patients.





#### **ADULT**

Total Adult ICU/HDU Beds Open & Staffed

291

Occupied Adult ICU/HDU Beds 272

(Including 12 COVID-19 patients)

Adult ICU/HDU Beds Reserved for Patients

16

### **PAEDS**

Total Paeds ICU/HDU Beds Open & Staffed

29

Occupied Paeds ICU/HDU Beds 26

(Including 0 COVID-19 patients)

Paeds ICU/HDU Beds Reserved for Patients

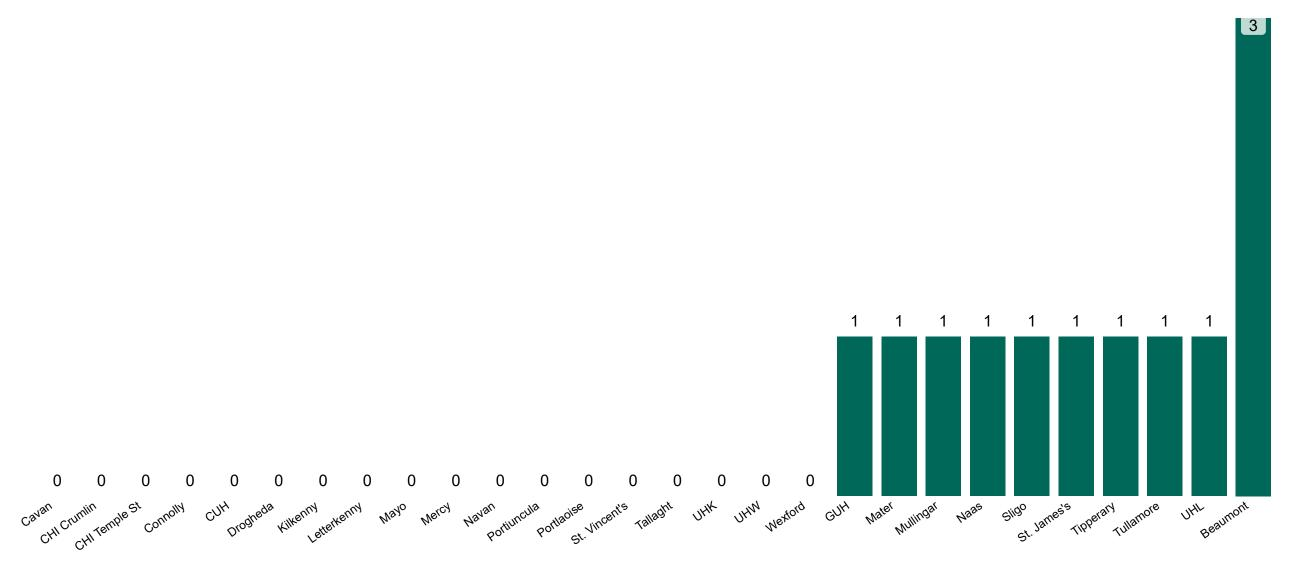
3

## ICU/HDU Summary as at 06/06/2023 10:30

New COVID-Confirmed Patients in ICU/HDU during previous 24 hrs – (8am to 8am) (n) COVID-Confirmed Patients in ICU/HDU **COVID-Confirmed Patients invasively ventilated** 12 Total Number of Patients invasively ventilated Total Number of Patients in ICU/HDU 101 298

## **Confirmed COVID-19 Cases in ICU/HDU**

Confirmed COVID-19 Cases in ICU/HDU 06/06/2023



## **Confirmed COVID-19 Cases in ICU/HDU**

Confirmed COVID-19 Cases in ICU/HDU from 27/03/2020 to 06/06/2023





## **DOCUMENT ENDS**