COVID-19 Daily Operations Update Acute Hospitals

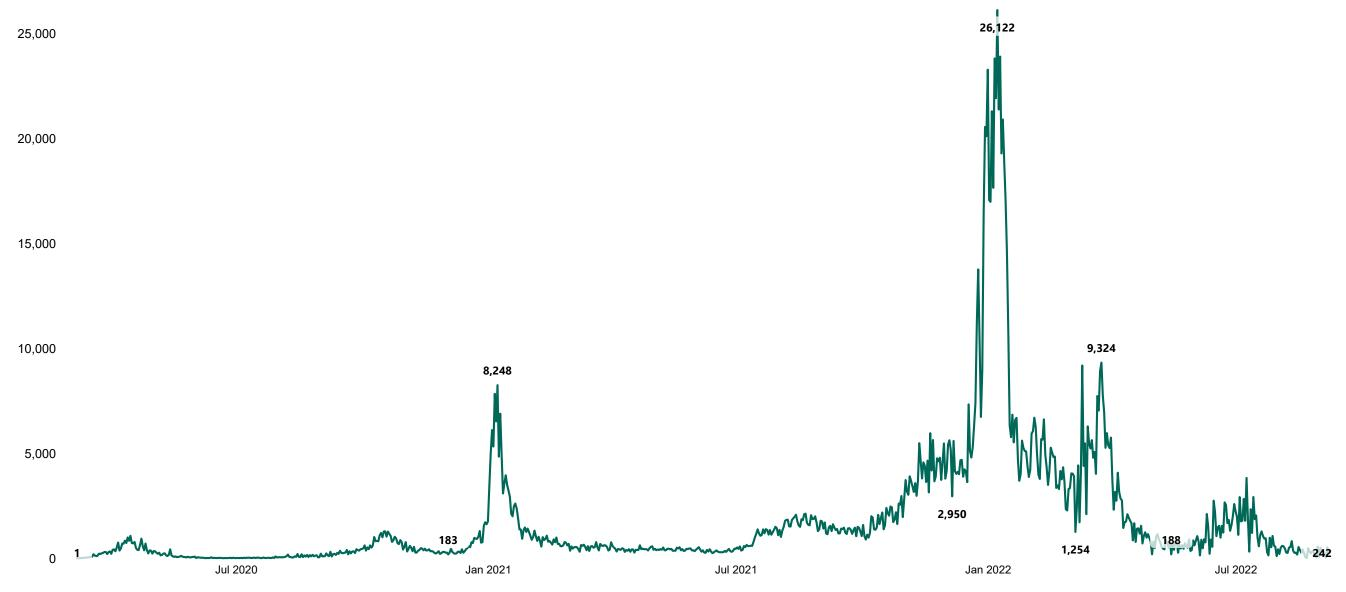
Performance Management and Improvement Unit

2000hrs Wednesday 07th September 2022



# New Confirmed COVID-19 Cases in the Republic of Ireland as at 07/09/2022

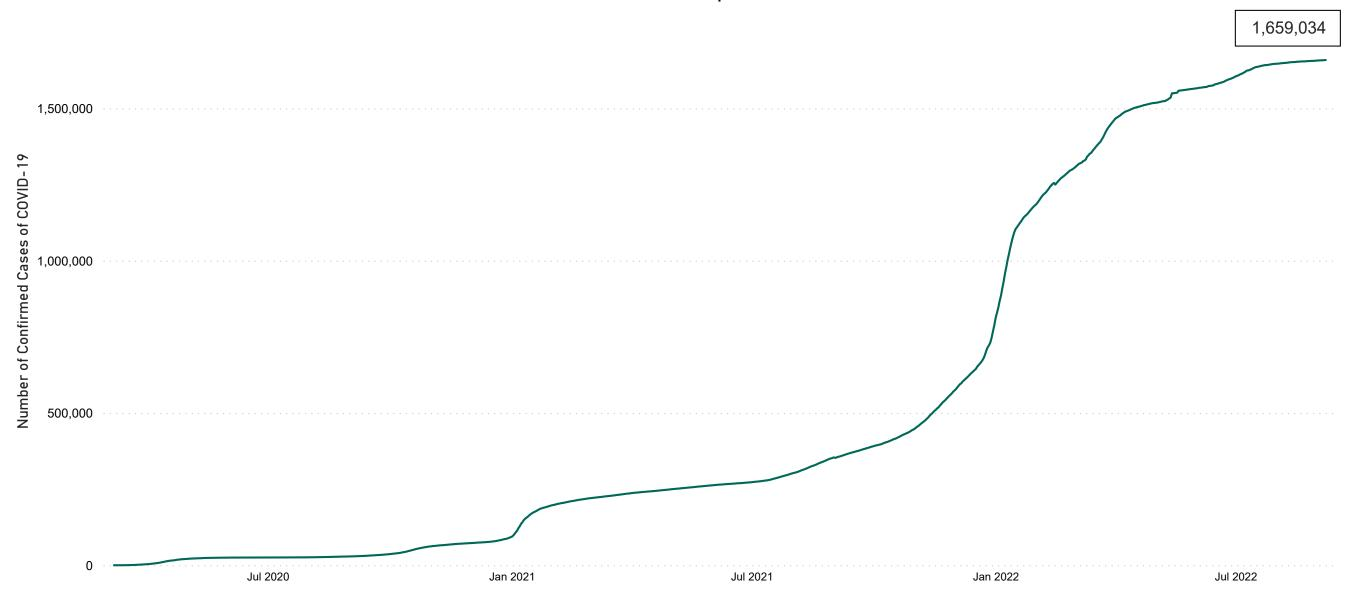
New Confirmed COVID-19 Cases in the Republic of Ireland as at 07/09/2022



**Source:** Department of Health 2020, < https://www.gov.ie/en/news/7e0924-latest-updates-on-covid-19-coronavirus/> up to 05/09/21 and from <a href="https://covid19ireland-geohive.hub.arcgis.com/">https://covid19ireland-geohive.hub.arcgis.com/</a>> thereafter

# Confirmed Cases of COVID-19 in the Republic of Ireland as at 07/09/2022

Confirmed Cases of COVID-19 in the Republic of Ireland as at 07/09/2022



# Geographical Spread of COVID-19 Confirmed Cases and Suspected Cases across Acute Hospital Sites as at 07/09/2022 20:00

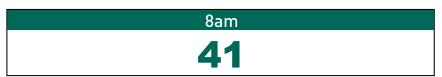


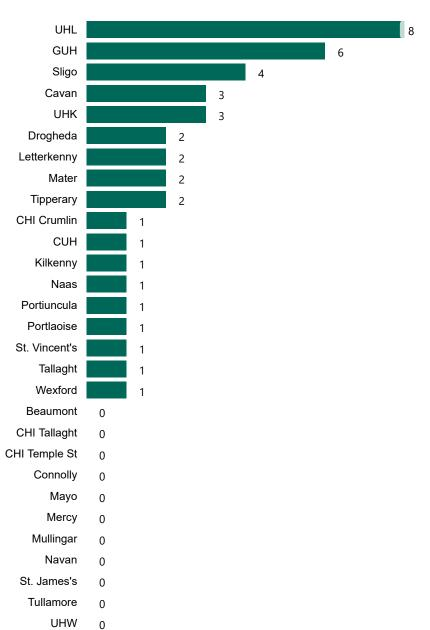
### Total Confirmed COVID-19 Cases

8am	2pm	8pm
243	243	226

# UHL **GUH** St. Vincent's Drogheda CUH Beaumont Sligo Mater 10 Cavan Letterkenny Tipperary UHW Mayo St. James's Tullamore UHK Wexford Naas Portiuncula Connolly Kilkenny Portlaoise Tallaght CHI Crumlin Mercy 1 CHI Tallaght CHI Temple St \_ 0 Mullingar 0 Navan

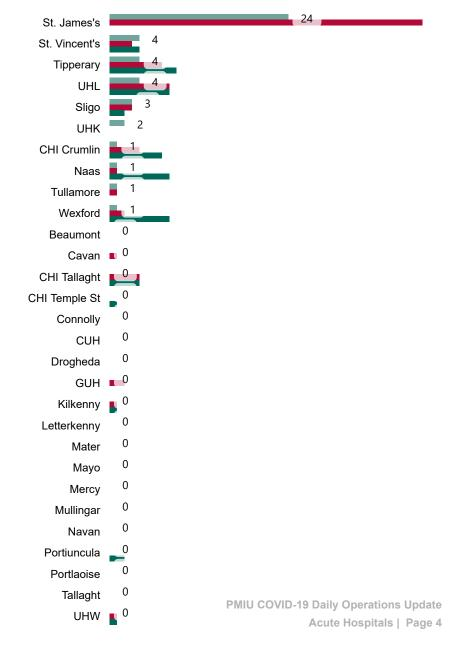
## Total Confirmed COVID-19 Cases (Past 24 Hours)





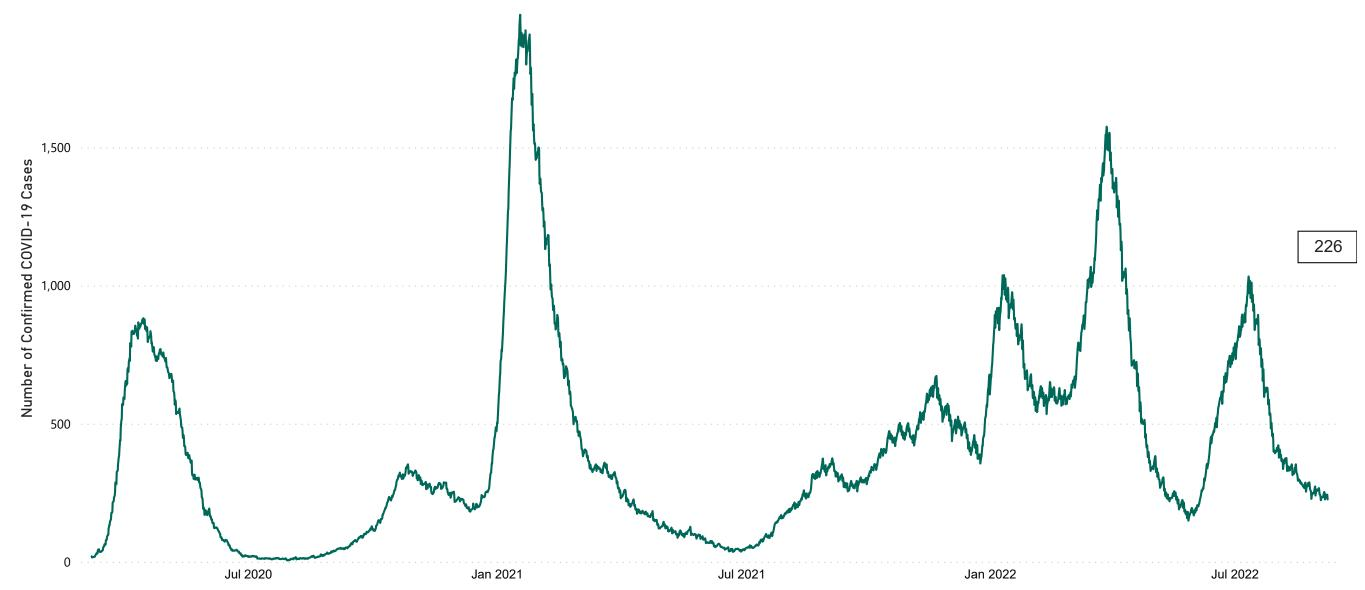
## Current Number of COVID-19 Suspected Cases

8am	2pm	8pm
<b>55</b>	80	45



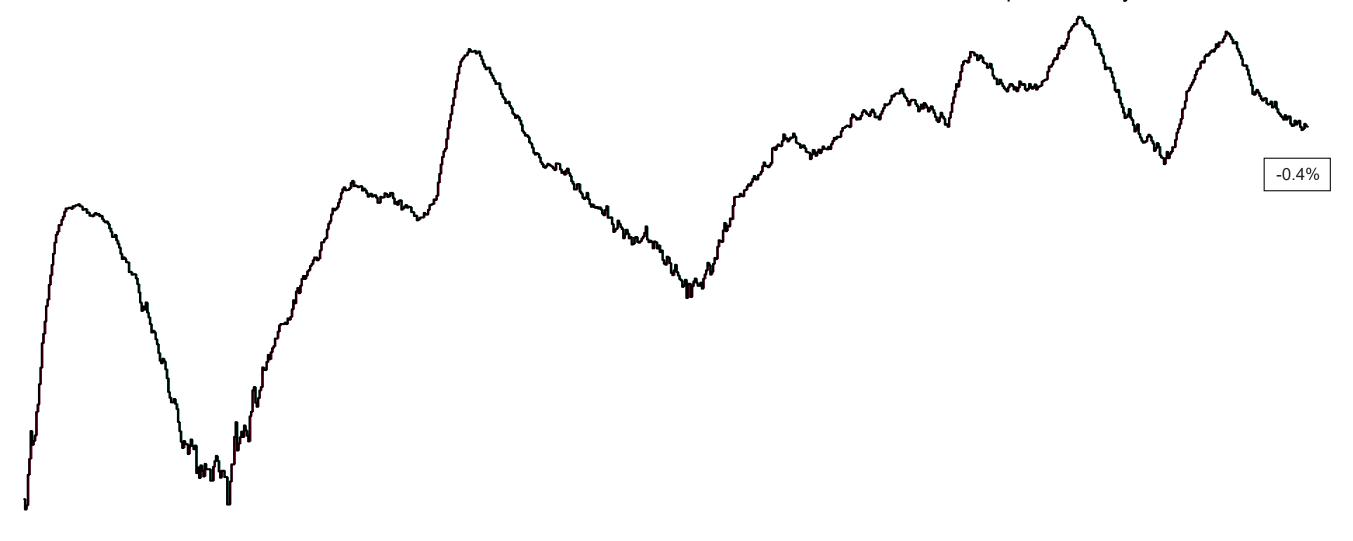
# Number of Confirmed COVID-19 Cases Admitted across 29 acute sites (including CHI)

Number of Confirmed COVID-19 Cases Admitted on Site at 0800hrs, 1400hrs and 2000hrs



# Percentage Variance at <u>8am</u> of Confirmed COVID-19 cases Admitted Across 29 sites compared to the previous day

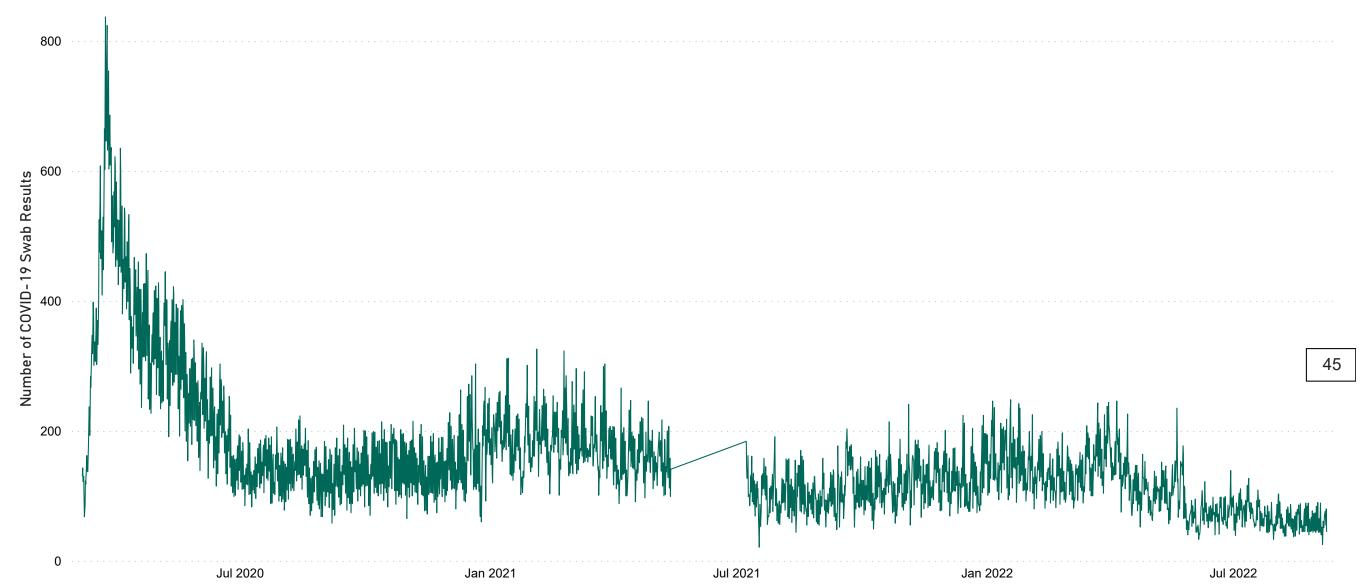
% Variance at 8am of confirmed COVID-19 cases admitted across 29 sites to the previous day



 Jul 2020
 Jan 2021
 Jul 2021
 Jan 2022
 Jul 2022

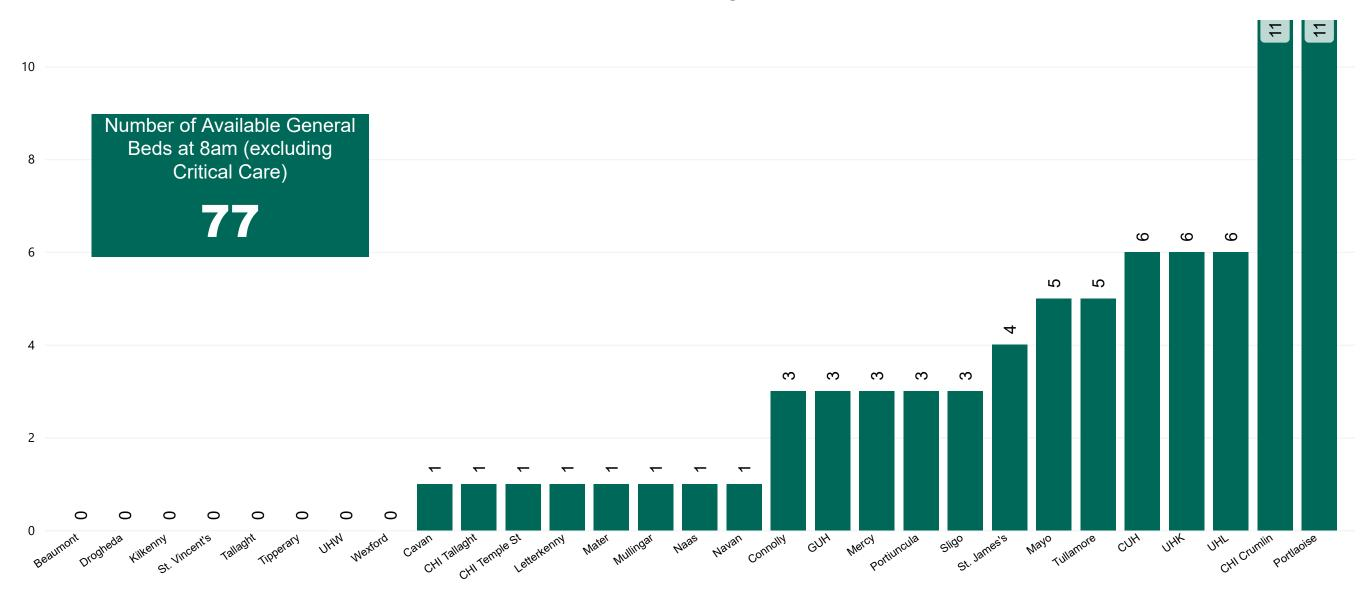
# Number of Suspected COVID-19 Swab Results Awaited Across 29 acute sites as at 07/09/2022

Number of COVID-19 Swab Results Awaited at 0800hrs, 1400hrs and 2000hrs



# Number of Available General Beds on 07/09/2022

# Number of Available General Beds




# Number of ICU/HDU Beds Available on 07/09/2022

Number of Available ICU/HDU Beds at 10:30

Adult Public Beds Paeds Beds 15

\*Due to the dynamic nature of reporting, available beds may differ depending on capacity and reserved status at individual sites for critical care beds. Furthermore, some of the available beds may be specialist beds, not available for admission of general ICU patients.





Total Adult ICU/HDU Beds Open & Staffed

277

Occupied Adult ICU/HDU Beds 262

(Including 10 COVID-19 patients)

Adult ICU/HDU Beds Reserved for Patients

28

# **PAEDS**

Total Paeds ICU/HDU Beds Open & Staffed

Occupied Paeds ICU/HDU Beds

(Including 0 COVID-19 patients)

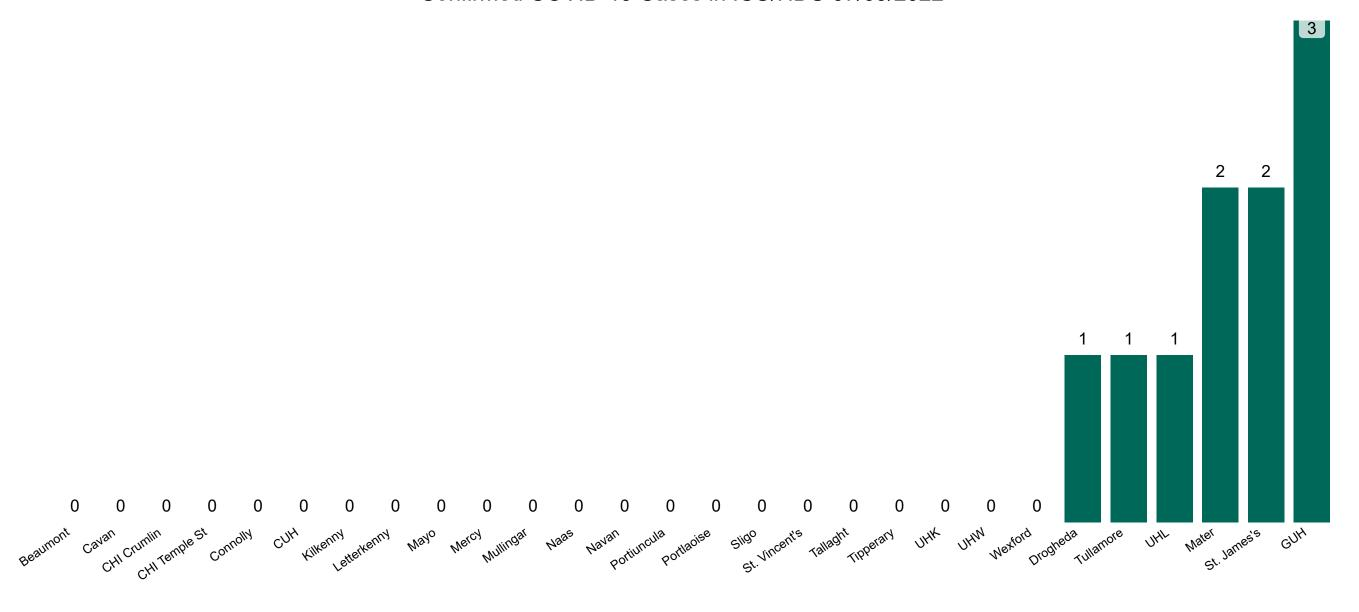
Paeds ICU/HDU Beds Reserved for **Patients** 

# ICU/HDU Summary as at 07/09/2022 10:30

New COVID-Confirmed Patients in ICU/HDU during previous 24 hrs – (8am to 8am) (n)		
3		
COVID-Confirmed Patients in ICU/HDU	COVID-Confirmed Patients invasively ventilated	
10	6	
Total Number of Patients in ICU/HDU	Total Number of Patients invasively ventilated	
290	98	

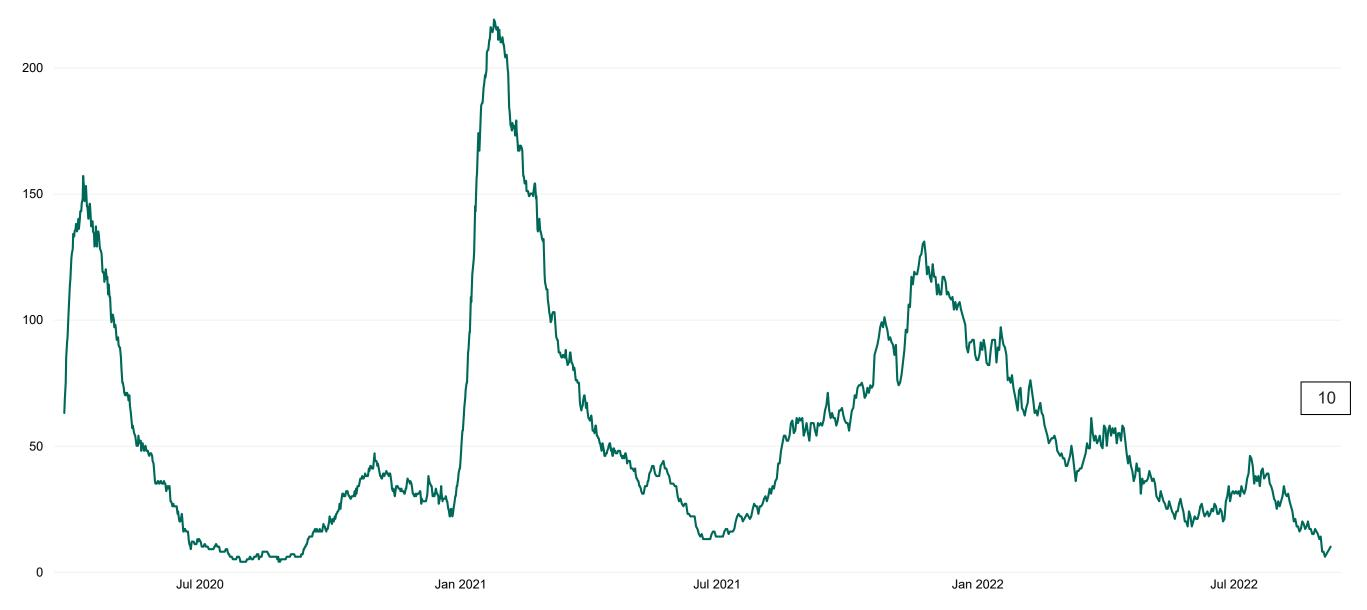
# **Confirmed COVID-19 Cases in ICU/HDU**

Confirmed COVID-19 Cases in ICU/HDU 07/09/2022



# **Confirmed COVID-19 Cases in ICU/HDU**

Confirmed COVID-19 Cases in ICU/HDU from 27/03/2020 to 07/09/2022



# **DOCUMENT ENDS**