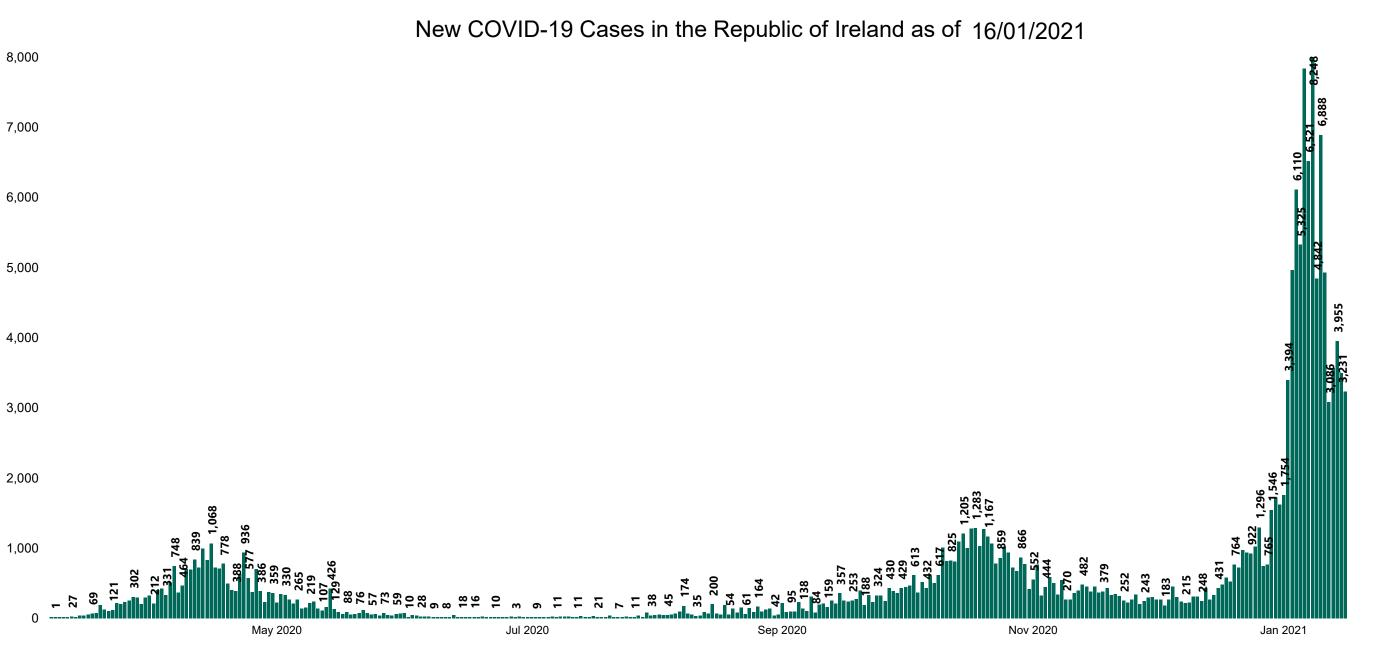
COVID-19 Daily Operations Update Acute Hospitals

Performance Management and Improvement Unit

2000hrs Saturday 16th January 2021



New Confirmed COVID-19 Cases in the Republic of Ireland as at 16/01/2021



Source: Department of Health 2020, < https://www.gov.ie/en/news/7e0924-latest-updates-on-covid-19-coronavirus/>

Percentage Increase compared to the Previous Day as at 16/01/2021

% Increase in total confirmed cases compared to the previous day since 06 March * Baseline is 13 cases at 05-March-2020

May 2020

Jul 2020

Sep 2020

Nov 2020

Jan 2021

1.94%

Confirmed Cases of COVID-19 in the Republic of Ireland as at 16/01/2021

	Con	firmed Cases of COVID-19	in the Republic of Irela	nd as of 16/01/2021	
180,000					169,780
160,000					
140,000 6					
Number of Confirmed Cases of COVID-19 150,000 100,000 80,000 60,000					
Confirme 000,08					
00,000 of 60,000					
Ź 40,000					
20,000					
0	May 2020	Jul 2020	Sep 2020	Nov 2020	Jan 2021

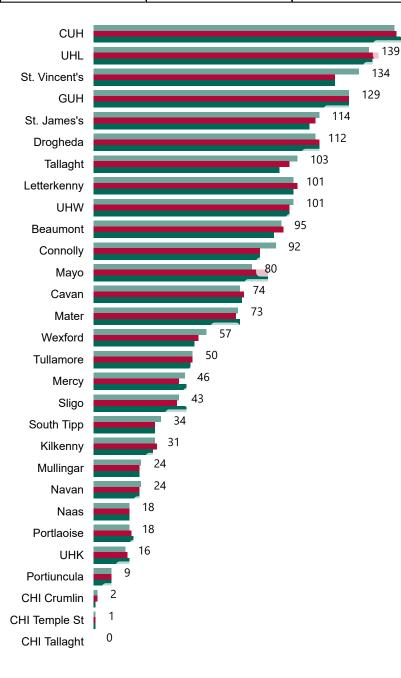
Geographical Spread of COVID-19 Confirmed Cases and Suspected Cases across Acute Hospital Sites as at 16/01/2021 20:00



Total Confirmed COVID-19 Cases

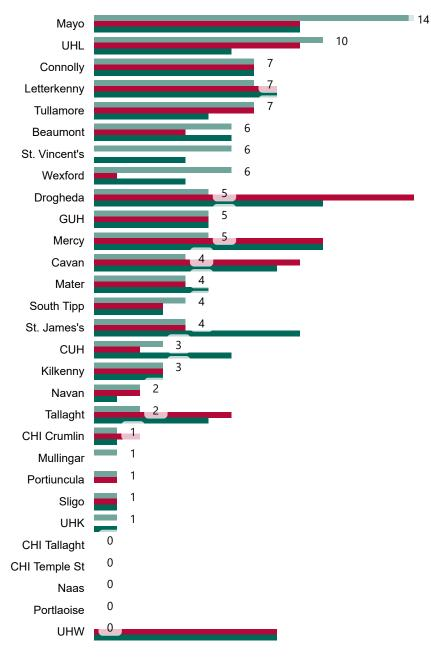
8am	2pm	8pm	
1848	1854	1872	

152



Total Confirmed COVID-19 Cases (Past 24 Hours)

8am	2pm	8pm		
125	119	109		



Current Number of COVID-19 Suspected Cases

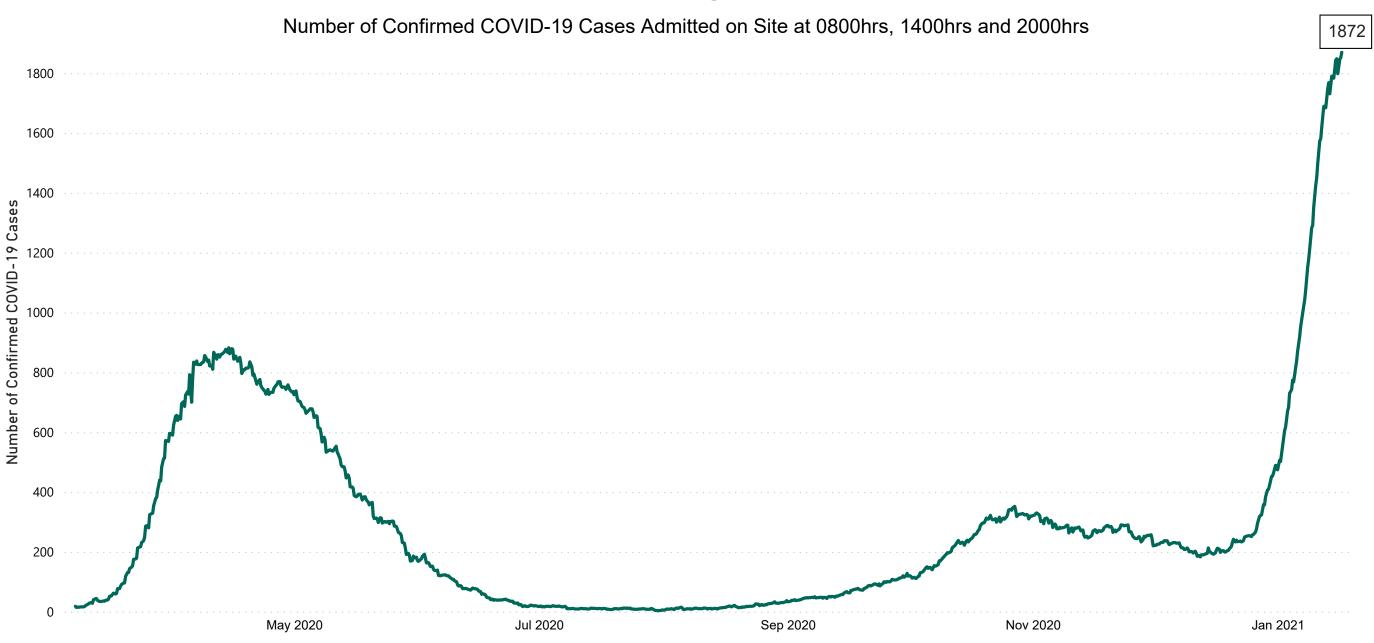
8am	1		2pm	(8pm
20	5	1	79	1	36
St. James's				41	
Beaumont		11			
UHL		10			
Connolly		8			
St. Vincent's		8			
Mercy	6				
Tallaght	6				
CUH	5				
Мауо	5				
South Tipp	5	-			
Mater	4	_			
CHI Crumlin	3				
Letterkenny	3				
Mullingar	3				
Naas	3				
Navan	3				
Cavan	2				
Sligo	2				
UHW	2				
CHI Tallaght	1				
CHI Temple St	1				
GUH	1				
Portiuncula	1				
Portlaoise	1				
Wexford	1				
Drogheda	-				
Kilkenny					
Tullamore	0		PMILL COVID	-19 Daily One	rations Undat

0

UHK

PMIU COVID-19 Daily Operations Update Acute Hospitals | Page 5

Number of Confirmed COVID-19 Cases Admitted across 29 acute sites (including CHI)



Percentage Variance at <u>8am</u> of Confirmed COVID-19 cases Admitted Across 29 sites compared to the previous day

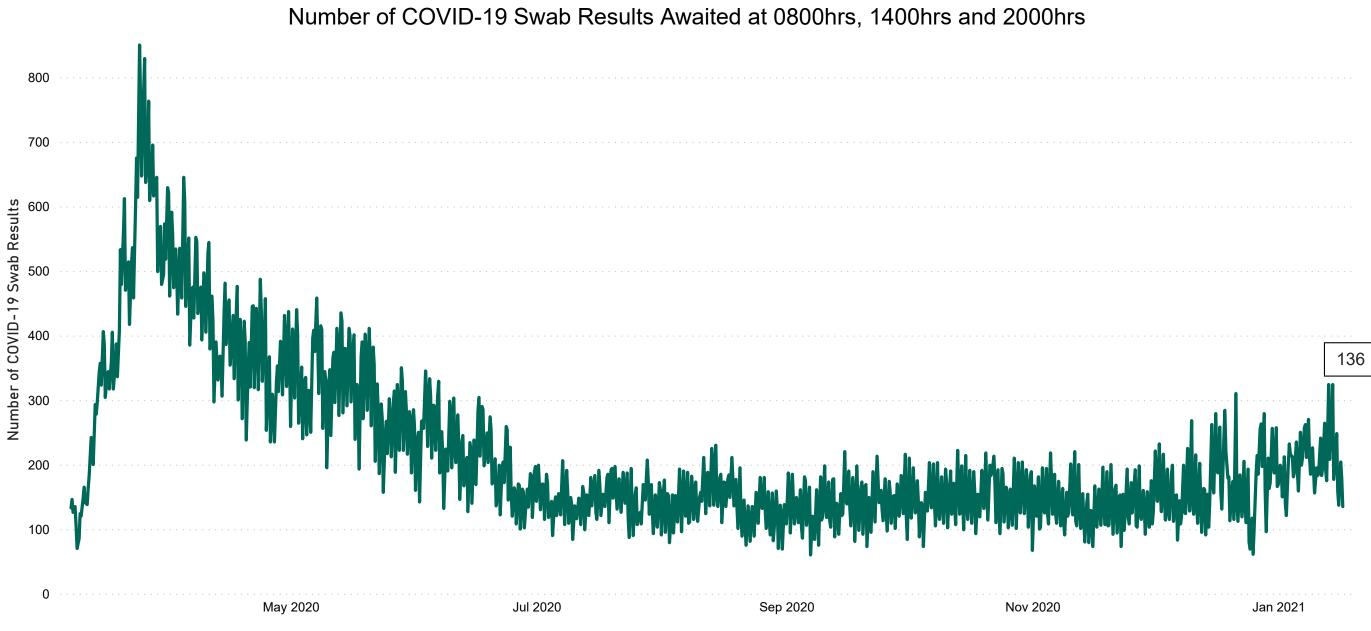
% Variance at 8am of confirmed COVID-19 cases admitted across 29 sites to the previous day

 $\int \int My 20$ JU 20 Sp 20 No 20

Jan 2021

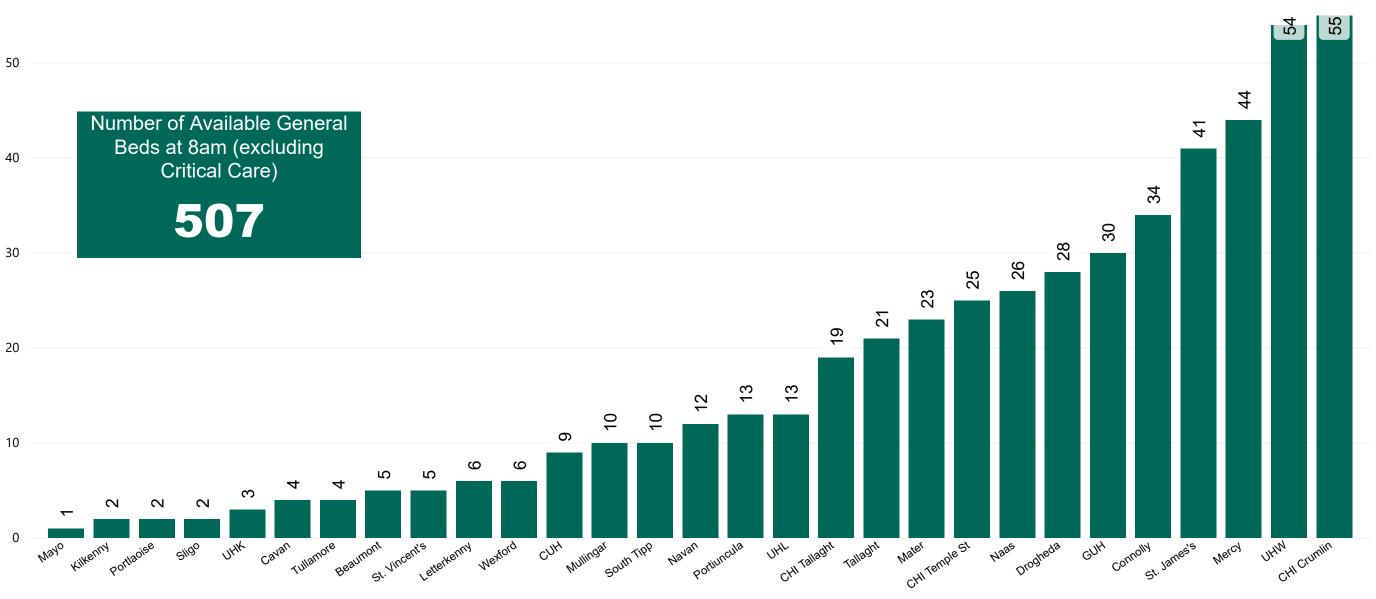
0.1%

Number of Suspected COVID-19 Swab Results Awaited Across 29 acute sites as at 16/01/2021



Number of Available General Beds on 16/01/2021

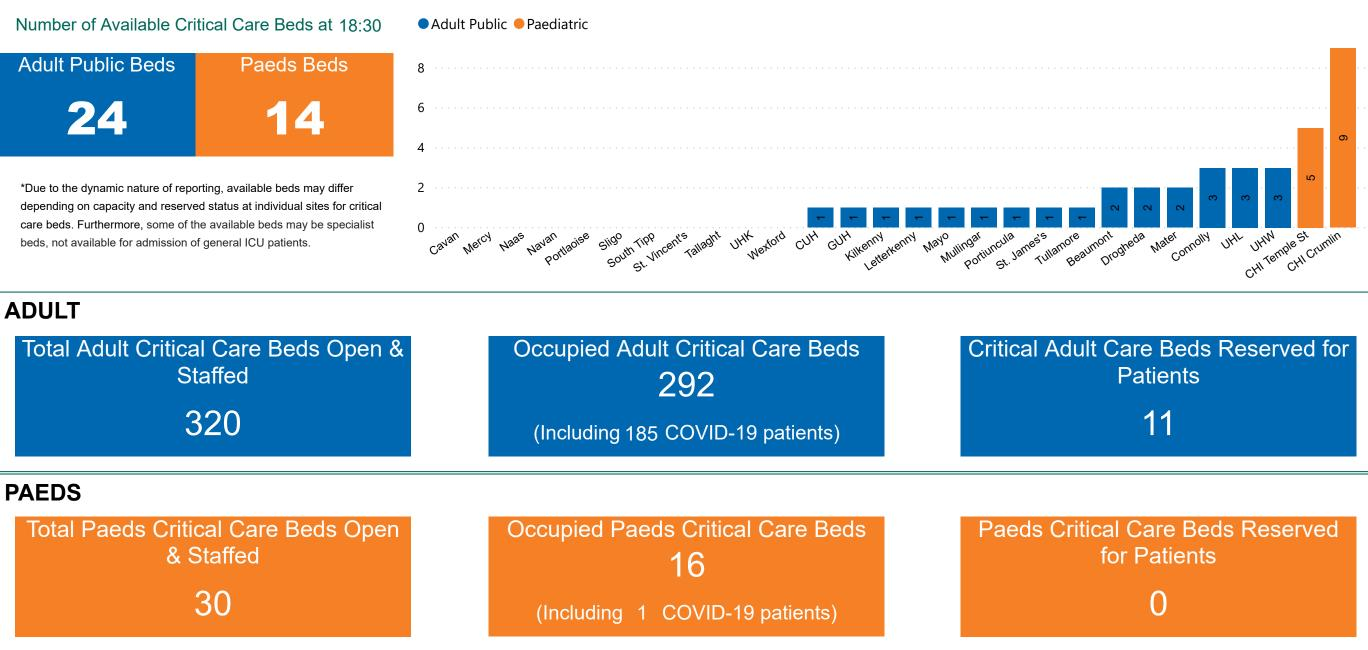
Number of Available General Beds



Sources: (General Bed Vacancies) - SBAR Portal

Number of Critical Beds Available on 16/01/2021

Available Critical Care Beds



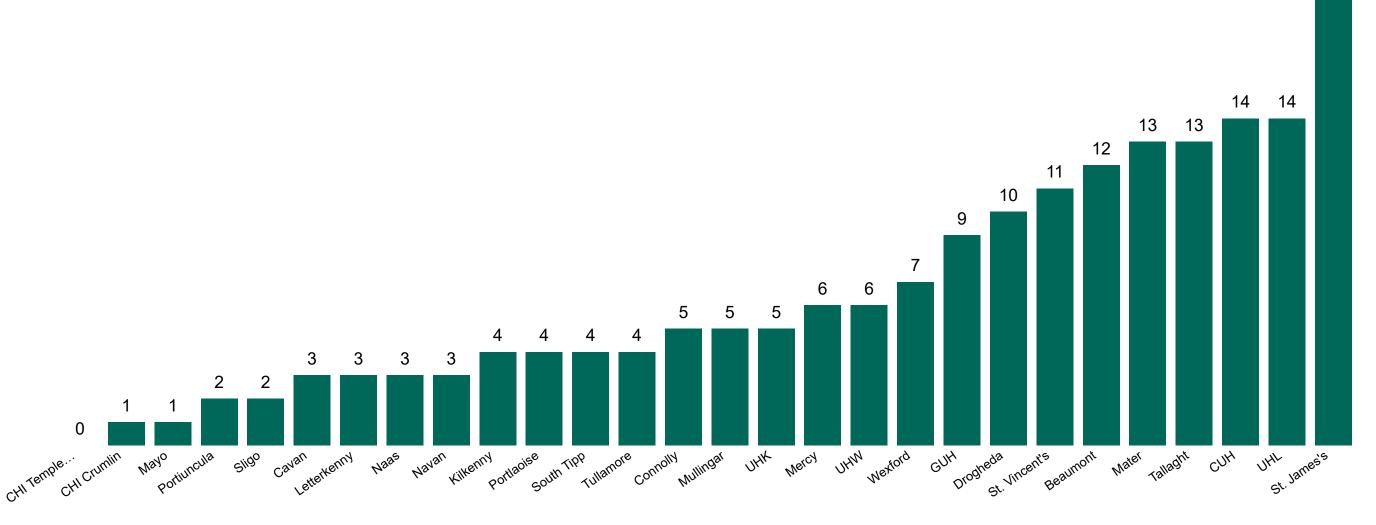
Sources: (Critical Care Bed Vacancies) - ICU Bed Information System (National Office of Clinical Audit (NOCA))

Critical Care Summary as at 16/01/2021 18:30

Confirmed COVID-19 cases in Critical Care Units	Suspected COVID-19 cases in Critical Care Units
186	5
COVID-19 Deaths in Critical Care Units during previous 24hrs (8am to 8am) – update at 10am daily	Suspected COVID-19 Deaths in Critical Care during previous 24hrs (8am to 8am) – update at 10am daily
3	0
Confirmed COVID-19 Ventilated cases	Suspected COVID-19 Ventilated cases
111	

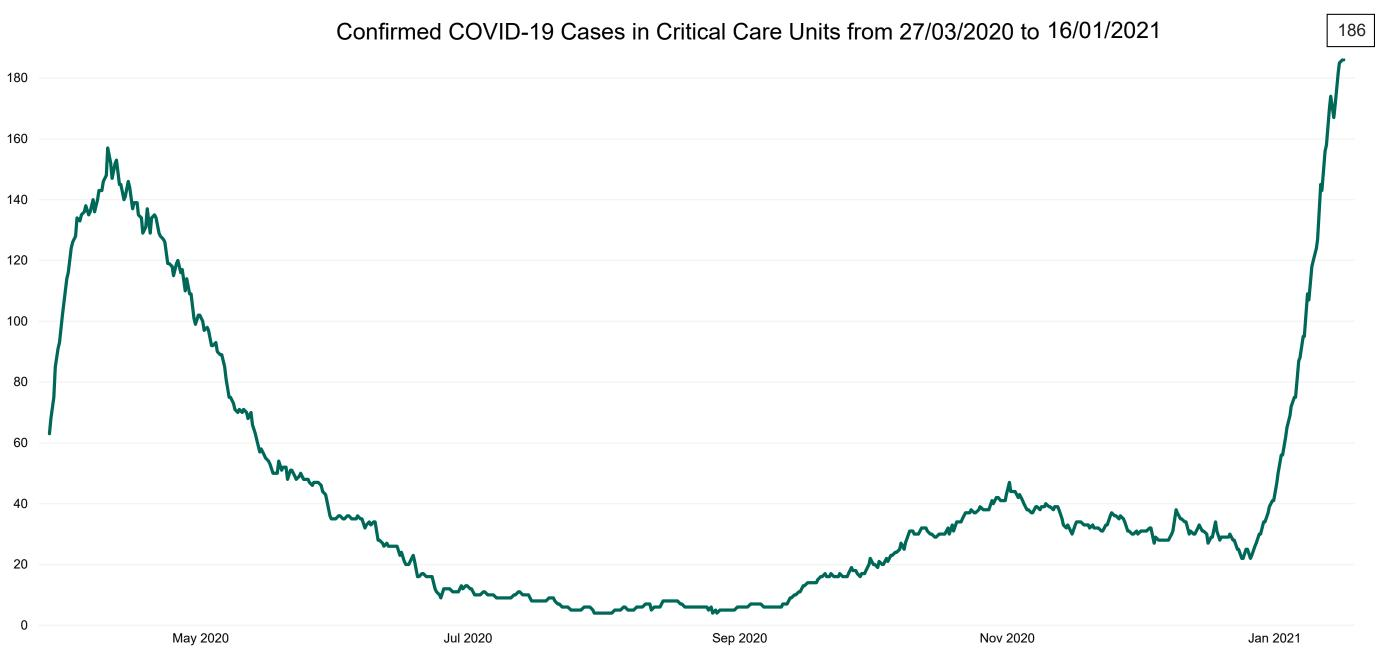
Confirmed COVID-19 Cases in Critical Care Units

Confirmed COVID-19 Cases in Critical Care Units 16/01/2021



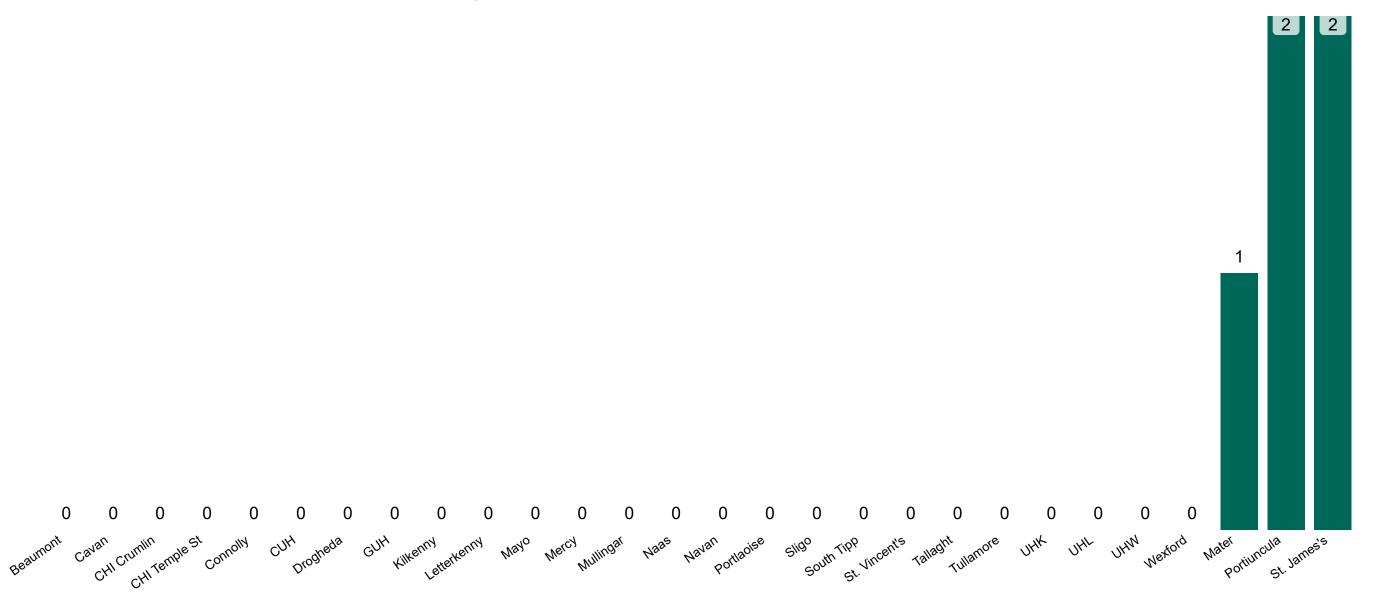
22

Confirmed COVID-19 Cases in Critical Care Units



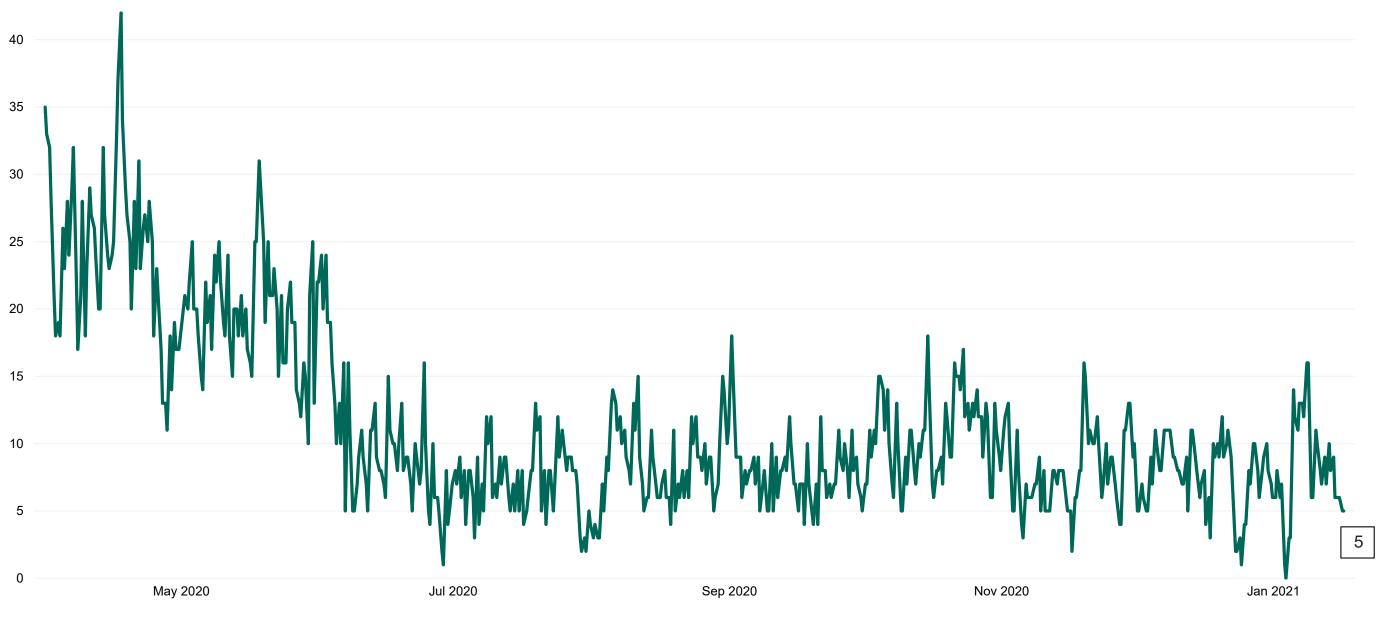
Suspected COVID-19 Cases in Critical Care Units

Suspected COVID-19 Cases in Critical Care Units 16/01/2021



Suspected COVID-19 Cases in Critical Care Units





DOCUMENT ENDS