Prepared by:	DIME Team HSE NDTP
Approved by:	Orla Smith HSE NDTP
Version number:	V9
Date:	May 2022

# Consultant Post Matching Module, Guide for Medical HR Users, NDTP – Doctors Integrated Management E-System



1

# **NDTP Support Contact Details**

dime.team@hse.ie

consultant.applications@hse.ie

National Doctors Training & Planning Block 9E, Sancton Wood Building Heuston South Quarter Saint John's Road West Dublin 8 <u>www.hse.ie/doctors</u>



# Consultant Post Matching Module, Guide for Medical HR Users,

NDTP – Doctors Integrated Management E-System

# Contents



# Section 1 – Introduction to the Consultant Post Matching Module &

# Doctors Integrated Management E-System (DIME)

The Consultant Post Matching Module was rolled out nationally in 2017. This Module gives NDTP the ability to create Consultant posts approved by the Consultant Applications Advisory Committee (CAAC) on DIME. Employers are then able to assign Consultants to their respective posts. The recording of all posts allows for more accurate reporting at local and national level and helps to inform workforce planning decisions.

DIME is a quadripartite system which encompasses National Doctors Training & Planning, the Irish Medical Council, the Postgraduate Medical Training Bodies and Clinical Sites. The DIME system continues to be upgraded and developed on an on-going basis and currently consists of seven separate modules.

Currently there are approximately 600 service users that have access to some or all the DIME modules. These service users include Medical HR Staff, Postgraduate Medical Training Bodies and Occupational Health Departments.

## **DIME Access Forms**

In order to gain access to the DIME system an access request form including a declaration is completed by each employer/clinical site employee agreeing to the terms of use of the system.

<u>System Access Request Forms</u> for Medical Manpower / HR in Clinical Sites, Community Health Care Organisations and Hospital Groups. Completed forms should be scanned and returned by email to the DIME Team <u>dime.team@hse.ie</u>

The DIME System can be accessed from any PC, Laptop via the latest version of Internet Explorer or Google Chrome. <u>Please note that Firefox browser is not compatible with the DIME System.</u>

The DIME System is secure and protected by a Secure Socket Layer (SSL) certificate. The browser displays a padlock symbol which means there is a secure connection; data transferred over the internet is encrypted and not visible to third parties. This technology is used e.g. for Internet Banking/Credit Card transactions. For security reasons DIME Users should not allow the browser to save their password.

If you have forgotten your DIME Password please email the DIME Team via email <u>dime.team@hse.ie</u>



# Section 1 - Search for a Post

## 1.1 Searching for a Post by Post Reference Number

If the user knows the post reference number, this is the most efficient way of searching for the post. Click on the Consultant Post Matching Module and click on Posts:

NCHD Post Matching	🔶 Post 👻 🧟 Assignments
Consultant Post Matching	Ref #:
<b>C</b>	٩
Posts	
<b>F</b>	Drag a column header here to group b
MPs	# Clinical Site
Reports	
System Config	

Enter the post reference number in the reference number field and click on the magnifying glass beside this field or hit return to display the post details.

NCHD Post Matching	🔶 Post 👻 🧟 Assignments					
Consultant Post Matching	Ref #:	Clinical Site:	Hospital Group/CHO:	HSE Region:	Rating:	
<b>E</b>	2	ALL	✓ALL	▼ALL		*
		Medical Discipline:	Specialty:	Sub-Specialty:	Special Interest:	
Posts		ALL	<ul> <li>-ALL</li> </ul>	✓ALL ✓	ALL V	
Ē	Drag a column header here to group b	y that column				
MPs	# Clinical Site	Specialty	Subspecialty	Postholder		Stati
Reports				No data to display		
System Config						



## 1.2 Searching for a Post without a Post Reference Number

The user may search for a post using any one or a combination of the following parameters:

- Clinical Site
- Hospital Group / CHO
- HSE Region
- Medical Discipline
- Specialty
- Sub-Specialty
- Special Interest

Select the relevant details from the drop down lists and hit return or click on the magnifying glass.

NCHD Post Matching	🔸 Post 👻 🤮	Assignments									
Consultant Post Matching	Ref#:		Clinical Site:		Hospital Group/C	HO:	HSE Region:		Rating:		
<b>C</b>		2	ALL		ALL		ALL		🖉 🗹 🕛 🗹 🔇 🗹	হ 🔍	*
Posts			Medical Discipline:		Specialty:		Sub-Specialt		Special Interest:		
			ALL	~	ALL	~	ALL	~	ALL	~	
<b>E</b>	Drag a column heade	er here to group l	by that column								
MPs	#	Clinical Site		Specialty		Subspecialty		Postholder			Stat
<b>E</b>							No data to d	splay			
Reports											
<b>E</b>											
System Config											

To search by Specialty, Sub-specialty or Special Interest, the appropriate Medical Discipline must first be selected.

The system will display a maximum of 300 posts using this search screen. 15 posts will be displayed in the display pane at a time. The user can move from one page to the next using the arrows at the end of the pane.

Please note the search screen will only display posts for which the user's site is recorded as the principal clinical site. To see posts where the user's site is recorded as one of the other clinical sites but not the principal clinical site please run a report and all posts will be displayed. Please see Section 5 for guidance on how to run reports.



## Section 2 - View Post Details

### 2.1 View Post Details in Main Search Screen

Double click on the relevant post and the post details will display in the lower portion of the screen.

NCHD Post Matching		Assignments									
Consultant Post Matching	Ref #:		Clinical Site:		Hospital Group/C		HSE Region:		Rating:		
<b>C</b>		2		~	ALL	~	ALL	```	/ 🥝 🗹 🕛 🗹 🔕 🗹	۵,	•
			Medical Discipline:		Specialty:	Specialty:		y:	Special Interest:		
Posts			ALL	~	ALL	~	ALL	×	/ALL	~	
	Drag a column header	r here to group l	by that column								
MPs	#	Clinical Site		Specialty		Subspecialty		Postholder			
		l		for the second second		/		Not Set			
Reports	Page 1 of 1 (8 items)	512									
	Post Details							**			
	Id						Date	Post Created	Not Set		
System Config	Principal Clinical Site	2			Principal Site Commitme			ipal Site Commitment	39.00		
NER	WTE		1								
CAP	Approval										
OH Module	Status		Approved				Post	Ref #	Not Set		
Training Supports	Date of First Approv	al	08/07/2021				Date	of Last Approva	Not Set		
CCERS	CAP Post Type						CAPI	D			
		r									
Common	Letters Of Approval	l	View								
Logged in As	Details 1										
<u>a</u>	Discipline						Speci		None		
<b>R</b> *	Sub-specialty Post Title							al Interest mal Grade Code	1015		
Log Out	Post Title						Ivatio	mai drade code			
System Version	Details 2										
System version	Contract Class		Consultants' Contract 2008				Conti	act Type	Type A		
4.2.7	Contract Hours	:	39.00				Post	Capacity	39.00		
	Other Details										
	Academic Grade		Not Set				Post	Туре	Unapproved		
	Grade						Com	ments	Not Set		
	Status Change Date		08/07/2021				Post	Sub-status	Unmatched		

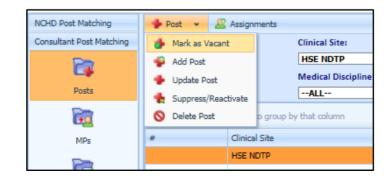
## 2.1 Setting Consultant Post Sub-Status as Vacant

The default Status for Consultant Post will always be **Unmatched** and will only update to Filled when an MP is matched to same or Vacant when a post has been marked as Vacant.

Functionality exists to mark a post as vacant.

#### Steps to mark a Post as Vacant

Navigate to the Consultant Post Matching Section, Select the Posts icon and under the 'Post' dropdown button, choose Mark as Vacant





# Section 3 - Consultant Details

### 3.1 View Consultant Details

Users may view consultants that are registered with the Medical Council by clicking the medical practitioner MPs button on the left hand menu. The following screen will appear:

NCHD Post Matching	& Assignments	🚨 View MP Details			
Consultant Post Matching	MC Ref #:	Forename:	Last Name:	Reg. Type:	
<b>E</b>		Q.		ALL	✔ 🤍 🗱
Posts	Drag a column hea	der here to group by that colur	nn		
i i i i i i i i i i i i i i i i i i i	#	Forename	Last Name	Reg Type	Reg
MPs					
					No data to di
Reports					
C.					
System Config					

Users may search for a consultant using their Medical Council reference number or name.

To search by Medical Council reference number, insert reference number and click magnifying glass or hit return.

To search by name insert forename and/or last name and click magnifying glass or hit return.

A list of all consultants that meet the criteria will appear as follows:

NCHD Post Matching	& Assignments	🚨 View MP Details					Last Import: 15/07/2
Consultant Post Matching	MC Ref #:	Forename:	Last Name: Re	ag. Type:			
<b></b>		۹		-ALL 🗸 🎗 🕷			
Posts	Drag a column hea	der here to group by that column					
6		Forename	Last Name	Reg Type	Reg Stat	Post Ref	Address
		E		Specialist Registration	Active		
MPs	1. S. 1.			Specialist Registration	Active		
in the second se	1			Specialist Registration	Active	Not Set	
Reports	1.00			General Registration	Inactive	Not Set	
	*			EEA registration	Inactive	Not Set	
i 🙀			1 constants	Control Description	A	Note Cat	(
System Config	Page 1 of 15 (300 i	tems) 🔄 1 2 3 4 5 6 7	<u>13</u> <u>14</u> <u>15</u> >				

Double click on the relevant consultant and their details will appear in the lower portion of the screen. To view further details, click the view details button.

& Assignments	🚨 View MP Details							
MC Ref #:	Forename:	Last Name:	Reg. Type:					
	2		ALL	🗸 🔍 💥				
Drag a column h	eader here to group by that o	olumn						
#	Forename	Last Name	Reg Type		Reg Stat	P	ost Ref	
			Specialist Regis	tration	Active	1		
	F 1	Le care	Specialist Regis	tration	Active	C	· · ·	
MP Details View	) items) 🔄 1 2 3 4	2 9 7 12 17 3	2 🕐					
MC Reg #					Name			
Address					Sex		Male	
Registration Typ	e Specialist	Registration			Registration	n Status	Active	
Alias	Not Set-	-			Conditions	Attached	No	
Date of retireme	ent							
Assignments —								
			Tenure Start Da	te End Dat	to	Status	Reg Status	Employment Status
#	Clinical Site	Post ref #	lenure Start De				heb status	employment status



The view details button displays the following screen:

MP Details		_ 🗆 X
Registration Number:		۰ ي
Name:		
Address:		
Sex:	Male	
Registration Date:		
Registration Type:	Specialist Registration	
Primary Qualification:	Abbreviation:     Descriptio	
Additional Qualifications:	Abbreviation:     Description: f     University: 「     CONFERRAL Late: (	
Specialist Division of the Register:	* Speciality * Division: * From Date: .	

## 3.1 Assigning a Consultant to a Post

To assign a consultant to a post search for and select the Consultant and click on the assignments button.

NCHD Post Matching	& Assignments	& View MP Details
Consultant Post Matching	MC Ref #:	Forename:
<b></b>		۹ 🗌
Posts	Drag a column head	er here to group by that column
67	#	Forename
MPs	Page 1 of 15 (300 ite	ems) < 1 2 3 4 5 6 7

The following screen appears:

Manage	e Assignme	nts									-
Post #	(leave bl	ank to se	arch):	🔏 Create	💥 Close						Ð
Drag a	a column l	header he	re to group by th	at column							
			Post #	Clinical Site	Grade	Start Date	End Date	Employment Stat	Assig		Γ
<u>Edit</u>	Confirm	<u>Delete</u>			Consultant			In Post	1.00	0	-
D	1 of 1 (1 it										
MC R	etails Vie	ew Details			Name						
Addre	-				Sex						11
Regist	tration	Special	ist Registration		Registratio	on Active					
Regist Type	tration	Special	ist Registration		Registratio Status	on Active					-
	tration	Special	-								



If the post reference number is known insert in the post # field and click create (see above). The following screen appears:

Match MP to Post							- 🗆 X
Post Details							1
Site			Grad	de	Consulta	int	
Speciality			Sub	-Speciality			
Special Interest	None		Ref	#			
MP Details							
Name	· · ·	··-,	MP	Ref #			
Birth Date *			Reti Date	rement e *			
Note that the syst the retirement da							correct as
Assignment			_			_	
Tenure *	Select	~	Grad		Sele		~
Contract Class *	Select	~	Con	tract Type *	Sele	ct	~
Start Date *			End	Date		=	
Working Hours							
Clinical Site		Approved Working Ho	urs	Actual Commitme	ent	WTE	^
		0.00	\$	39.00		0.00	
		h					-
Confirm Take up							
Take up *	Pending	~	Rea: leav	son for ing	Sele	ct	~
		Save	Car	ncel			

If the post reference number **is not known** click the create button:

Manage Assignments	
Post # (leave blank to search):	🗱 Close

The following search screen appears:

Post Search					>
🧏 Select 🛛 🗱 Ca	incel				÷
Ref #:	Clinical Site:	Hospital Group/CHO	: HSE Region:		
2	ALL 🗸	ALL 🗸	ALL 🗸	• 🔍 💥	
	Medical Discipline:	Specialty:	Sub-Specialty:	Special Interest:	
	ALL 🗸	ALL 🗸	ALL V	/ALL 🗸	]
Drag a column heade	er here to group by that	column			
#	Clinical Site	Specialty	Subspecialty	Postholder	Rati
		No data to displ	av	·	1
		Juta to alaph	-1		



A user may search for a post using any one, or a combination of the following parameters:

- Clinical Site
- Hospital Group / CHO
- HSE Region
- Medical Discipline
- Specialty
- Sub-Specialty
- Special Interest

Select the relevant details from the drop down lists and hit return or click on the magnifying glass. Click on the relevant post and click the select button.

Post Search			
🔏 Select 🛛 🗱 Ca	ancel		
Ref #:	Clinical Site:	Hospital Group	CHO: HSE Regi
2	ALL 🗸	ALL	✓ALL
	Medical Discipline:	Specialty:	Sub-Spec
	ALL 🗸	ALL	✓ALL
Drag a column head	ar hara ta arawa hu that	column	

The following screen appears

Match MP to Post							>
Post Details							-0-
Site			Grad	de	Consulta	int	
Speciality			Sub	Speciality			
Special Interest	None		Ref	#			
MP Details							
Name	· · ·	··-,	MP	Ref #			
Birth Date *		=	Reti Date	rement			
Note that the system the retirement da							e correct as
Assignment							
Tenure *	Select	~	Grad	de *	Sele	ct	~
Contract Class *	Select	~	Con	tract Type *	Sele	ct	$\sim$
Start Date *			End	Date			
Working Hours							
Clinical Site		Approved Working Hou	JFS	Actual Commitme	int	WTE	-
		0.00	<b>^</b>	39.00		0.00	
							Ŧ
Confirm Take up							
Take up *	Pending	~	Rea: leav	son for ing	Sele	ct	~
		Save	Car	ncel			



The following fields should be populated using the drop down lists and then click the save button:

- Date of Birth
- Retirement date populates automatically
- Tenure
- Grade
- Contract Class
- Contract Type
- Start Date
- Working Hours
- WTE populates automatically
- Take Up

The date of birth should be input in the format DD/MM/YYYY or select date from calendar.

When the date of birth is input hit the tab button on the keyboard and the retirement date will automatically populate to age 65. This can be overwritten by the user if required as the retirement date will depend on the date the consultant entered the public service and / or any breaks in service. Hit the save button.

The following screen will then appear:

Manage	Assignme	nts									- [
Post #	(leave bl	ank to se	earch):	🔏 Create	💥 Close					ļ	Ð
Drag a	a column l	header he	ere to group by th	at column							
			Post #	Clinical Site	Grade	Start Date	End Date	Employment Stat	Assig		
Edit	<u>Confirm</u>	Delete	1		Consultant	., 1	- 10 - 11	Ended	0.05	0	*
Edit	<u>Confirm</u>	Delete		·	Consultant	(	45.00	Ended	0.00	0	

The user must click on confirm to ensure that the consultant is placed in the post. Users may edit an assignment by clicking on the relevant options.

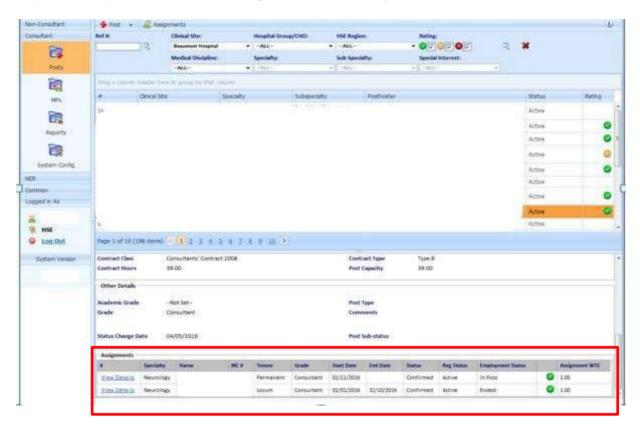
Note that it is possible to assign more than one person to a post, provided the total WTE does not exceed the post WTE.

If a Consultant is matched to a post where the start date of the Consultant in the post is before the most recent approval date for the post the following screen will appear:





To continue to match the Consultant to the post click the ok button. It is important to ensure that the employment status is correct. For example, the Consultant may have been in post in a locum capacity until the approval date and then changed to a permanent contract. This instance would require two separate matches indicating the different employment statuses:



To cancel matching the Consultant to the post click the cancel button.



#### 3.2 Editing a Consultant Post

To edit a post, highlight the relevant consultant, click on assignments and select manage assignments.Select edit

													÷
MP #	(leave bla	nk to sea	arch):		_ <u>&amp;</u>	Create	X Close						4
Drag a	a column l	header he	ere to gro	up by tha	at column								
			Constall	Manag	MC 4	Crede	Church Darks	Fed Data	Chabur	Dee Cheb	Constant	0	Г
			Specialt	Name	MC #	Grade	Start Date	End Date	Status	Reg Stat	Employr	Assig	
Edit	Confirm	Delete	Specialt	Name		Grade Consulta		End Date	Status Pending	Reg Stat	Employr Ended	Assi <u>c</u> 0.00	

#### 3.1 Ending a Consultant's Assignment in a Post

To end a consultant's assignment in a post, highlight the relevant consultant, click on assignments, select manage assignments and select edit.

	ge Assignme													_
MP	# (leave bla	ink to sea	arch):		_ &	Create	💥 Close						l	Ð
	g a column l	header he	are to gro	up by tha	t column									
	-		Specialt	Name	MC #	Grade	Start Date	End Date	Status	Reg Stat	Employr	Assiç		Г
Edit	Confirm	<u>Delete</u>	, h	n an Car	*~l	Consulta		*	Pending	Active	Ended	0.00	0	-

#### The following screen appears:

Last Name:	Match MP to Post		- 🗆 ×		
tenege Assignments	Post Details		0		- 🗆 >
Post # (leave blank t	Site	Grade Consultant	· -	3	Ų.
and the second second second	Speciality	Sub-Speciality			
Drag a column head	Special Interest None	Ref#			
	MP Details		nt	Statu Assic	_
Edit Confirm Del	Name	MP Ref #		0.00	0
	Birth Date *	Retirement C			-
		es retirement date at age 65, but this may n when the individual entered the pension sch			
	Assignment				
	Tenure * Permanent	Grade * Consultant	V		~
	Contract Class * Consultants' Contract 1997 🗸	Contract Type * Category 2	~		
Page 1 of 1 (1 items	Start Date * 02/01/1998	End Date			
MP Details View D	Working Hours		-		12
MC Reg # 0	Clinical Site Working	Hours Commitment WTE	1.1		
Address C	Beaumont Hospital	33.00 0.00			
Registration Type 5			-		
Allas					
Allas			5		
	Confirm Take up	<u> </u>	-		
	Take up * Confirmed	Reason for Select-	<u> </u>		
	Sav	e Cancel			
					~
	<		>		



The user should input an end date, reduce the working hours to zero and input the reason for leaving. Click the save button to save any changes.

#### 3.2 Matching a Locum Consultant to a Post

Locum appointments may be made in the following circumstances:

- When the permanent post holder is on a period of leave, e.g.: maternity leave, sick leave, unpaid leave, leave of absence, career break etc.
- When the permanent post holder is seconded to another role on a temporary basis, e.g.: clinical programme lead, clinical director, etc.
- A permanent post holder has been appointed to the post, but has not yet commenced employment.

Circular 21/2015 sets out the conditions and process by which permanent consultant posts may be filled with locum appointments or temporary appointments. The circular is available at:

http://www.hse.ie/eng/staff/leadership\_education\_development/met/consultantapplications/doc1 /hse\_hr\_circular\_021\_2015.pdf

To manage situations where a locum consultant may be employed to cover for the permanent consultant who is the post holder, when matching the locum consultant to the post on DIME users should reduce the post occupancy of the permanent consultant as appropriate.

							- 0
Post Details							s.
Site			Gra	de			
Speciality			Sub	Speciality			
Special Interest			Ref				
MP Details				tana a		-	
Name			MP	Ref #			
Birth Date *	1	(I)	Reti	rement			
	ystem automati etirement date						
Tenure *		141	Gra	de *	Consul	tant	~
Contract Class *		1×1	Con	tract Type *	Type 8	CON M	×1
Start Date *				Date			
start base							
			_				
		Working He	ours	Commitm	ent	WTE	1
Working Hours		Working He	ours	Commitm 29.00	ent	WTE 0.00	
Working Hours	-	Working He	ours 0	Per California Contraction	ient	a final state	ĺ
Working Hours		Working He	ours C	29.00	ient	0.00	
Working Hours		Working He	ours 0	29.00 0.00	ient	0.00	



This will allow the permanent consultant to still be recorded in the post, but will also allow users to assign another consultant on a locum basis to the post (note: the combined post occupancy for a given post cannot exceed 1.0).

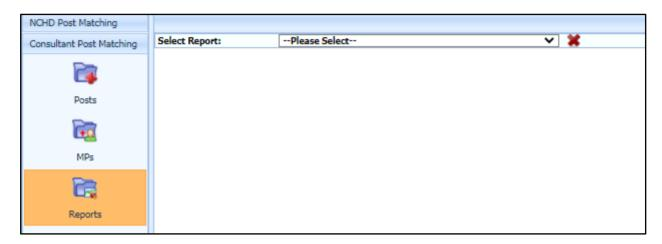
Vanage	Assignme	nts										2	
MP # ()	leave blan	k to sea	rch):		reate 🛛 🗱 Ci	ose						9	D.
Drag :	a column i	header h	ere to group	by that colu	non								
			Speciality	Name	MC #	Grade	Start Date	End Date	Status	Reg Stat	Employment S	Assiç	
Edit	Confirm	Delete				Consultant	22/08/2016		Confirmed	Active	Not Started	1.00	0
Edit	Confirm	Delete				Consultant	10/08/2016		Confirmed	Active	In Post	0.00	0



# Section 4 – Reports

## 4.1 Accessing Reports

The report section can be accessed by clicking on the report button on the left hand screen:



The relevant report can be selected from the drop down list:

#### Consultant Numbers by Medical Discipline Report

Provides the numbers of consultants employed in the various medical disciplines. It includes the number of posts, numbers of consultants, hours and WTE.

#### Consultant Employment Details Report

Provides details of the consultants employed and the breakdown of the working hours and WTE across the relevant sites.

#### Consultant Post and Occupancy Report

Provides details of all consultant posts and the consultants employed in them.

CHD Post Matching			
onsultant Post Matching Select Report:	Please Select	~	*
-	Please Select		
	Consultant Post and Occupancy Report		
<b>L</b> .	Consultant Employment Details Report		
Posts	Consultant Numbers by Medical Discipline Report		
PUSIS	ConsultantEstablishment		
-	ConsultantEmployment		
+0			

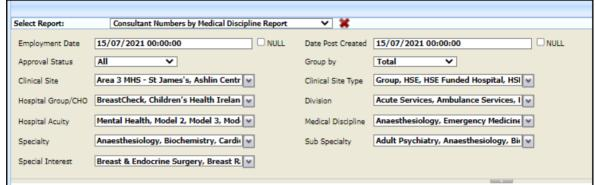


17

## 4.1 Consultant Numbers by Medical Discipline Report

This report displays a summary of the numbers of consultant posts and consultants employed by the organisation (includes both posts where the organisation is the principal employer or where the organisation is another clinical site).

Select the report from the drop down list and the following screen will appear:



The following report parameters can be set before the report is run:

- Employment Date This date allows the user to run a report that will show the consultants employed in posts on or before this date. It will default to today's date.
- Date post created This date allows the user to run a report that will show posts that were created on before the date selected here. It will default to today's date.
- Approval status contains the following three options All (meaning both approved and not approved posts) Approved Not approved
- Group By Field gives the following options:
  - $\circ~$  Total gives totals only  $\circ~$  Clinical Site gives separate rows for each clinical site, breaking down the figures for each clinical site
  - Hospital Group/CHO gives separate rows for each hospital group/CHO, breaking down the figures for each hospital group / CHO.
  - $\circ~$  Division gives separate rows for each division breaking down the figures for each division.
- Clinical Site Drop down menu allowing the user to select clinical sites the user has access to. Defaults to all sites user has access to.
- Hospital Group / CHO Drop down menu allowing the user to select Hospital Group / CHO which user has access to. Defaults to all Hospital Groups / CHOs the user has access to.
- Division Drop down menu allowing the user to select Divisions the user has access to. Defaults to all Divisions.
- Hospital Acuity Drop down menu allowing the user to select Hospital Acuity levels the user has access to. Defaults to all.
- Medical Discipline Drop down allowing user to select Medical Disciplines. Defaults to all medical disciplines.
- Specialty Drop down menu allowing the user to select Specialities. Defaults to all specialties.
- Sub-speciality Drop down menu allowing the user to select sub-specialities. Defaults to all sub-specialties.
- Special interest Drop down menu allowing the user to select special interests. Defaults to all



special interests.

• Once user has selected parameters click view report button.

The following screen will appear and the user can export this report to excel by clicking on the disc icon and clicking 'excel':

elect Report:	Consultant Numbers by Medical Discipline Report	✓ ¥	
Employment Date 15/	07/2021 00:00:00	Date Post Created	15/07/2021 00:00:00
Approval Status All	~	Group by	Total V
		Group by	
Clinical Site Are	a 3 MHS - St James's, Ashlin Centr 💌	Clinical Site Type	Group, HSE, HSE Funded Hospital, H
Hospital Group/CHO Brea	astCheck, Children's Health Irelan 🔽	Division	Acute Services, Ambulance Services,
Hospital Acuity Mer	ntal Health, Model 2, Model 3, Mod 🔽	Medical Discipline	Anaesthesiology, Emergency Medicin
Specialty Ana	esthesiology, Biochemistry, Cardi 🔽	Sub Specialty	Adult Psychiatry, Anaesthesiology, B
Special Interest Brea	ast & Endocrine Surgery, Breast Ri 🔽		
14 4 1 of 2 ?	Find Next	R. @	
Consultant Report parameters	Numbers by Medica	Disciplin	e Report
	Numbers by Medica	Disciplin	e Report
Report parameters Group by:	Total	Disciplin	e Report
Report parameters	-	Disciplin	e Report
Report parameters Group by:	Total	Disciplin	e Report
Report parameters Group by: Employment Date:	- Total 15/07/2021	Disciplin	e Report
Report parameters Group by: Employment Date: Approval Status:	- Total 15/07/2021 All	Disciplin	e Report
Report parameters Group by: Employment Date: Approval Status: Date Post Created:	Total 15/07/2021 All 15/07/2021	Disciplin	e Report
Report parameters Group by: Employment Date: Approval Status: Date Post Created: Clinical Site:	Total 15/07/2021 All 15/07/2021 All	Disciplin	e Report
Report parameters Group by: Employment Date: Approval Status: Date Post Created: Clinical Site: Clinical Site Type:	Total 15/07/2021 All 15/07/2021 All All	Disciplin	e Report
Report parameters Group by: Employment Date: Approval Status: Date Post Created: Clinical Site: Clinical Site Type: Hospital Group/CHO:	Total 15/07/2021 All 15/07/2021 All All All	Disciplin	e Report
Report parameters Group by: Employment Date: Approval Status: Date Post Created: Clinical Site: Clinical Site: Clinical Site Type: Hospital Group/CHO: Division:	Total 15/07/2021 All 15/07/2021 All All All All	Disciplin	e Report
Report parameters Group by: Employment Date: Approval Status: Date Post Created: Clinical Site: Clinical Site: Clinical Site Type: Hospital Group/CHO: Division: Hospital Acuity:	Total 15/07/2021 All 15/07/2021 All All All All All All All	Disciplin	e Report
Report parameters Group by: Employment Date: Approval Status: Date Post Created: Clinical Site: Clinical Site: Clinical Site Type: Hospital Group/CHO: Division: Hospital Acuity: Medical Discipline:	Total 15/07/2021 All 15/07/2021 All All All All All All All All All	Disciplin	e Report
Report parameters Group by: Employment Date: Approval Status: Date Post Created: Clinical Site: Clinical Site: Clinical Site Type: Hospital Group/CHO: Division: Hospital Acuity: Medical Discipline: Specialty:	Total 15/07/2021 All 15/07/2021 All All All All All All All All All Al	Disciplin	e Report

An option will be given to open, save or cancel the report:

	Phase find the report on the next page	
<	Do you went to open or user Consultant Numbers by Medical Discipline Report address 18.166.82.231	Open Save • Cancel
0	0 8 12	- • • • • • •

Depending on your browser it might look like:

(	Consultant Num_als	± Stow at doorstoods
	12	Di · · · · · · · · · · · · · · · · · · ·

When you open the report in excel the first sheet of the excel document will detail the report parameters selected by you and the second sheet will contain the details of the report.



Click 'Sheet 2' to display the report detail.

C h	Total
Group by: Employment Deter	15/07/2021
Employment Date:	
Approval Status:	All
Date Post Created:	15/07/2021
Clinical Site:	All
Clinical Site Type:	All
Hospital Group/CHO:	All
Division:	All
Hospital Acuity:	All
Medical Discipline:	All
Specialty:	All
Sub-Specialty	All
Special interest:	All
Report Run Date & Time:	15/07/2021 12:28

Sample report grouped by total:

Total	Medical Discipline	Specialty	Sub specialty	Special interest	No of Posts	No of consultants Employed	Total post Hours	Total Post WTE	Total Approved Working Hours	Total Assignment WTE
	Anaesthesiolog y	Anaesthesiolog y	Anaesthesiology	Intensive Care Medicine None Paediatric Anaesthesioloç y Pain Medicine Total						
			Paediatric Anaesthesiology Pain Medicine Total	None Total Pain Medicine Total						
		Total			40	- JU	1 1000	424.0	0 13430.	



The reports grouped by clinical site, hospital group and division follow the same format as the above.

The sorting within each report is by principal clinical site.

To filter or apply a sort to the report, the entire report must be selected first, otherwise the filter or sort will not work correctly. The report can be selected by clicking on the blue box at the top left of the report as shown below.

A La And A A A A A A A A A A A A A A A A A A		A real instant All			0	Band Free	6	-	I Local Prost	Tanat Working To	16. 144	М	T
A A CAR AND THE A COMPANY AND	Farte	Al .	• 7 U · · · · · · · · · · · · · · · · · ·	A Served Status All		New & Constant	tere a	Constituent - Torm Porositional - as Torm Theme	e Cen in a Signa -	Tale		nt is. Find is Res - Salart -	
	125	A 104	and the		-	man last in	-	100 00		0.000170	E interior ?	A T	

Column headers from the report are defined as follows:

- Approval Status: The first line will show the approval status of the posts selected All, Approved, Not Approved.
- The first column will depend on the group by option selected. Can be total, clinical site, hospital group / CHO or division.
- Medical Discipline The discipline of the post, e.g. Medicine, Surgery, Radiology, Anaesthesia etc.
- Specialty The specialty of the post, e.g. General Medicine, General Surgery, Neurosurgery etc.
- Sub Specialty The sub specialty of the post.
- Special Interest The special interest, where applicable for the post.
- No of posts Counts the number of posts in current group item as of the selected date for each medical discipline, specialty, sub-specialty and special interest.
- No of Consultants Employed Counts the number of consultants employed in current group as of selected date for each medical discipline, specialty, sub-specialty and special interest.
- Total Post Hours Sums the posts commitment in grouping for each medical discipline, specialty, sub-specialty and special interest.
- Total Post WTE Sums post WTEs in current group for each Medical Discipline, Specialty, Subspecialty and Special Interest as of selected date.
- Total Working Hours Sums working hours from assignments in current group item and selected employment dates for each medical discipline, specialty, sub-specialty and special interest.
- Total Assignment WTE Sums assignment WTE from assignments in current group item and selected employment dates for each medical discipline, specialty, sub-specialty and special interest.

\* Note that if a post is spilt across multiple sites it will show the totals relating to the site you have access to or have set in the parameters.



## 4.2 Consultant Employment Details Report

This report gives a list of all consultants who are assigned to a post and details of the post that they are assigned to. This includes all clinical sites linked to that post.

Posts that do not have a consultant matched to them will not appear on this report.

Select the report from the drop down list and the following screen will appear:

NCHD Post Matching						
Consultant Post Matching	Select Report:	Consultant Employment Details Report	~ ¥			
<b></b>		15/07/2021 00:00:00	Post Identifier			View Report
Posts	Clinical Site	Area 3 MHS - St James's, Ashlin Centr 🔽	Clinical Site Type	e Group, HSE, HSE Funded Hospital, HSI 👻		
L	Hospital Group/CHO	BreastCheck, Children's Health Irelan 🔽	Division	Acute Services, Ambulance Services, I		
<b>E</b>	Hospital Acuity	Mental Health, Model 2, Model 3, Mod				
MPs	· · ·					
	14 4 1 of 2	? 🕨 🔰 💠 🛛 Find   Next	🛃 • 🕲			
<b>U</b> 22	Conculto	nt Employment Details	Donert			
Reports	Consulta	nt Employment Details	кероп			
<b></b>	Report parameters	8				
System Config	Post Identifier:					
NER	Employment Date	15/07/2021				
-	Clinical Site:	All				
CAP	Clinical Site Type:					
OH Module	Hospital Group/C					
Training Supports	Division:	All				
CCERS	Hospital Acuity:	All				
Common	Report Run Date	& Time: 15/07/2021 12:37				

The following parameters can be set:

- Employment Date This date allows the user to run a report that will show the consultants employed in posts on or before this date. It will default to today's date.
- Post Identifier optional field, does not have to be completed. Can insert the post reference number if you wish to run a report on a particular post.
- Clinical Site Drop down menu allowing the user to select clinical sites which the user has access to. Defaults to all sites the user has access to.
- Clinical Site Type This change is to add additional field to Report search criteria for all Consultant Post Matching Module Reports in DIME. Field will have drop down list with seven options: Academic, Group, HSE, HSE Funded Hospital, HSE Hospital, HSE Hospital – Section 62, and Other. Additionally, Clinical Site Type will appear as a new column next to Principal Clinical Site, Other Clinical site 1 etc. in Consultant Employment Details Report and Consultant Post and Occupancy Report.
- Hospital Group / CHO Drop down menu allowing the user select Hospital Group / CHO which the user has access to. Defaults to all Hospital Groups / CHOs user has access to.
- Division Drop down menu allowing the user to select Divisions the user has access to. Defaults to all Divisions.
- Hospital Acuity Drop down menu allowing the user to select Hospital Acuity levels the user has access to. Defaults to all Hospital Acuity levels.

Once parameters are set click on view report and the following screen will appear. The user exports this report to excel by clicking on the disc icon and clicking 'excel'.



An option will be given to open, save or cancel the report:



Depending on the user's browser it might look like:

Consultant Numals		± Store al contribution *
00	12	04 · • • • • • • • • • • • • • • • • • •

When the user opens the report in excel the first sheet of the excel document will detail the report parameters selected by the user and the second sheet will contain the details of the report.

Click 'Sheet 2' to display the report detail.

A C	E
<b>Consultant Er</b>	nployment Details Rep
 •	
Report parameters	
Post Identifier:	
Employment Date	15/07/2021
Clinical Site:	All
Clinical Site Type:	All
Hospital Group/CHO:	All
Division:	All
Hospital Acuity:	All
Report Run Date & Time:	15/07/2021 12:37
Please find the report on the r	iext page
🔸 🕨 Sheet1 Sheet2 🦯 🖏	



The sorting within each report is by principal clinical site.

To filter or apply a sort to the report, the entire report must be selected first, otherwise the filter or sort will not work correctly. The report can be selected by clicking on the blue box at the top left of the report as shown below.

$\sim 1$	A	В	С	D	E	F	G	Н		J
	Medical	Registration	Registration	MP First name	MP Last name	Tenure	Gender	Date of Birth	Start Date	End Date
	Council	Туре	Status							
1	Number									

Column headers from the report are defined as follows:

- Medical Council Number MCN number of the post holder matched to the post.
- Registration Type Type of medical council registration held by post holder.
- Registration Status Status of registration with the medical council, i.e. active or inactive.
- MP First Name First name of medical practitioner matched to post.
- MP Last Name Surname of medical practitioner matched to post.
- Tenure Type of contract held by medical practitioner matched to post, e.g. Permanent, Specified Purpose etc.
- Gender Gender of medical practitioner matched to post.
- Date of Birth Date of birth of medical practitioner matched to post.
- Start date Date medical practitioner took up this post.
- End date Date medical practitioner ceased to be matched to this post, or will cease in the event of a temporary contract.
- Date of retirement Date of expected retirement of medical practitioner. Defaults to age 65 but can be changed on system as per section 4.2 of this guide.
- Reason for leaving When entering an end date of a medical practitioner in a post the user will be given an option for entering a reason for leaving.
- Matching status When matching a medical practitioner to a post their status will be pending until the confirm button is pressed as per section 4.2 of this guide.
- Assignment WTE The WTE of the medical practitioner matched to this post.
- Post ID Unique identifier assigned to each post by the database.
- Post reference number The reference number of the post as assigned by the Consultants Division, NDTP and in LOA.
- Date post created Date post came into existence, e.g. first approval date in the case of approved posts where an LOA has issued, or date post filled in the case of unapproved posts.
- Contract Hours Total hours as per the contract type.
- Post WTE Total whole time equivalent for the post across all sites.
- Speciality
- Sub Speciality
- Special Interest
- Principal Clinical Site This is the main site that the post is associated with. It is usually the paymaster of the post.
- Working Hours The working hours of the medical practitioner at the principal clinical site.
- Assignment WTE The WTE of the medical practitioner at the principal clinical site.
- Other Clinical Site 1/2/3 etc. The name of the other clinical site(s) where the post has hours.
- Working Hours The work hours of the medical practitioner at the other clinical site(s).
- Assignment WTE The WTE of the medical practitioner at the other clinical site(s).



## 4.3 Consultant Post and Occupancy Report

This report gives details of all consultant posts and where applicable details of the consultant occupant(s) of the post if they have been matched on the system.

¥ 🗶 Select Report: Consultant Post and Occupancy Report 15/07/2021 00:00:00 Date Post Created 15/07/2021 00:00:00 NULL Employment Date All V Approval Status Post Identifier Clinical Site Area 3 MHS - St James's, Ashlin Centr 🔽 Clinical Site Type Group, HSE, HSE Funded Hospital, HSI Hospital Group/CHO BreastCheck, Children's Health Irelan Acute Services, Ambulance Services, I 👽 Division Mental Health, Model 2, Model 3, Mod 🔽 Medical Discipline Anaesthesiology, Emergency Medicine Hospital Acuity Anaesthesiology, Biochemistry, Cardie Adult Psychiatry, Anaesthesiology, Bi Sub Specialty Specialty Breast & Endocrine Surgery, Breast Riv Dublin & Mid Leinster, Dublin North E Region Special Interest

Select the report from the drop down list and the following screen will appear:

The following parameters can be set:

- Employment Date This date allows the user to run a report that will show the consultants employed in posts on or before this date. It will default to today's date.
- Date post created This date allows the user to run a report that will show posts that were created on before the date selected here. It will default to today's date.
- Approval status contains the following three options 

   All (meaning both approved and not approved posts)
   Approved 
   Not approved
- Post Identifier Optional field, does not have to be completed. Can insert the post reference number if the user wishes to run a report on a particular post.
- Clinical Site Drop down menu allowing the user to select clinical sites which the user has access to. Will only display sites user has access to. Defaults to all.
- Hospital Group / CHO Drop down menu allowing the user to select Hospital Group / CHO which the user has access to. Will only display Hospital Groups / CHOs the user access to. Defaults to all.
- Division Drop down allowing the user to select Divisions the user has access to. Defaults to all Divisions.
- Hospital Acuity Drop down allowing the user to select Hospital Acuity levels the user has access to. Defaults to all.
- Medical Discipline Drop down allowing the user to select Medical Disciplines. Defaults to all medical disciplines.
- Specialty Drop down allowing the user to select Specialities. Defaults to all specialities.
- Sub-speciality Drop down allowing the user to select sub-specialities. Defaults to all subspecialities.
- Special interest Drop down allowing the user to select special interests. Defaults to all special interests.
- Region Drop down allowing the HSE region to be selected. Defaults to all regions.

Once parameters are set click on view report and the following screen will appear, the user can export this report to excel by clicking on the disc icon and clicking 'excel'.



elect Report:	Consultant Post and	Occupancy Report		✓ ¥	
Employment Date 1	5/07/2021 00:00:00		NULL Da	te Post Created	15/07/2021 00:00:00
Approval Status	II 🗸		Po	st Identifier	
Clinical Site	rea 3 MHS - St James's	s, Ashlin Centr 💌	Cli	nical Site Type	Group, HSE, HSE Funded Hospital, HSI
Hospital Group/CHO	reastCheck, Children's	Health Irelan 👻	Div	vision	Acute Services, Ambulance Services, I
Hospital Acuity	ental Health, Model 2,	Model 3, Mod 🖌	Me	dical Discipline	Anaesthesiology, Emergency Medicine
Specialty A	naesthesiology, Bioche	emistry, Cardi 🔽	Su	b Specialty	Adult Psychiatry, Anaesthesiology, Bi
Special Interest B	reast & Endocrine Surg	gery, Breast R 🔽	Re	aion	Dublin & Mid Leinster, Dublin North Ei
· · ·					
14 4 1 of 2?	<b>D D I</b> (a)	Find N	lext 🛃 -	3	
Report parameters	t Post & O	ccupancy	Repo	rt	
Report parameters     Post Identifier:     Employment Date:	1	5/07/2021	Repo	rt	
Report parameters     Post Identifier:     Employment Date:     Approval status:	1	5/07/2021 \I	Repo	rt	
Report parameters     Post Identifier:     Employment Date:     Approval status:     Date Post Created:	1 2 1	5/07/2021 NI 5/07/2021	Repo	rt	
Report parameters     Post Identifier:     Employment Date:     Approval status:     Date Post Created:     Clinical Site:	1 2 1 2	5/07/2021 JI 5/07/2021 JI JI	Repo	rt	
Report parameters     Post Identifier:     Employment Date:     Approval status:     Date Post Created:     Clinical Site:     Clinical Site Type:	1 4 1 4	5/07/2021 JI 5/07/2021 JI JI	Repo	rt	
Report parameters     Post Identifier:     Employment Date:     Approval status:     Date Post Created:     Clinical Site Type:     Hospital Group/CHO	1 4 1 4 2 2: A	5/07/2021 JI 5/07/2021 JI JI	Repo	rt	
Report parameters     Post Identifier:     Employment Date:     Approval status:     Date Post Created:     Clinical Site:     Clinical Site Type:     Hospital Group/CHC     Division:	1 4 7 8 9 0: A 8	5/07/2021 VII 5/07/2021 VII VII VII VII VII VII VII	Repo	rt	
Report parameters     Post Identifier:     Employment Date:     Approval status:     Date Post Created:     Clinical Site:     Clinical Site Type:     Hospital Group/CHC     Division:     Region:	1 4 4 0: 4 4 4 4 4	5/07/2021 41 5/07/2021 41 41 41 41 41 41 41	Repo	rt	
Report parameters     Post Identifier:     Employment Date:     Approval status:     Date Post Created:     Clinical Site:     Clinical Site Type:     Hospital Group/CHD     Division:     Region:     Hospital Acuity:	1 4 4 2 2: A 4 4 4 4 4 4 4 4 4 4 4 4 4 4 4 4 4 4 4	5/07/2021 41 5/07/2021 41 41 41 41 41 41 41 41 41 41 41 41	Repo	rt	
Report parameters     Post Identifier:     Employment Date:     Approval status:     Date Post Created:     Clinical Site Type:     Hospital Group/CHO     Division:     Region:     Hospital Acuity:     Medical Discipline:	1 4 4 5: A A A A A A A	5/07/2021 VI 5/07/2021 VI VI VI VI VI VI VI VI VI VI VI VI VI	Repo	rt	
Report parameters     Post Identifier:     Employment Date:     Approval status:     Date Post Created:     Clinical Site     Vospital Group/CHO     Division:     Region:     Hospital Acuity:     Medical Discipline:     Specialty:	1 4 4 0: A A A A A A A A A A	5/07/2021 NI 5/07/2021 NI NI NI NI NI NI NI NI NI NI NI NI NI	Repo	rt	
Report parameters     Post Identifier:     Employment Date:     Approval status:     Date Post Created:     Clinical Site Type:     Hospital Group/CHO     Division:     Region:     Hospital Acuity:     Medical Discipline:	1 4 4 4 4 5 4 4 4 4 4 4 4 4 4 4 4 4 4 4	5/07/2021 VI 5/07/2021 VI VI VI VI VI VI VI VI VI VI VI VI VI	Repo	rt	

An option will be given to open, save or cancel the report:

			Please for	d the repo	et on the mea	t page			_			
		4	Doyauwe	nt to open (in	iave Consultant	Numbers by Medical Discipline Reports	ds from 18.166.82.231	Opes	Save	• Circe		2.04
0	1	19	0	18	12						- 6	

Depending on the user's browser it might look like:

(	Consultant Num-als	± Show at doornisads
		EN - 42.46 (133)

The first sheet of the excel document will detail the parameters and the second sheet will contain the details of the report. Click 'Sheet 2' to display the report detail.

Report parameters		
Post Identifier: Employment Date:	15/07/2021	
Approval status: Date Post Created: Clinical Site:	All 15/07/2021 All	
Clinical Site Type: Hospital Group/CHO:	All	
Division: Region:	All All	
Hospital Acuity: Medical Discipline:	All All	
Specialty: Sub-Specialty	All	
Special interest: Report Run Date & Time	All 15/07/2021 12:42	




The report is a lengthy report but the screen shot below gives a sense of the information that appears within it:



The sorting within each report is by principal clinical site.

To filter or apply a sort to the report, the entire report must be selected first, otherwise the filter or sort will not work correctly. The report can be selected by clicking on the blue box at the top left of the report as shown below.



Column headers from the report are defined as follows:

- Principal clinical site This is the main site that the post is associated with. It is usually the paymaster of the post.
- Principal clinical site commitment The hours assigned to the principal clinical site.
- Post WTE Total whole time equivalent for the post across all sites.
- Principal clinical site WTE The whole time equivalent at the principal clinical site.
- Other Clinical Site 1/2/3 etc– The name of the other clinical site(s) where the post has hours.
- Other Clinical Site Commitment 1/2/3 etc The number of hours at other clinical site(s).
- Other Clinical Site WTE 1/2/3 etc Whole time equivalent at other clinical site(s).
- Post ID Unique identifier assigned to each post by the database.
- Post Reference Number The reference number of the post as assigned by the Consultants Division, NDTP and in LOA.
- Date post created Date post came into existence, e.g. first approval date in the case of approved posts where an LOA has issued, or date post filled in the case of unapproved posts.
- Hospital Group / CHO The name of the Hospital Group or CHO which this post is associated with. In some cases, historically posts can work across sites with different Hospital Groups, however in these cases the Hospital Group will be that of the principal clinical site.
- HSE Division The HSE Division that the principal clinical site is part of e.g. Acute Services, Mental Health etc.
- HSE Region The HSE region that the principal clinical site is part of e.g. Dublin & Mid Leinster.
- Hospital Acuity The acuity level of the principal clinical site (e.g. Level 1 / 2 / 3 hospitals)
- Medical Discipline The discipline of the post, e.g. Medicine, Surgery, Radiology, Anaesthesia etc.
- Medical Specialty The specialty of the post, e.g. General Medicine, General Surgery, Neurosurgery etc.
- Sub Specialty The sub specialty of the post.
- Special Interest The special interest, where applicable of the post.
- Title of post The title of the post.
- National Grade Code HSE defined grade code linked to the grade/title/contract type of the post.
- Post type Outlines if the post is permanent or non-permanent etc.





- Approval Status Indicates if the post is approved or not approved.
- Post Status If active the post is live on the database. If inactive this is a suppressed post.
- Post Sub Status Defines if the role is Filled, Vacant or Unmatched and will assist DIME Users identifying any Unmatched posts within an area.
- Contract Hours Total hours as per the contract type.
- Post Capacity Total hours for the post.
- Contract Class Outlines if the post has been approved under the 1991, 1997 or 2008 Consultant's Contract.
- Contract Type Linked to contract class. The type of contract e.g. Type A, B, B\*, C, Cat 1, Cat 2, Academic etc.
- Academic Grade If the post is an academic post this will identify if it is a Professor, Associate Professor or Senior Lecturer.
- Date of Last Approval Date post was last approved as per most recent Letter of Approval.
- Previous Approval Date Date post was last approved prior to the date of last approval.
- Date of First Approval Date post was originally as per first Letter of Approval.
- Comments General information relating to a post.
- CAP ID Unique identifier assigned to each CAP Application by the database.
- CAP Post Type Outlines the CAP type, New, Replacement, Restructure/Change of Contract
- Medical Council Number MCN number of the post holder matched to the post.
- Registration Type Type of medical council registration held by post holder.
- Registration Status Status of registration with the medical council, i.e. active or inactive.
- MP First Name First name of medical practitioner matched to post.
- MP Last Name Surname of medical practitioner matched to post.
- Tenure Type of contract held by medical practitioner matched to post, e.g. Permanent, Specified Purpose etc.
- Gender Gender of medical practitioner matched to post.
- Date of Birth Date of birth of medical practitioner matched to post.
- Start date Date medical practitioner took up this post.
- End date Date medical practitioner ceased to be matched to this post, or will cease in the event of a temporary contract.
- Date of retirement Date of expected retirement of medical practitioner. Defaults to age 65 but can be changed on system as per section 4.2 of this guide.
- Reason for leaving When entering an end date of a medical practitioner in a post you will be given an option for entering a reason for leaving.
- Matching status When matching a medical practitioner to a post their status will be pending until the confirm button is pressed as per section 4.2 of this guide.
- Assignment WTE The WTE of the medical practitioner matched to this post.
- Employment Status The employment status of the medical practitioner, whether they are in post or not.



# Section 5 – Traffic Light System

DIME runs an automatic check on the registration status of all medical practitioners (MPs), thereby enabling users to determine whether specific consultants hold the appropriate registration for employment purposes. This information is provided to the user by means of a traffic light system – whereby MPs are graded red, yellow or green based on rules pre-defined and built into the system.

The meaning and implications of the different traffic light colours are summarised below:

Traffic Light Colour	Cohort of MPs applied to	Implication
RED	* All Medical Practitioners with registration status set to <b>Inactive</b>	There is an issue with the registration status of the MP and Employers / Users must investigate same prior to the MP commencing employment in the consultant post.
	(i.e. MPs who are not actively registered with the Medical Council)	
AMBER	* All Medical Practitioners with registration type other than <b>Specialist</b> , and registration status <b>Active</b>	There is an issue with the registration status of the MP and Employers / Users must investigate same prior to the MP commencing employment in the consultant post.
	(i.e. MPs who are registered with the Medical Council but do not have specialist registration)	
GREEN	* All Medical Practitioners with registration type <b>Specialist</b> and Registration Status <b>Active</b> .	There is no issue with the registration status of the MP. Employers / Users should ensure that the MP is registered on the appropriate specialist division.
	(i.e. MPs who are registered with the Medical Council and have specialist registration)	

