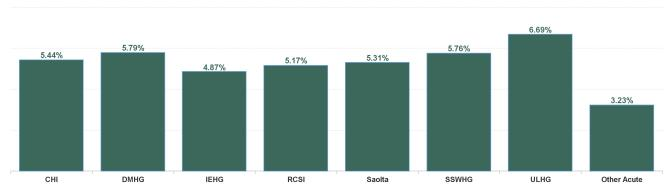
Health Service Absence Rate - by Staff Category: Feb 2024	Certified absence	Self- certified absence	Non Covid-19 absence	Covid-19 Absence	Total absence rate
Acute	4.43%	0.72%	5.14%	0.32%	5.46%
Medical & Dental	1.05%	0.28%	1.33%	0.07%	1.40%
Nursing & Midwifery	4.84%	0.98%	5.82%	0.35%	6.17%
Health & Social Care Professionals	3.62%	0.53%	4.15%	0.25%	4.40%
Management & Administrative	4.64%	0.50%	5.14%	0.30%	5.44%
General Support	6.45%	0.66%	7.11%	0.43%	7.54%
Patient & Client Care	6.63%	0.96%	7.59%	0.56%	8.14%

% Non Covid-19 absence	% Covid-19 absence
94.21%	5.79%
95.18%	4.82%
94.31%	5.69%
94.40%	5.60%
94.44%	5.56%
94.29%	5.71%
93.17%	6.83%

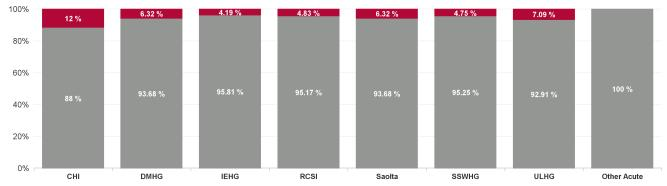
Health Service Absence Rate - by Hospital Group: Feb 2024	Certified absence	Self- certified absence	Non Covid-19 absence	Covid-19 Absence	Total absence rate
Acute	4.43%	0.72%	5.14%	0.32%	5.46%
Children's Health Ireland	4.20%	0.59%	4.78%	0.65%	5.44%
Dublin Midlands Hospital Group	4.57%	0.86%	5.43%	0.37%	5.79%
Ireland East Hospital Group	4.08%	0.58%	4.66%	0.20%	4.87%
RCSI Hospitals Group	4.26%	0.66%	4.92%	0.25%	5.17%
Saolta University Hospital Care Group	4.12%	0.86%	4.98%	0.34%	5.31%
South/South West Hospital Group	4.80%	0.69%	5.49%	0.27%	5.76%
University of Limerick Hospital Group	5.46%	0.76%	6.22%	0.47%	6.69%
Other Acute Services	2.93%	0.30%	3.23%	0.00%	3.23%

% Non Covid-19 absence	% Covid-19 absence
94.21%	5.79%
88.00%	12.00%
93.68%	6.32%
95.81%	4.19%
95.17%	4.83%
93.68%	6.32%
95.25%	4.75%
92.91%	7.09%
100.00%	0.00%

Total Absence Rate

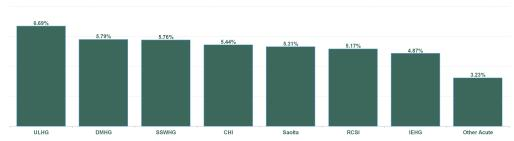




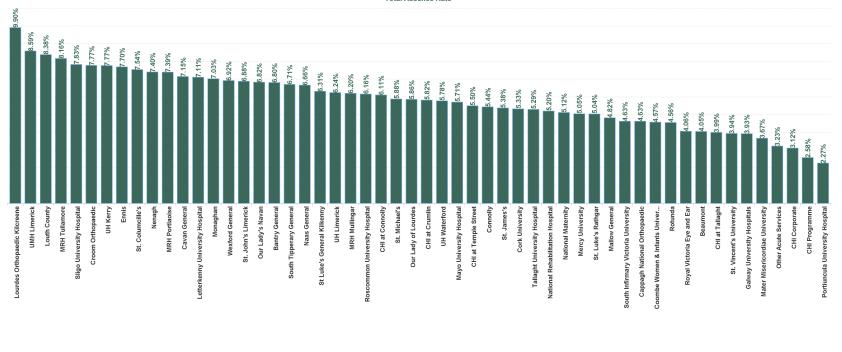


Health Service Absence Rate - by HG, CHO/Care Group & Staff Category : Feb 2024	Certified absence	Self- certified absence	Non Covid-19 absence	Covid-19 Absensce	Total absence rate	Medical & Dental	Nursing & Midwifery	Health & Social Care Professionals	Management & Administrative	General Support	
Acute	4.43%	0.72%	5.14%	0.32%	5.46%	1.40%	6.17%	4.40%	5.44%	7.54%	
Children's Health Ireland	4.20%	0.59%	4.78%	0.65%	5.44%	1.47%	5.95%	4.34%	7.13%	8.16%	
Dublin Midlands Hospital Group	4.57%	0.86%	5.43%	0.37%	5.79%	1.80%	6.50%	4.96%	6.23%	7.33%	
Ireland East Hospital Group	4.08%	0.58%	4.66%	0.20%	4.87%	1.57%	5.11%	3.89%	5.07%	7.18%	
RCSI Hospitals Group	4.26%	0.66%	4.92%	0.25%	5.17%	1.12%	6.35%	3.57%	4.97%	6.47%	
Saolta University Hospital Care Group	4.12%	0.86%	4.98%	0.34%	5.31%	1.16%	6.20%	3.91%	4.37%	7.72%	
South/South West Hospital Group	4.80%	0.69%	5.49%	0.27%	5.76%	1.27%	6.56%	5.66%	5.68%	7.14%	
University of Limerick Hospital Group	5.46%	0.76%	6.22%	0.47%	6.69%	1.49%	7.33%	4.06%	5.76%	10.53%	
Other Acute Services	2.93%	0.30%	3.23%	0.00%	3.23%	0.00%	1.82%	1.85%	3.96%		

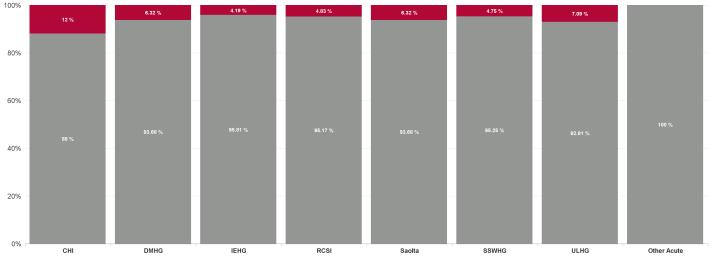




Health Service Absence Rate - by HG, CHO/Care Group & Staff Category: Feb 2024	Certified absence	Self- certified absence	Non Covid-19 absence	Covid-19 Absence	Total absence rate	Medical & Dental	Nursing & Midwifery	Health & Social Care Professionals	Management & Administrative	General Support	Patient & Client Care
Total	4.43%	0.72%	5.14%	0.32%	5.46%	1.40%	6.17%	4.40%	5.44%	7.54%	8.14
CHI at Connolly	5.30%	0.62%	5.92%	0.18%	6.11%	0.59%	9.24%	5.19%	3.22%	1.78%	16.69
CHI at Crumlin	4.44%	0.65%	5.09%	0.73%	5.82%	1.97%	6.23%	4.21%	8.50%	8.04%	7.18
CHI at Tallaght	3.21%	0.66%	3.87%	0.13%	3.99%	1.56%	2.59%	3.78%	9.37%	0.00%	13.64
CHI at Temple Street	4.15%	0.56%	4.71%	0.79%	5.50%	0.88%	6.22%	4.92%	8.34%	9.10%	5.36
CHI Corporate	3.12%	0.00%	3.12%	0.00%	3.12%	0.00%	0.00%	0.00%	3.78%		
CHI Programme	2.49%	0.09%	2.58%	0.00%	2.58%	0.00%	2.76%	0.00%	2.84%	0.00%	
Children's Health Ireland	4.20%	0.59%	4.78%	0.65%	5.44%	1.47%	5.95%	4.34%	7.13%	8.16%	7.43
Coombe Women & Infants University Hospital	2.87%	1.37%	4.24%	0.33%	4.57%	1.09%	5.54%	2.49%	3.38%	7.83%	3.70
MRH Portlaoise	6.01%	1.07%	7.07%	0.32%	7.39%	3.35%	8.86%	6.18%	9.58%	12.16%	5.74
MRH Tullamore	6.63%	0.87%	7.50%	0.66%	8.16%	2.90%	8.90%	8.31%	6.08%	10.60%	10.84
Naas General	5.66%	0.93%	6.59%	0.07%	6.66%	4.84%	6.74%	5.23%	6.64%	5.40%	8.64
St. James's	4.29%	0.88%	5.17%	0.21%	5.38%	0.97%	6.57%	4.50%	5.60%	7.58%	6.58
St. Luke's Rathgar	4.09%	0.40%	4.49%	0.55%	5.04%	0.00%	5.45%	3.21%	5.75%	6.05%	19.23
Tallaght University Hospital	4.07%	0.66%	4.73%	0.56%	5.29%	1.79%	5.28%	5.62%	7.38%	5.79%	6.09
Dublin Midlands Hospital Group	4.57%	0.86%	5.43%	0.37%	5.79%	1.80%	6.50%	4.96%	6.23%	7.33%	7.42
	3.70%	0.41%	4.11%	0.52%	4.63%	0.98%	6.89%	2.69%	4.81%	3.32%	4.19
Cappagh National Orthopaedic											
Mater Misericordiae University	3.04%	0.50%	3.54%	0.13%	3.67%	0.96%	3.74%	3.63%	3.97%	6.09%	6.85
MRH Mullingar	5.41%	0.62%	6.03%	0.17%	6.20%	1.12%	6.90%	3.45%	5.27%	10.80%	10.69
National Maternity	4.50%	0.41%	4.90%	0.22%	5.12%	3.18%	4.58%	0.50%	5.53%	9.13%	8.36
National Rehabilitation Hospital	4.31%	0.77%	5.07%	0.13%	5.20%	2.85%	5.59%	4.47%	5.25%	5.90%	5.71
Our Lady's Navan	6.05%	0.67%	6.71%	0.11%	6.82%	3.27%	8.40%	5.62%	3.73%	4.39%	10.67
Royal Victoria Eye and Ear	3.33%	0.68%	4.01%	0.05%	4.06%	1.43%	4.63%	0.78%	5.17%	7.91%	0.90
St. Columcille's	6.11%	1.01%	7.12%	0.41%	7.54%	2.87%	7.27%	4.55%	11.64%	7.45%	8.91
St Luke's General Kilkenny	5.44%	0.46%	5.89%	0.42%	6.31%	1.70%	5.84%	7.82%	7.44%	10.68%	6.58
St. Michael's	5.11%	0.47%	5.59%	0.29%	5.88%	2.90%	10.10%	3.04%	3.49%	2.99%	0.50
St. Vincent's University	3.19%	0.62%	3.81%	0.13%	3.94%	1.18%	4.05%	3.49%	5.10%	4.57%	7.49
Wexford General	5.78%	0.77%	6.55%	0.38%	6.92%	3.39%	6.79%	5.03%	5.64%	10.95%	7.87
reland East Hospital Group	4.08%	0.58%	4.66%	0.20%	4.87%	1.57%	5.11%	3.89%	5.07%	7.18%	7.50
Beaumont	3.26%	0.60%	3.86%	0.19%	4.05%	1.66%	4.12%	3.00%	4.14%	6.51%	6.02
Cavan General	5.96%	0.71%	6.67%	0.48%	7.15%	2.18%	9.96%	3.38%	5.72%	4.81%	9.36
Connolly	4.74%	0.54%	5.28%	0.16%	5.44%	0.60%	7.64%	3.40%	5.88%	6.47%	6.39
Louth County	6.60%	0.88%	7.48%	0.90%	8.38%	0.00%	10.24%	6.31%	7.84%	3.77%	12.20
Monaghan	6.11%	0.74%	6.84%	0.19%	7.03%	0.00%	8.51%	1.90%	6.65%	2.90%	8.45
Our Lady of Lourdes	4.80%	0.73%	5.53%	0.32%	5.86%	0.32%	7.60%	5.61%	5.87%	6.97%	9.47
Rotunda	3.72%	0.81%	4.53%	0.03%	4.56%	0.60%	5.32%	2.33%	3.65%	7.89%	6.46
RCSI Hospitals Group	4.26%	0.66%	4.92%	0.25%	5.17%	1.12%	6.35%	3.57%	4.97%	6.47%	7.60
Galway University Hospitals	2.89%	0.78%	3.67%	0.26%	3.93%	0.26%	5.07%	3.00%	3.90%	3.98%	8.38
Letterkenny University Hospital	6.01%	0.65%	6.66%	0.44%	7.11%	3.36%	7.81%	5.08%	5.74%	7.28%	11.09
Mayo University Hospital	4.08%	1.32%	5.40%	0.31%	5.71%	0.92%	7.13%	5.83%	4.84%	5.98%	7.37
Portiuncula University Hospital	0.80%	1.20%	2.01%	0.26%	2.27%	0.20%	3.48%	0.45%	0.83%	2.77%	4.05
Roscommon University Hospital	4.65%	1.13%	5.78%	0.38%	6.16%	6.05%	6.05%	6.84%	4.17%	10.58%	1.83
Sligo University Hospital	6.75%	0.64%	7.39%	0.44%	7.83%	2.07%	8.16%	5.38%	5.77%	14.05%	12.19
Saolta University Hospital Care Group	4.12%	0.86%	4.98%	0.34%	5.31%	1.16%	6.20%	3.91%	4.37%	7.72%	8.93
Bantry General	6.36%	0.34%	6.70%	0.10%	6.80%	0.00%	7.92%	2.86%	4.20%	6.08%	10.33
Cork University	4.40%	0.63%	5.03%	0.30%	5.33%	0.90%	5.96%	5.95%	6.72%	6.21%	9.32
Lourdes Orthopaedic Kilcreene	9.54%	0.28%	9.82%	0.09%	9.90%	0.00%	9.29%		16.64%	13.63%	
Mallow General	3.20%	0.51%	3.70%	1.12%	4.82%	1.60%	4.44%	2.34%	3.57%	1.19%	12.45
Mercy University	3.98%	1.00%	4.98%	0.07%	5.05%	0.92%	5.08%	5.99%	3.23%	8.19%	10.02
South Infirmary Victoria University	3.96%	0.54%	4.50%	0.13%	4.63%	0.21%	6.33%	2.50%	3.84%	7.58%	0.4
South Tipperary General	5.57%	0.63%	6.20%	0.51%	6.71%	2.32%	7.26%	7.93%	6.78%	6.11%	10.4
JH Kerry	6.80%	0.79%	7.58%	0.18%	7.77%	3.73%	9.72%	5.92%	6.70%	8.66%	7.4
JH Waterford	4.82%	0.70%	5.52%	0.26%	5.78%	0.94%	6.42%	5.59%	6.38%	9.11%	9.6
South/South West Hospital Group	4.80%	0.69%	5.49%	0.27%	5.76%	1.27%	6.56%	5.66%	5.68%	7.14%	9.3
Croom Orthopaedic	6.93%	0.53%	7.47%	0.30%	7.77%	1.30%	8.16%	0.59%	7.07%	8.28%	10.69
Ennis	6.45%	0.57%	7.02%	0.67%	7.70%	2.23%	8.06%	1.09%	8.35%	13.53%	3.3
Nenagh	5.78%	0.88%	6.67%	0.74%	7.40%	2.49%	9.32%	5.86%	4.51%	3.37%	9.9
St. John's Limerick	4.90%	0.23%	5.13%	1.75%	6.88%	0.72%	5.11%	4.48%	4.40%	15.30%	13.5
UH Limerick	5.11%	0.80%	5.92%	0.32%	6.24%	1.36%	6.98%	4.21%	5.93%	10.24%	7.92
UMH Limerick	7.19%	1.05%	8.23%	0.35%	8.59%	2.87%	9.06%	0.00%	3.83%	12.63%	13.4
University of Limerick Hospital Group	5.46%	0.76%	6.22%	0.47%	6.69%	1.49%	7.33%	4.06%	5.76%	10.53%	9.34
Other Acute Services	2.93%	0.30%	3.23%	0.00%	3.23%	0.00%	1.82%	1.85%	3.96%		
Acute Services	4.43%	0.72%	5.14%	0.32%	5.46%	1.40%	6.17%	4.40%	5.44%	7.54%	8.1







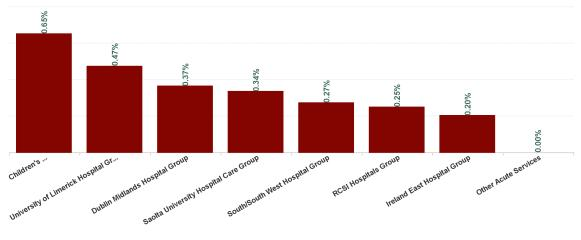
Health Service Covid 19 Absence Rate - by Hospital & Staff Category: Feb 2024	Non Covid-19 absence	Covid-19 absence	Total absence rate	Medical & Dental	Nursing & Midwifery	Health & Social Care Professionals	Management & Administrative	General Support	Patient & Client Care
Acute	5.14%	0.32%	5.46%	0.07%	0.35%	0.25%	0.30%	0.43%	0.56%
CHI at Connolly	5.92%	0.18%	6.11%	0.00%	0.00%	0.46%	0.35%	0.00%	0.00%
CHI at Crumlin	5.09%	0.73%	5.82%	0.71%	0.31%	1.14%	1.09%	1.44%	0.45%
CHI at Tallaght	3.87%	0.13%	3.99%	0.00%	0.18%	0.46%	0.00%	0.00%	0.00%
CHI at Temple Street	4.71%	0.79%	5.50%	0.07%	0.86%	1.15%	0.99%	0.24%	1.82%
CHI Corporate	3.12%	0.00%	3.12%	0.00%	0.00%	0.00%	0.00%		
CHI Programme	2.58%	0.00%	2.58%	0.00%	0.00%	0.00%	0.00%	0.00%	
Children's Health Ireland	4.78%	0.65%	5.44%	0.38%	0.46%	1.05%	0.75%	1.08%	0.80%
Coombe Women & Infants University Hospital	4.24%	0.33%	4.57%	0.00%	0.32%	0.16%	0.20%	1.04%	0.00%
MRH Portlaoise	7.07%	0.32%	7.39%	0.31%	0.35%	0.00%	0.24%	0.70%	0.37%
MRH Tullamore	7.50%	0.66%	8.16%	0.05%	0.80%	0.12%	0.16%	1.76%	1.12%
Naas General	6.59%	0.07%	6.66%	0.00%	0.11%	0.00%	0.22%	0.00%	0.00%
St. James's	5.17%	0.21%	5.38%	0.02%	0.28%	0.16%	0.20%	0.16%	0.31%
St. Luke's Rathgar	4.49%	0.55%	5.04%	0.00%	2.33%	0.05%	0.05%	0.08%	1.22%
Tallaght University Hospital	4.73%	0.56%	5.29%	0.05%	0.68%	0.48%	0.87%	0.58%	0.26%
Dublin Midlands Hospital Group	5.43%	0.37%	5.79%	0.05%	0.49%	0.20%	0.38%	0.52%	0.40%
Cappagh National Orthopaedic	4.11%	0.52%	4.63%	0.00%	0.83%	0.00%	1.14%	0.00%	0.07%
Mater Misericordiae University	3.54%	0.13%	3.67%	0.00%	0.09%	0.05%	0.16%	0.20%	0.79%
MRH Mullingar	6.03%	0.17%	6.20%	0.00%	0.21%	0.00%	0.17%	0.43%	0.28%
National Maternity	4.90%	0.22%	5.12%	0.00%	0.36%	0.00%	0.00%	0.33%	0.23%
National Rehabilitation Hospital	5.07%	0.13%	5.20%	0.00%	0.12%	0.05%	0.30%	0.00%	0.21%
Our Lady's Navan	6.71%	0.11%	6.82%	0.00%	0.27%	0.16%	0.00%	0.00%	0.00%
Royal Victoria Eye and Ear	4.01%	0.05%	4.06%	0.23%	0.00%	0.00%	0.00%	0.00%	0.00%
St. Columcille's	7.12%	0.41%	7.54%	0.00%	1.00%	0.00%	0.41%	0.00%	0.00%
St Luke's General Kilkenny	5.89%	0.42%	6.31%	0.05%	0.39%	0.51%	0.09%	0.93%	0.64%
St. Michael's	5.59%	0.29%	5.88%	0.00%	0.58%	0.20%	0.00%	0.22%	0.00%
St. Vincent's University	3.81%	0.13%	3.94%	0.03%	0.14%	0.11%	0.26%	0.10%	0.16%
Wexford General	6.55%	0.38%	6.92%	0.00%	0.31%	0.14%	0.86%	0.65%	0.28%
Ireland East Hospital Group	4.66%	0.20%	4.87%	0.02%	0.24%	0.09%	0.25%	0.31%	0.32%
Beaumont	3.86%	0.19%	4.05%	0.00%	0.16%	0.23%	0.30%	0.34%	0.23%
Cavan General	6.67%	0.48%	7.15%	0.00%	0.48%	0.00%	0.26%	0.89%	1.38%
Connolly	5.28%	0.16%	5.44%	0.00%	0.13%	0.05%	0.53%	0.10%	0.27%
Louth County	7.48%	0.90%	8.38%	0.00%	1.48%	0.00%	0.00%	0.00%	2.36%
Monaghan	6.84%	0.19%	7.03%	0.00%	0.24%	0.00%	0.71%	0.00%	0.00%
Our Lady of Lourdes	5.53%	0.32%	5.86%	0.00%	0.47%	0.23%	0.23%	0.21%	0.78%
Rotunda	4.53%	0.03%	4.56%	0.00%	0.00%	0.30%	0.06%	0.00%	0.00%
RCSI Hospitals Group	4.92%	0.25%	5.17%	0.00%	0.27%	0.18%	0.28%	0.28%	0.59%
Galway University Hospitals	3.67%	0.26%	3.93%	0.00%	0.30%	0.27%	0.33%	0.16%	0.64%
Letterkenny University Hospital	6.66%	0.44%	7.11%	0.42%	0.46%	0.58%	0.09%	0.21%	0.91%
Mayo University Hospital	5.40%	0.31%	5.71%	0.07%	0.41%	0.17%	0.12%	0.00%	0.72%
Portiuncula University Hospital	2.01%	0.26%	2.27%	0.09%	0.20%	0.36%	0.00%	0.27%	1.07%

Roscommon University Hospital	5.78%	0.38%	6.16%
Sligo University Hospital	7.39%	0.44%	7.83%
Saolta University Hospital Care Group	4.98%	0.34%	5.31%
Bantry General	6.70%	0.10%	6.80%
Cork University	5.03%	0.30%	5.33%
Lourdes Orthopaedic Kilcreene	9.82%	0.09%	9.90%
Mallow General	3.70%	1.12%	4.82%
Mercy University	4.98%	0.07%	5.05%
South Infirmary Victoria University	4.50%	0.13%	4.63%
South Tipperary General	6.20%	0.51%	6.71%
UH Kerry	7.58%	0.18%	7.77%
UH Waterford	5.52%	0.26%	5.78%
South/South West Hospital Group	5.49%	0.27%	5.76%
Croom Orthopaedic	7.47%	0.30%	7.77%
Ennis	7.02%	0.67%	7.70%
Nenagh	6.67%	0.74%	7.40%
St. John's Limerick	5.13%	1.75%	6.88%
UH Limerick	5.92%	0.32%	6.24%
UMH Limerick	8.23%	0.35%	8.59%
University of Limerick Hospital Group	6.22%	0.47%	6.69%
Other Acute Services	3.23%	0.00%	3.23%
Other Acute Services	3.23%	0.00%	3.23%
Acute Services	5.14%	0.32%	5.46%

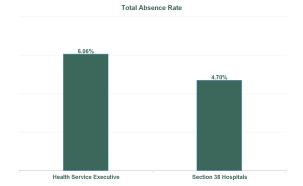
0.00%	0.72%	0.00%	0.00%	0.40%	0.00%
0.16%	0.53%	0.25%	0.10%	0.81%	0.66%
0.10%	0.39%	0.30%	0.18%	0.35%	0.73%
0.00%	0.05%	0.94%	0.00%	0.00%	0.00%
0.03%	0.32%	0.10%	0.39%	0.36%	1.28%
0.00%	0.15%		0.00%	0.00%	
0.00%	0.89%	0.73%	0.23%	0.00%	4.03%
0.22%	0.00%	0.25%	0.04%	0.00%	0.00%
0.00%	0.18%	0.15%	0.20%	0.00%	0.00%
0.00%	0.33%	0.69%	0.35%	0.36%	2.39%
0.00%	0.12%	0.18%	0.19%	0.25%	0.78%
0.11%	0.44%	0.16%	0.17%	0.06%	0.41%
0.06%	0.28%	0.19%	0.23%	0.23%	1.01%
0.94%	0.09%	0.00%	0.47%	0.53%	0.24%
1.12%	0.89%	0.00%	0.54%	0.13%	1.30%
0.00%	1.42%	0.24%	0.00%	0.00%	0.60%
0.00%	1.55%	0.00%	0.40%	8.51%	0.00%
0.02%	0.38%	0.18%	0.25%	0.70%	0.24%
0.00%	0.35%	0.00%	0.49%	0.63%	0.34%
0.09%	0.55%	0.16%	0.29%	1.13%	0.30%
0.00%	0.00%	0.00%	0.00%		
0.00%	0.00%	0.00%	0.00%		
0.07%	0.35%	0.25%	0.30%	0.43%	0.56%

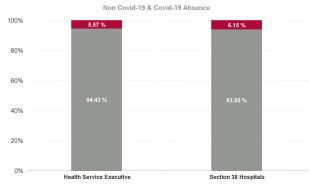
Health Service Covid 19 Absence Rate - by Hospital & Staff Category: Feb 2024	Non Covid-19 absence	Covid-19 Absensc e	Total absence rate	Medical & Dental	Nursing & Midwifer y	Health & Social Care Professi onals	Manage ment & Adminis trative	General Support	Patient & Client Care
Acute	5.14%	0.32%	5.46%	0.07%	0.35%	0.25%	0.30%	0.43%	0.569
Section 38 Hospitals	4.78%	0.65%	5.44%	0.38%	0.46%	1.05%	0.75%	1.08%	0.80
Children's Health Ireland	4.78%	0.65%	5.44%	0.38%	0.46%	1.05%	0.75%	1.08%	0.80
Health Service Executive	6.74%	0.41%	7.15%	0.11%	0.62%	0.05%	0.17%	0.68%	0.58
Section 38 Hospitals	4.90%	0.35%	5.25%	0.03%	0.44%	0.27%	0.45%	0.47%	0.27
Dublin Midlands Hospital Group	5.43%	0.37%	5.79%	0.05%	0.49%	0.20%	0.38%	0.52%	0.40
Health Service Executive	6.32%	0.31%	6.62%	0.01%	0.37%	0.18%	0.31%	0.65%	0.28
Section 38 Hospitals	3.97%	0.16%	4.13%	0.02%	0.18%	0.06%	0.23%	0.15%	0.35
Ireland East Hospital Group	4.66%	0.20%	4.87%	0.02%	0.24%	0.09%	0.25%	0.31%	0.32
Health Service Executive	5.87%	0.34%	6.22%	0.00%	0.41%	0.10%	0.31%	0.30%	0.87
Section 38 Hospitals	3.99%	0.16%	4.15%	0.00%	0.12%	0.24%	0.25%	0.26%	0.20
RCSI Hospitals Group	4.92%	0.25%	5.17%	0.00%	0.27%	0.18%	0.28%	0.28%	0.59
Health Service Executive	4.98%	0.34%	5.31%	0.10%	0.39%	0.30%	0.18%	0.35%	0.73
Saolta University Hospital Care Group	4.98%	0.34%	5.31%	0.10%	0.39%	0.30%	0.18%	0.35%	0.73
Health Service Executive	5.65%	0.32%	5.96%	0.04%	0.33%	0.19%	0.27%	0.26%	1.31
Section 38 Hospitals	4.79%	0.09%	4.88%	0.15%	0.07%	0.21%	0.12%	0.00%	0.00
South/South West Hospital Group	5.49%	0.27%	5.76%	0.06%	0.28%	0.19%	0.23%	0.23%	1.01
Health Service Executive	6.31%	0.37%	6.67%	0.10%	0.46%	0.17%	0.27%	0.61%	0.34
Section 38 Hospitals	5.13%	1.75%	6.88%	0.00%	1.55%	0.00%	0.40%	8.51%	0.00
University of Limerick Hospital Group	6.22%	0.47%	6.69%	0.09%	0.55%	0.16%	0.29%	1.13%	0.30
Health Service Executive	3.23%	0.00%	3.23%	0.00%	0.00%	0.00%	0.00%		
Other Acute Services	3.23%	0.00%	3.23%	0.00%	0.00%	0.00%	0.00%		
Acute Services	5.14%	0.32%	5.46%	0.07%	0.35%	0.25%	0.30%	0.43%	0.56

Covid 19 Absence Rate



Health Service Absence Rate - by Admin : Feb 2024	Certified absence	Self- certified absence	Non Covid-19 absence	Covid-19 Absensce	Total absence rate	Medical & Dental	Nursing & Midwifery	Health & Social Care Profession als	Manageme nt & Administra tive	General Support	Patient & Client Care
Total	4.43%	0.72%	5.14%	0.32%	5.46%	1.40%	6.17%	4.40%	5.44%	7.54%	8.14%
Health Service Executive	4.97%	0.75%	5.72%	0.34%	6.06%	1.48%	7.00%	4.81%	5.70%	8.04%	9.04%
Section 38 Hospitals	3.74%	0.67%	4.41%	0.29%	4.70%	1.29%	5.13%	3.94%	5.17%	6.82%	6.65%





Health Service Absence Rate - by Staff Category: Feb 2024	Certified absence	Self- certified absence	Non Covid-19 absence	Covid-19 Absence	Total absence rate	% Non Covid-19 absence	% Covid-19 absence
СНІ	4.20%	0.59%	4.78%	0.65%	5.44%	88.00%	12.00%
Medical & Dental	0.87%	0.23%	1.09%	0.38%	1.47%	74.33%	25.67%
Nursing & Midwifery	4.57%	0.92%	5.49%	0.46%	5.95%	92.25%	7.75%
Health & Social Care Professionals	2.90%	0.39%	3.29%	1.05%	4.34%	75.72%	24.28%
Management & Administrative	6.11%	0.26%	6.38%	0.75%	7.13%	89.50%	10.50%
General Support	6.38%	0.71%	7.08%	1.08%	8.16%	86.76%	13.24%
Patient & Client Care	5.52%	1.11%	6.63%	0.80%	7.43%	89.24%	10.76%

Health Service Absence Rate - by Staff Category: Feb 2024	Certified absence	Self- certified absence	Non Covid-19 absence	Covid-19 Absence	Total absence rate	% Non Covid-19 absence	% Covid-19 absence
DMHG	4.57%	0.86%	5.43%	0.37%	5.79%	93.68%	6.32%
Medical & Dental	1.34%	0.41%	1.74%	0.05%	1.80%	97.20%	2.80%
Nursing & Midwifery	4.83%	1.19%	6.02%	0.49%	6.50%	92.52%	7.48%
Health & Social Care Professionals	4.19%	0.57%	4.76%	0.20%	4.96%	95.99%	4.01%
Management & Administrative	5.30%	0.55%	5.85%	0.38%	6.23%	93.86%	6.14%
General Support	6.15%	0.67%	6.82%	0.52%	7.33%	92.96%	7.04%
Patient & Client Care	5.90%	1.12%	7.02%	0.40%	7.42%	94.57%	5.43%

Health Service Absence Rate - by Staff Category: Feb 2024	Certified absence	Self- certified absence	Non Covid-19 absence	Covid-19 Absence	Total absence rate	% Non Covid-19 absence	% Covid-19 absence
IEHG	4.08%	0.58%	4.66%	0.20%	4.87%	95.81%	4.19%
Medical & Dental	1.32%	0.23%	1.55%	0.02%	1.57%	98.84%	1.16%
Nursing & Midwifery	4.10%	0.77%	4.87%	0.24%	5.11%	95.38%	4.62%
Health & Social Care Professionals	3.30%	0.50%	3.79%	0.09%	3.89%	97.64%	2.36%
Management & Administrative	4.32%	0.50%	4.82%	0.25%	5.07%	95.06%	4.94%
General Support	6.41%	0.45%	6.86%	0.31%	7.18%	95.61%	4.39%
Patient & Client Care	6.49%	0.75%	7.24%	0.32%	7.56%	95.79%	4.21%

Health Service Absence Rate - by Staff Category: Feb 2024	Certified absence	Self- certified absence	Non Covid-19 absence	Covid-19 Absence	Total absence rate	% Non Covid-19 absence	% Covid-19 absence
RCSI	4.26%	0.66%	4.92%	0.25%	5.17%	95.17%	4.83%
Medical & Dental	0.78%	0.34%	1.12%	0.00%	1.12%	100.00%	0.00%
Nursing & Midwifery	5.29%	0.79%	6.08%	0.27%	6.35%	95.76%	4.24%
Health & Social Care Professionals	2.93%	0.47%	3.40%	0.18%	3.57%	95.10%	4.90%
Management & Administrative	4.13%	0.55%	4.69%	0.28%	4.97%	94.34%	5.66%
General Support	5.39%	0.80%	6.19%	0.28%	6.47%	95.70%	4.30%
Patient & Client Care	6.17%	0.84%	7.01%	0.59%	7.60%	92.27%	7.73%

Health Service Absence Rate - by Staff Category: Feb 2024	Certified absence	Self- certified absence	Non Covid-19 absence	Covid-19 Absence	Total absence rate	% Non Covid-19 absence	% Covid-19 absence
Saolta	4.12%	0.86%	4.98%	0.34%	5.31%	93.68%	6.32%
Medical & Dental	0.80%	0.26%	1.06%	0.10%	1.16%	91.46%	8.54%
Nursing & Midwifery	4.56%	1.25%	5.81%	0.39%	6.20%	93.69%	6.31%
Health & Social Care Professionals	3.03%	0.58%	3.61%	0.30%	3.91%	92.31%	7.69%
Management & Administrative	3.68%	0.51%	4.19%	0.18%	4.37%	95.84%	4.16%
General Support	6.53%	0.84%	7.37%	0.35%	7.72%	95.52%	4.48%
Patient & Client Care	7.19%	1.01%	8.20%	0.73%	8.93%	91.84%	8.16%

Health Service Absence Rate - by Staff Category: Feb 2024	Certified absence	Self- certified absence	Non Covid-19 absence	Covid-19 Absence	Total absence rate	% Non Covid-19 absence	% Covid-19 absence
SSWHG	4.80%	0.69%	5.49%	0.27%	5.76%	95.25%	4.75%
Medical & Dental	1.01%	0.20%	1.21%	0.06%	1.27%	95.52%	4.48%
Nursing & Midwifery	5.34%	0.94%	6.28%	0.28%	6.56%	95.72%	4.28%
Health & Social Care Professionals	4.93%	0.54%	5.46%	0.19%	5.66%	96.58%	3.42%
Management & Administrative	4.93%	0.51%	5.45%	0.23%	5.68%	95.95%	4.05%
General Support	6.30%	0.62%	6.92%	0.23%	7.14%	96.85%	3.15%
Patient & Client Care	7.28%	1.06%	8.34%	1.01%	9.35%	89.21%	10.79%

Health Service Absence Rate - by Staff Category: Feb 2024	Certified absence	Self- certified absence	Non Covid-19 absence	Covid-19 Absence	Total absence rate	% Non Covid-19 absence	% Covid-19 absence
ULHG	5.46%	0.76%	6.22%	0.47%	6.69%	92.91%	7.09%
Medical & Dental	1.04%	0.36%	1.40%	0.09%	1.49%	93.82%	6.18%
Nursing & Midwifery	5.78%	1.00%	6.79%	0.55%	7.33%	92.56%	7.44%
Health & Social Care Professionals	3.24%	0.66%	3.90%	0.16%	4.06%	96.04%	3.96%
Management & Administrative	4.98%	0.49%	5.47%	0.29%	5.76%	95.04%	4.96%
General Support	8.72%	0.69%	9.40%	1.13%	10.53%	89.30%	10.70%
Patient & Client Care	8.12%	0.92%	9.04%	0.30%	9.34%	96.74%	3.26%

Health Service Absence Rate - by Staff Category: Feb 2024	Certified absence	Self- certified absence	Non Covid-19 absence	Covid-19 Absence	Total absence rate	% Non Covid-19 absence	% Covid-19 absence
Other Acute	2.93%	0.30%	3.23%	0.00%	3.23%	100.00%	0.00%
Medical & Dental	0.00%	0.00%	0.00%	0.00%	0.00%		
Nursing & Midwifery	1.82%	0.00%	1.82%	0.00%	1.82%	100.00%	0.00%
Health & Social Care Professionals	1.09%	0.76%	1.85%	0.00%	1.85%	100.00%	0.00%
Management & Administrative	3.69%	0.27%	3.96%	0.00%	3.96%	100.00%	0.00%
General Support							
Patient & Client Care							

Health Service Absence Rate - by Staff Category: Feb 2024	Certified absence	Self- certified absence	Non Covid-19 absence	Covid-19 Absence	Total absence rate	% Non Covid-19 absence	% Covid-19 absence
Beaumont Hospital	3.26%	0.60%	3.86%	0.19%	4.05%	95.26%	4.74%
Medical & Dental	1.17%	0.48%	1.66%	0.00%	1.66%	100.00%	0.00%
Nursing & Midwifery	3.37%	0.59%	3.96%	0.16%	4.12%	96.12%	3.88%
Health & Social Care Professionals	2.24%	0.53%	2.77%	0.23%	3.00%	92.19%	7.81%
Management & Administrative	3.29%	0.54%	3.83%	0.30%	4.14%	92.72%	7.28%
General Support	5.43%	0.74%	6.17%	0.34%	6.51%	94.75%	5.25%
Patient & Client Care	4.94%	0.84%	5.79%	0.23%	6.02%	96.16%	3.84%

Health Service Absence Rate - by Staff Category: Feb 2024	Certified absence	Self- certified absence	Non Covid-19 absence	Covid-19 Absence	Total absence rate	% Non Covid-19 absence	% Covid-19 absence
Cappagh National Orthopaedic Ho	3.70%	0.41%	4.11%	0.52%	4.63%	88.80%	11.20%
Medical & Dental	0.82%	0.16%	0.98%	0.00%	0.98%	100.00%	0.00%
Nursing & Midwifery	5.55%	0.51%	6.06%	0.83%	6.89%	87.99%	12.01%
Health & Social Care Professionals	2.31%	0.38%	2.69%	0.00%	2.69%	100.00%	0.00%
Management & Administrative	3.52%	0.15%	3.67%	1.14%	4.81%	76.25%	23.75%
General Support	3.08%	0.24%	3.32%	0.00%	3.32%	100.00%	0.00%
Patient & Client Care	3.33%	0.79%	4.12%	0.07%	4.19%	98.27%	1.73%

Health Service Absence Rate - by Staff Category: Feb 2024	Certified absence	Self- certified absence	Non Covid-19 absence	Covid-19 Absence	Total absence rate	% Non Covid-19 absence	% Covid-19 absence
CHI at Connolly	5.30%	0.62%	5.92%	0.18%	6.11%	96.98%	3.02%
Medical & Dental	0.29%	0.30%	0.59%	0.00%	0.59%	100.00%	0.00%
Nursing & Midwifery	8.25%	0.99%	9.24%	0.00%	9.24%	100.00%	0.00%
Health & Social Care Professionals	4.26%	0.46%	4.72%	0.46%	5.19%	91.03%	8.97%
Management & Administrative	2.34%	0.52%	2.87%	0.35%	3.22%	89.15%	10.85%
General Support	0.00%	1.78%	1.78%	0.00%	1.78%	100.00%	0.00%
Patient & Client Care	16.69%	0.00%	16.69%	0.00%	16.69%	100.00%	0.00%

Health Service Absence Rate - by Staff Category: Feb 2024	Certified absence	Self- certified absence	Non Covid-19 absence	Covid-19 Absence	Total absence rate	% Non Covid-19 absence	% Covid-19 absence
CHI at Crumlin	4.44%	0.65%	5.09%	0.73%	5.82%	87.41%	12.59%
Medical & Dental	1.08%	0.18%	1.26%	0.71%	1.97%	64.07%	35.93%
Nursing & Midwifery	4.93%	0.99%	5.92%	0.31%	6.23%	95.09%	4.91%
Health & Social Care Professionals	2.70%	0.37%	3.07%	1.14%	4.21%	72.97%	27.03%
Management & Administrative	7.13%	0.28%	7.41%	1.09%	8.50%	87.12%	12.88%
General Support	5.72%	0.88%	6.60%	1.44%	8.04%	82.13%	17.87%
Patient & Client Care	5.56%	1.17%	6.72%	0.45%	7.18%	93.68%	6.32%

Health Service Absence Rate - by Staff Category: Feb 2024	Certified absence	Self- certified absence	Non Covid-19 absence	Covid-19 Absence	Total absence rate	% Non Covid-19 absence	% Covid-19 absence
CHI at Tallaght	3.21%	0.66%	3.87%	0.13%	3.99%	96.85%	3.15%
Medical & Dental	0.69%	0.87%	1.56%	0.00%	1.56%	100.00%	0.00%
Nursing & Midwifery	1.68%	0.73%	2.41%	0.18%	2.59%	92.90%	7.10%
Health & Social Care Professionals	2.85%	0.46%	3.31%	0.46%	3.78%	87.72%	12.28%
Management & Administrative	8.94%	0.42%	9.37%	0.00%	9.37%	100.00%	0.00%
General Support	0.00%	0.00%	0.00%	0.00%	0.00%		
Patient & Client Care	13.48%	0.15%	13.64%	0.00%	13.64%	100.00%	0.00%

Health Service Absence Rate - by Staff Category: Feb 2024	Certified absence	Self- certified absence	Non Covid-19 absence	Covid-19 Absence	Total absence rate	% Non Covid-19 absence	% Covid-19 absence
CHI at Temple Street	4.15%	0.56%	4.71%	0.79%	5.50%	85.63%	14.37%
Medical & Dental	0.69%	0.12%	0.81%	0.07%	0.88%	92.23%	7.77%
Nursing & Midwifery	4.50%	0.85%	5.35%	0.86%	6.22%	86.12%	13.88%
Health & Social Care Professionals	3.34%	0.44%	3.77%	1.15%	4.92%	76.67%	23.33%
Management & Administrative	6.97%	0.38%	7.35%	0.99%	8.34%	88.13%	11.87%
General Support	8.61%	0.25%	8.86%	0.24%	9.10%	97.32%	2.68%
Patient & Client Care	2.19%	1.35%	3.54%	1.82%	5.36%	66.05%	33.95%

Health Service Absence Rate - by Staff Category: Feb 2024	Certified absence	Self- certified absence	Non Covid-19 absence	Covid-19 Absence	Total absence rate	% Non Covid-19 absence	% Covid-19 absence
CHI Corporate	3.12%	0.00%	3.12%	0.00%	3.12%	100.00%	0.00%
Medical & Dental	0.00%	0.00%	0.00%	0.00%	0.00%		
Nursing & Midwifery	0.00%	0.00%	0.00%	0.00%	0.00%		
Health & Social Care Professionals	0.00%	0.00%	0.00%	0.00%	0.00%		
Management & Administrative	3.78%	0.00%	3.78%	0.00%	3.78%	100.00%	0.00%
General Support							
Patient & Client Care							

Health Service Absence Rate - by Staff Category: Feb 2024	Certified absence	Self- certified absence	Non Covid-19 absence	Covid-19 Absence	Total absence rate	% Non Covid-19 absence	% Covid-19 absence
CHI Programme	2.49%	0.09%	2.58%	0.00%	2.58%	100.00%	0.00%
Medical & Dental	0.00%	0.00%	0.00%	0.00%	0.00%		
Nursing & Midwifery	1.84%	0.92%	2.76%	0.00%	2.76%	100.00%	0.00%
Health & Social Care Professionals	0.00%	0.00%	0.00%	0.00%	0.00%		
Management & Administrative	2.81%	0.03%	2.84%	0.00%	2.84%	100.00%	0.00%
General Support	0.00%	0.00%	0.00%	0.00%	0.00%		
Patient & Client Care							

Health Service Absence Rate - by Staff Category: Feb 2024	Certified absence	Self- certified absence	Non Covid-19 absence	Covid-19 Absence	Total absence rate	% Non Covid-19 absence	% Covid-19 absence
Coombe Women & Infants Univer	2.87%	1.37%	4.24%	0.33%	4.57%	92.76%	7.24%
Medical & Dental	0.63%	0.46%	1.09%	0.00%	1.09%	100.00%	0.00%
Nursing & Midwifery	3.13%	2.08%	5.22%	0.32%	5.54%	94.22%	5.78%
Health & Social Care Professionals	1.60%	0.72%	2.33%	0.16%	2.49%	93.55%	6.45%
Management & Administrative	2.29%	0.89%	3.18%	0.20%	3.38%	94.08%	5.92%
General Support	5.51%	1.27%	6.79%	1.04%	7.83%	86.73%	13.27%
Patient & Client Care	2.80%	0.89%	3.70%	0.00%	3.70%	100.00%	0.00%

Health Service Absence Rate - by Staff Category: Feb 2024	Certified absence	Self- certified absence	Non Covid-19 absence	Covid-19 Absence	Total absence rate	% Non Covid-19 absence	% Covid-19 absence
Mater Misericordiae University Ho	3.04%	0.50%	3.54%	0.13%	3.67%	96.47%	3.53%
Medical & Dental	0.87%	0.09%	0.96%	0.00%	0.96%	100.00%	0.00%
Nursing & Midwifery	2.97%	0.67%	3.65%	0.09%	3.74%	97.52%	2.48%
Health & Social Care Professionals	3.12%	0.46%	3.58%	0.05%	3.63%	98.71%	1.29%
Management & Administrative	3.37%	0.43%	3.81%	0.16%	3.97%	96.00%	4.00%
General Support	5.33%	0.57%	5.89%	0.20%	6.09%	96.74%	3.26%
Patient & Client Care	5.42%	0.64%	6.06%	0.79%	6.85%	88.48%	11.52%

Health Service Absence Rate - by Staff Category: Feb 2024	Certified absence	Self- certified absence	Non Covid-19 absence	Covid-19 Absence	Total absence rate	% Non Covid-19 absence	% Covid-19 absence
Mercy University Hospital	3.98%	1.00%	4.98%	0.07%	5.05%	98.63%	1.37%
Medical & Dental	0.40%	0.30%	0.70%	0.22%	0.92%	75.64%	24.36%
Nursing & Midwifery	3.69%	1.38%	5.08%	0.00%	5.08%	100.00%	0.00%
Health & Social Care Professionals	5.32%	0.42%	5.74%	0.25%	5.99%	95.87%	4.13%
Management & Administrative	2.75%	0.44%	3.19%	0.04%	3.23%	98.80%	1.20%
General Support	7.42%	0.77%	8.19%	0.00%	8.19%	100.00%	0.00%
Patient & Client Care	7.91%	2.11%	10.02%	0.00%	10.02%	100.00%	0.00%

Health Service Absence Rate - by Staff Category: Feb 2024	Certified absence	Self- certified absence	Non Covid-19 absence	Covid-19 Absence	Total absence rate	% Non Covid-19 absence	% Covid-19 absence
National Maternity Hospital	4.50%	0.41%	4.90%	0.22%	5.12%	95.73%	4.27%
Medical & Dental	3.13%	0.05%	3.18%	0.00%	3.18%	100.00%	0.00%
Nursing & Midwifery	3.70%	0.52%	4.22%	0.36%	4.58%	92.05%	7.95%
Health & Social Care Professionals	0.39%	0.11%	0.50%	0.00%	0.50%	100.00%	0.00%
Management & Administrative	5.06%	0.47%	5.53%	0.00%	5.53%	100.00%	0.00%
General Support	8.33%	0.47%	8.80%	0.33%	9.13%	96.38%	3.62%
Patient & Client Care	7.57%	0.56%	8.13%	0.23%	8.36%	97.31%	2.69%

Health Service Absence Rate - by Staff Category: Feb 2024	Certified absence	Self- certified absence	Non Covid-19 absence	Covid-19 Absence	Total absence rate	% Non Covid-19 absence	% Covid-19 absence
National Rehabilitation Hospital	4.31%	0.77%	5.07%	0.13%	5.20%	97.58%	2.42%
Medical & Dental	1.62%	1.23%	2.85%	0.00%	2.85%	100.00%	0.00%
Nursing & Midwifery	4.63%	0.84%	5.47%	0.12%	5.59%	97.91%	2.09%
Health & Social Care Professionals	3.76%	0.66%	4.42%	0.05%	4.47%	98.81%	1.19%
Management & Administrative	4.26%	0.68%	4.95%	0.30%	5.25%	94.32%	5.68%
General Support	5.62%	0.29%	5.90%	0.00%	5.90%	100.00%	0.00%
Patient & Client Care	4.43%	1.06%	5.50%	0.21%	5.71%	96.29%	3.71%

Health Service Absence Rate - by Staff Category: Feb 2024	Certified absence	Self- certified absence	Non Covid-19 absence	Covid-19 Absence	Total absence rate	% Non Covid-19 absence	% Covid-19 absence
Rotunda Hospital	3.72%	0.81%	4.53%	0.03%	4.56%	99.30%	0.70%
Medical & Dental	0.60%	0.00%	0.60%	0.00%	0.60%	100.00%	0.00%
Nursing & Midwifery	4.31%	1.02%	5.32%	0.00%	5.32%	100.00%	0.00%
Health & Social Care Professionals	1.63%	0.40%	2.03%	0.30%	2.33%	87.17%	12.83%
Management & Administrative	3.16%	0.43%	3.59%	0.06%	3.65%	98.28%	1.72%
General Support	6.17%	1.72%	7.89%	0.00%	7.89%	100.00%	0.00%
Patient & Client Care	5.87%	0.59%	6.46%	0.00%	6.46%	100.00%	0.00%

Health Service Absence Rate - by Staff Category: Feb 2024	Certified absence	Self- certified absence	Non Covid-19 absence	Covid-19 Absence	Total absence rate	% Non Covid-19 absence	% Covid-19 absence
Royal Victoria Eye and Ear Hospi	3.33%	0.68%	4.01%	0.05%	4.06%	98.86%	1.14%
Medical & Dental	0.60%	0.60%	1.20%	0.23%	1.43%	84.17%	15.83%
Nursing & Midwifery	3.56%	1.07%	4.63%	0.00%	4.63%	100.00%	0.00%
Health & Social Care Professionals	0.00%	0.78%	0.78%	0.00%	0.78%	100.00%	0.00%
Management & Administrative	4.89%	0.28%	5.17%	0.00%	5.17%	100.00%	0.00%
General Support	7.83%	0.08%	7.91%	0.00%	7.91%	100.00%	0.00%
Patient & Client Care	0.00%	0.90%	0.90%	0.00%	0.90%	100.00%	0.00%

Health Service Absence Rate - by Staff Category: Feb 2024	Certified absence	Self- certified absence	Non Covid-19 absence	Covid-19 Absence	Total absence rate	% Non Covid-19 absence	% Covid-19 absence
South Infirmary Victoria Universit	3.96%	0.54%	4.50%	0.13%	4.63%	97.13%	2.87%
Medical & Dental	0.00%	0.21%	0.21%	0.00%	0.21%	100.00%	0.00%
Nursing & Midwifery	5.27%	0.88%	6.15%	0.18%	6.33%	97.17%	2.83%
Health & Social Care Professionals	1.93%	0.42%	2.35%	0.15%	2.50%	94.00%	6.00%
Management & Administrative	3.25%	0.39%	3.64%	0.20%	3.84%	94.75%	5.25%
General Support	7.26%	0.32%	7.58%	0.00%	7.58%	100.00%	0.00%
Patient & Client Care	0.47%	0.00%	0.47%	0.00%	0.47%	100.00%	0.00%

Health Service Absence Rate - by Staff Category: Feb 2024	Certified absence	Self- certified absence	Non Covid-19 absence	Covid-19 Absence	Total absence rate	% Non Covid-19 absence	% Covid-19 absence
St. James's Hospital	4.29%	0.88%	5.17%	0.21%	5.38%	96.14%	3.86%
Medical & Dental	0.81%	0.14%	0.95%	0.02%	0.97%	97.70%	2.30%
Nursing & Midwifery	5.03%	1.27%	6.29%	0.28%	6.57%	95.75%	4.25%
Health & Social Care Professionals	3.78%	0.56%	4.34%	0.16%	4.50%	96.49%	3.51%
Management & Administrative	4.86%	0.54%	5.40%	0.20%	5.60%	96.39%	3.61%
General Support	6.78%	0.64%	7.42%	0.16%	7.58%	97.87%	2.13%
Patient & Client Care	4.76%	1.52%	6.27%	0.31%	6.58%	95.27%	4.73%

Health Service Absence Rate - by Staff Category: Feb 2024	Certified absence	Self- certified absence	Non Covid-19 absence	Covid-19 Absence	Total absence rate	% Non Covid-19 absence	% Covid-19 absence
St. John's Hospital Limerick	4.90%	0.23%	5.13%	1.75%	6.88%	74.60%	25.40%
Medical & Dental	0.72%	0.00%	0.72%	0.00%	0.72%	100.00%	0.00%
Nursing & Midwifery	3.33%	0.23%	3.56%	1.55%	5.11%	69.64%	30.36%
Health & Social Care Professionals	4.12%	0.36%	4.48%	0.00%	4.48%	100.00%	0.00%
Management & Administrative	3.92%	0.08%	4.00%	0.40%	4.40%	90.98%	9.02%
General Support	6.40%	0.40%	6.80%	8.51%	15.30%	44.41%	55.59%
Patient & Client Care	13.19%	0.37%	13.56%	0.00%	13.56%	100.00%	0.00%

Health Service Absence Rate - by Staff Category: Feb 2024	Certified absence	Self- certified absence	Non Covid-19 absence	Covid-19 Absence	Total absence rate	% Non Covid-19 absence	% Covid-19 absence
St. Michael's Hospital	5.11%	0.47%	5.59%	0.29%	5.88%	95.02%	4.98%
Medical & Dental	2.77%	0.13%	2.90%	0.00%	2.90%	100.00%	0.00%
Nursing & Midwifery	8.77%	0.74%	9.51%	0.58%	10.10%	94.24%	5.76%
Health & Social Care Professionals	2.52%	0.31%	2.83%	0.20%	3.04%	93.30%	6.70%
Management & Administrative	2.89%	0.60%	3.49%	0.00%	3.49%	100.00%	0.00%
General Support	2.77%	0.00%	2.77%	0.22%	2.99%	92.61%	7.39%
Patient & Client Care	0.50%	0.00%	0.50%	0.00%	0.50%	100.00%	0.00%

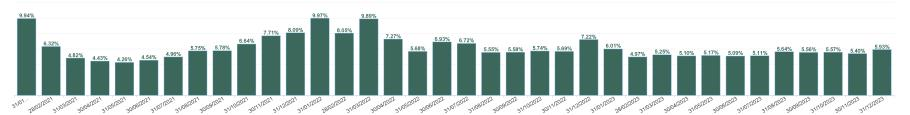
Health Service Absence Rate - by Staff Category: Feb 2024	Certified absence	Self- certified absence	Non Covid-19 absence	Covid-19 Absence	Total absence rate	% Non Covid-19 absence	% Covid-19 absence
St. Vincent's University Hospital	3.19%	0.62%	3.81%	0.13%	3.94%	96.71%	3.29%
Medical & Dental	1.03%	0.12%	1.15%	0.03%	1.18%	97.69%	2.31%
Nursing & Midwifery	3.13%	0.78%	3.91%	0.14%	4.05%	96.65%	3.35%
Health & Social Care Professionals	2.84%	0.54%	3.39%	0.11%	3.49%	96.94%	3.06%
Management & Administrative	4.21%	0.64%	4.85%	0.26%	5.10%	94.94%	5.06%
General Support	3.97%	0.49%	4.46%	0.10%	4.57%	97.78%	2.22%
Patient & Client Care	6.08%	1.24%	7.33%	0.16%	7.49%	97.81%	2.19%

Health Service Absence Rate - by Staff Category: Feb 2024	Certified absence	Self- certified absence	Non Covid-19 absence	Covid-19 Absence	Total absence rate	% Non Covid-19 absence	% Covid-19 absence
Tallaght University Hospital	4.07%	0.66%	4.73%	0.56%	5.29%	89.45%	10.55%
Medical & Dental	1.18%	0.56%	1.74%	0.05%	1.79%	97.21%	2.79%
Nursing & Midwifery	3.76%	0.84%	4.60%	0.68%	5.28%	87.05%	12.95%
Health & Social Care Professionals	4.64%	0.49%	5.13%	0.48%	5.62%	91.40%	8.60%
Management & Administrative	5.93%	0.59%	6.52%	0.87%	7.38%	88.27%	11.73%
General Support	4.82%	0.39%	5.21%	0.58%	5.79%	90.04%	9.96%
Patient & Client Care	5.27%	0.56%	5.84%	0.26%	6.09%	95.77%	4.23%

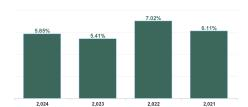
Year / Month	Certified absence	Self- certified absence	Non Covid-19 absence	Covid-19 Absensce	Total absence rate	Medical & Dental	Nursing & Midwifery	Health & Social Care Professionals	Management & Administrative	General Support	Patient & Client Care
Feb 2024	4.43%	0.72%	5.14%	0.32%	5.46%	1.40%	6.17%	4.40%	5.44%	7.54%	8.14%
Jan 2024	4.75%	0.83%	5.57%	0.63%	6.21%	1.24%	7.03%	5.42%	6.17%	8.64%	9.23%
2024	4.59%	0.77%	5.37%	0.48%	5.85%	1.32%	6.62%	4.93%	5.82%	8.11%	8.71%
Dec 2023	4.40%	0.87%	5.26%	0.66%	5.93%	1.24%	6.81%	5.28%	5.75%	7.60%	8.69%
Nov 2023	4.23%	0.71%	4.94%	0.47%	5.40%	1.27%	6.23%	4.46%	5.14%	7.48%	8.09%
Oct 2023	4.22%	0.79%	5.00%	0.57%	5.57%	1.28%	6.44%	4.30%	5.50%	7.94%	8.16%
Sep 2023	4.16%	0.69%	4.84%	0.72%	5.56%	1.29%	6.54%	4.38%	5.20%	7.59%	8.37%
Aug 2023	4.22%	0.68%	4.90%	0.74%	5.64%	1.23%	6.71%	4.41%	5.07%	7.61%	8.76%
Jul 2023	4.14%	0.62%	4.76%	0.36%	5.11%	1.02%	6.03%	4.04%	4.63%	7.17%	7.67%
Jun 2023	4.16%	0.58%	4.75%	0.34%	5.09%	1.23%	6.00%	3.92%	4.58%	6.86%	7.59%
May 2023	4.06%	0.63%	4.69%	0.47%	5.17%	1.19%	6.19%	4.14%	4.66%	6.69%	7.66%
Apr 2023	3.96%	0.65%	4.61%	0.49%	5.10%	1.16%	6.23%	3.58%	4.56%	6.58%	7.54%
Mar 2023	3.98%	0.74%	4.72%	0.53%	5.25%	1.36%	6.07%	4.19%	4.97%	7.18%	7.81%
Feb 2023	3.87%	0.67%	4.55%	0.43%	4.97%	1.17%	5.89%	4.08%	4.60%	6.77%	6.74%
Jan 2023	4.52%	0.75%	5.27%	0.74%	6.01%	1.26%	7.19%	4.78%	5.58%	7.99%	8.28%
2023	4.16%	0.70%	4.86%	0.55%	5.41%	1.23%	6.37%	4.30%	5.03%	7.30%	7.96%
Dec 2022	4.94%	1.01%	5.96%	1.26%	7.22%	1.79%	8.56%	6.00%	6.95%	9.13%	9.72%
Nov 2022	4.13%	0.83%	4.96%	0.73%	5.69%	1.51%	6.58%	4.37%	5.39%	7.92%	8.23%
Oct 2022	4.21%	0.73%	4.94%	0.80%	5.74%	1.57%	6.48%	4.61%	5.49%	7.99%	8.21%
Sep 2022	4.21%	0.69%	4.90%	0.68%	5.58%	1.31%	6.57%	4.18%	4.94%	7.94%	8.38%
Aug 2022	4.17%	0.61%	4.78%	0.77%	5.55%	1.47%	6.50%	4.15%	4.84%	7.92%	8.27%
Jul 2022	4.21%	0.67%	4.88%	1.84%	6.72%	1.68%	7.86%	5.16%	5.95%	9.18%	9.86%
Jun 2022	4.18%	0.70%	4.89%	2.04%	6.93%	1.84%	8.34%	5.60%	6.34%	9.30%	8.87%
May 2022	3.94%	0.72%	4.66%	1.02%	5.68%	1.50%	6.68%	4.61%	5.21%	7.41%	8.22%
Apr 2022	4.13%	0.63%	4.77%	2.50%	7.27%	2.06%	8.77%	5.81%	6.50%	9.34%	9.97%
Mar 2022	4.07%	0.64%	4.71%	5.18%	9.89%	3.23%	12.03%	9.33%	9.14%	11.38%	11.81%
Feb 2022	3.84%	0.58%	4.42%	3.63%	8.05%	2.53%	9.72%	7.30%	7.20%	9.86%	10.11%
Jan 2022	3.74%	0.48%	4.21%	5.75%	9.97%	2.87%	11.53%	8.81%	9.84%	13.05%	12.56%
2022	4.15%	0.69%	4.84%	2.18%	7.02%	1.94%	8.30%	5.85%	6.48%	9.19%	9.50%
Dec 2021	4.15%	0.60%	4.76%	3.33%	8.09%	2.37%	9.41%	7.56%	7.83%	10.12%	10.54%
Nov 2021	4.41%	0.82%	5.24%	2.48%	7.71%	2.12%	8.52%	7.33%	8.27%	10.30%	9.97%
Oct 2021	4.26%	0.71%	4.97%	1.67%	6.64%	1.91%	7.47%	5.66%	6.42%	8.87%	9.61%
Sep 2021	4.04%	0.60%	4.64%	1.13%	5.78%	1.59%	6.77%	4.31%	5.40%	7.94%	8.70%
Aug 2021	3.92%	0.58%	4.50%	1.25%	5.75%	1.60%	6.71%	4.34%	5.41%	7.45%	8.89%
Jul 2021	3.66%	0.52%	4.19%	0.78%	4.96%	1.06%	5.86%	3.86%	4.75%	6.75%	6.99%
Jun 2021	3.49%	0.50%	4.00%	0.55%	4.54%	1.02%	5.44%	3.23%	3.97%	6.12%	7.24%
May 2021	3.19%	0.44%	3.63%	0.63%	4.26%	0.99%	5.07%	2.93%	4.03%	5.83%	6.25%
Apr 2021	3.21%	0.40%	3.61%	0.82%	4.43%	1.19%	5.38%	2.95%	3.75%	6.06%	6.80%
Mar 2021	3.28%	0.40%	3.68%	1.14%	4.82%	1.14%	5.86%	3.34%	4.12%	6.47%	7.60%
Feb 2021	3.53%	0.54%	4.07%	2.25%	6.32%	1.65%	7.56%	4.03%	5.60%	8.61%	10.32%
Jan 2021	3.63%	0.45%	4.09%	5.85%	9.94%	4.55%	12.22%	6.37%	8.03%	12.28%	13.63%
2021	3.74%	0.55%	4.29%	1.82%	6.11%	1.76%	7.19%	4.68%	5.65%	8.07%	8.88%

	Certified	Self- certified	Non Covid-19	Covid-19	Total absence	СНІ	DMHG	IEHG	RCSI	Saolta	SSWHG	ULHG	Other Acute	Acute
Year / Month	absence	absence	absence	Absensce	rate	OIII	Dillito	iLiio	KCSI	Jaoita	331110	OLIIG	Other Acute	Services
Feb 2024	4.43%	0.72%	5.14%	0.32%	5.46%	5.44%	5.79%	4.87%	5.17%	5.31%	5.76%	6.69%	3.23%	5.46%
Jan 2024	4.75%	0.83%	5.57%	0.63%	6.21%	6.47%	6.39%	5.47%	6.11%	6.43%	6.30%	7.29%	2.05%	6.21%
2024	4.59%	0.77%	5.37%	0.48%	5.85%	5.98%	6.11%	5.18%	5.66%	5.88%	6.04%	7.00%	2.61%	5.85%
Dec 2023	4.40%	0.87%	5.26%	0.66%	5.93%	6.42%	6.31%	5.09%	5.74%	6.07%	5.76%	7.70%	2.58%	5.93%
Nov 2023	4.40%	0.87 %	4.94%	0.47%	5.40%	5.43%	5.69%	4.45%	5.37%	5.75%	5.46%	6.81%	1.29%	5.40%
Oct 2023	4.23%	0.71%	5.00%	0.47 %	5.57%	5.05%	5.80%	4.45%	5.58%	5.74%	5.68%	7.39%	2.12%	5.57%
Sep 2023	4.16%	0.79%	4.84%	0.72%	5.56%	4.93%	5.79%	4.73%	5.60%	5.70%	5.61%	7.57%	1.30%	5.56%
	4.10%	0.68%		0.72%					5.00%		5.59%		2.02%	5.64%
Aug 2023			4.90%		5.64%	4.88%	5.69%	5.10%		6.04%		7.88%		
Jul 2023	4.14%	0.62%	4.76%	0.36%	5.11%	5.01%	5.04%	4.91%	4.80%	5.16%	5.09%	6.69%	2.41%	5.11%
Jun 2023	4.16%	0.58%	4.75%	0.34%	5.09%	4.52%	5.31%	4.89%	4.64%	5.29%	4.95%	6.46%	3.13%	5.09%
May 2023	4.06%	0.63%	4.69%	0.47%	5.17%	4.50%	5.36%	4.65%	4.81%	5.66%	5.02%	6.91%	2.71%	5.17%
Apr 2023	3.96%	0.65%	4.61%	0.49%	5.10%	4.70%	5.22%	4.86%	5.00%	4.96%	4.76%	7.32%	1.21%	5.10%
Mar 2023	3.98%	0.74%	4.72%	0.53%	5.25%	4.91%	5.79%	4.66%	5.51%	5.82%	4.22%	7.07%	1.69%	5.25%
Feb 2023	3.87%	0.67%	4.55%	0.43%	4.97%	4.15%	5.41%	4.38%	5.24%	5.05%	4.67%	6.49%	0.95%	4.97%
Jan 2023	4.52%	0.75%	5.27%	0.74%	6.01%	5.29%	6.22%	5.39%	5.85%	6.19%	6.03%	7.73%	2.94%	6.01%
2023	4.16%	0.70%	4.86%	0.55%	5.41%	4.99%	5.64%	4.82%	5.29%	5.63%	5.24%	7.17%	2.04%	5.41%
Dec 2022	4.94%	1.01%	5.96%	1.26%	7.22%	6.86%	8.41%	6.13%	7.30%	6.99%	6.82%	9.37%	3.38%	7.22%
Nov 2022	4.13%	0.83%	4.96%	0.73%	5.69%	5.42%	5.99%	4.85%	5.85%	5.86%	5.58%	7.20%	4.50%	5.69%
Oct 2022	4.21%	0.73%	4.94%	0.80%	5.74%	6.13%	5.79%	4.80%	6.14%	5.61%	5.46%	7.61%	4.36%	5.74%
Sep 2022	4.21%	0.69%	4.90%	0.68%	5.58%	5.94%	5.62%	4.60%	5.82%	5.79%	5.32%	7.86%	1.74%	5.58%
Aug 2022	4.17%	0.61%	4.78%	0.77%	5.55%	5.98%	4.97%	4.73%	5.77%	6.10%	5.32%	8.13%	2.72%	5.55%
Jul 2022	4.21%	0.67%	4.88%	1.84%	6.72%	6.74%	6.22%	5.44%	7.50%	7.32%	6.55%	9.33%	2.78%	6.72%
Jun 2022	4.18%	0.70%	4.89%	2.04%	6.93%	6.86%	6.21%	6.12%	7.05%	7.05%	7.53%	8.72%	2.52%	6.93%
May 2022	3.94%	0.72%	4.66%	1.02%	5.68%	5.77%	5.28%	5.20%	6.02%	5.89%	5.43%	7.61%	1.45%	5.68%
Apr 2022	4.13%	0.63%	4.77%	2.50%	7.27%	6.89%	7.00%	7.36%	6.76%	6.79%	7.61%	9.34%	4.64%	7.27%
Mar 2022	4.07%	0.64%	4.71%	5.18%	9.89%	8.99%	9.21%	10.31%	9.31%	10.01%	10.08%	11.75%	3.96%	9.89%
Feb 2022	3.84%	0.58%	4.42%	3.63%	8.05%	8.09%	7.81%	8.00%	8.95%	7.58%	7.16%	10.13%		8.05%
Jan 2022	3.74%	0.48%	4.21%	5.75%	9.97%	9.68%	8.50%	9.52%	11.35%	10.28%	9.68%	12.25%		9.97%
2022	4.15%	0.69%	4.84%	2.18%	7.02%	6.94%	6.75%	6.45%	7.30%	7.09%	6.86%	9.11%	3.21%	7.02%
Dec 2021	4.15%	0.60%	4.76%	3.33%	8.09%	7.85%	7.79%	8.91%	8.47%	7.48%	7.04%	9.43%		8.09%
Nov 2021	4.41%	0.82%	5.24%	2.48%	7.71%	8.10%	7.55%	7.95%	7.90%	7.49%	6.71%	9.76%		7.71%
Oct 2021	4.26%	0.71%	4.97%	1.67%	6.64%	6.94%	6.44%	6.58%	7.02%	6.39%	6.03%	8.54%		6.64%
Sep 2021	4.04%	0.60%	4.64%	1.13%	5.78%	5.58%	5.60%	5.26%	6.26%	5.70%	5.53%	7.66%		5.78%
Aug 2021	3.92%	0.58%	4.50%	1.25%	5.75%	5.83%	5.51%	5.75%	6.16%	5.50%	5.22%	7.49%		5.75%
Jul 2021	3.66%	0.52%	4.19%	0.78%	4.96%	5.13%	4.84%	4.59%	5.03%	5.03%	4.80%	6.43%		4.96%
Jun 2021	3.49%	0.50%	4.00%	0.55%	4.54%	4.58%	4.65%	4.07%	4.76%	4.52%	4.28%	5.93%		4.54%
May 2021	3.19%	0.44%	3.63%	0.63%	4.26%	4.20%	4.33%	4.09%	4.56%	3.96%	4.18%	4.88%		4.26%
Apr 2021	3.21%	0.44%	3.61%	0.82%	4.43%	4.20%	4.68%	3.94%	4.45%	4.39%	4.10%	5.65%		4.43%
Mar 2021	3.28%	0.40%	3.68%	1.14%	4.43%	4.12%	4.05%	4.24%	5.20%	4.63%	4.33%	6.48%		4.82%
Feb 2021	3.53%	0.40%	4.07%	2.25%	6.32%	4.12%	6.43%	5.61%	7.05%	6.49%	5.69%	9.42%		6.32%
Jan 2021	3.53%	0.54%	4.07%	5.85%	9.94%	4.51% 7.57%	8.79%	8.98%	11.64%	10.52%	9.52%	9.42%		9.94%
2021	3.63%	0.45%	4.09%	1.82%	6.11%	5.74%	5.95%	5.85%	6.53%	6.01%	9.52% 5.70%	8.00%		6.11%





Total Absence Rate



% of Absence Non Covid-19 / Covid-19

